

# Credit Card Customer Report

Revenue

55M

Income

576M

Total Interest

8M

CSS

3.19

M

30M

F

25M

Week\_Start\_Date

All

Customer_Job	Sum of Revenue	Sum of Interest_Earned	Sum of Income
Blue-collar	6904279	952801	72262158
Businessman	17387832	2539390	186959919
Govt	8111701	1160016	88773989
Retirees	4535184	630359	48675030
Selfemployed	8261758	1119742	75313288
White-collar	10114656	1441074	103930055
Total	55315410	7843382	575914439

Q4

Q3

Q2

Q1

Silver

Blue

Gold

Plati...

Revenue by Income Group

High

7.9M

Mid

0.8M

Low

0.5M

Top 5 States

TX

12.8M

NY

12.7M

CA

12.6M

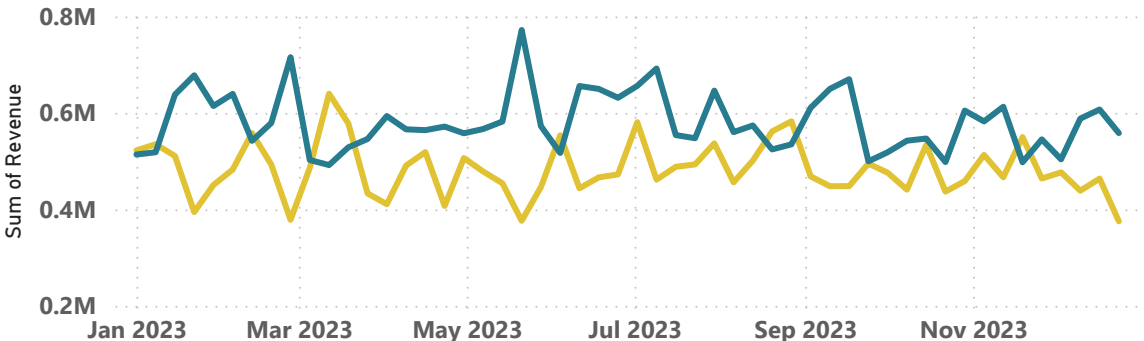
FL

9.7M

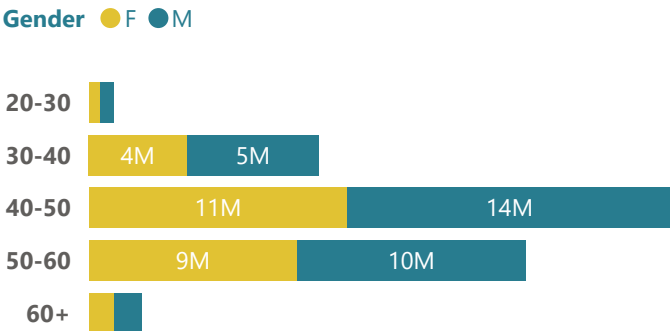
NJ

4.2M

Revenue by Week



Revenue by Age Group



Revenue by Marital Status

Married

4.4M

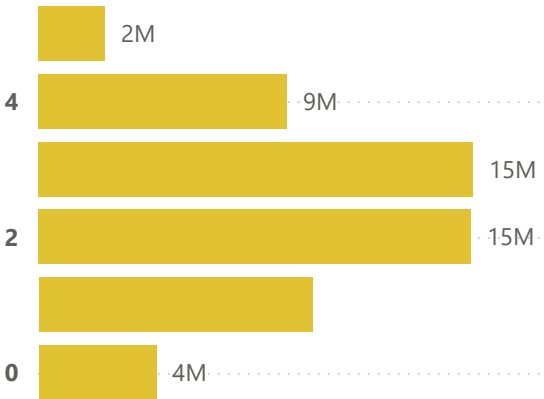
Single

4.2M

Unknown

0.6M

Revenue by Dependent count



Revenue by Education Level

Graduate

22M

High School

11M

Unknown

8M

Uneducated

8M

Post-Graduate

3M

Doctorate

2M