



Country

All

Top voted locality in New Delhi

Connaught Place

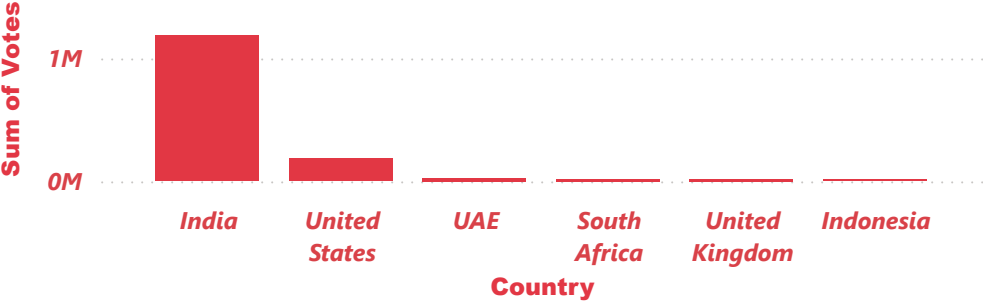
Average Restaurant Ratings in New Delhi

2.44

Number of Restaurants with Ratings Above 4.

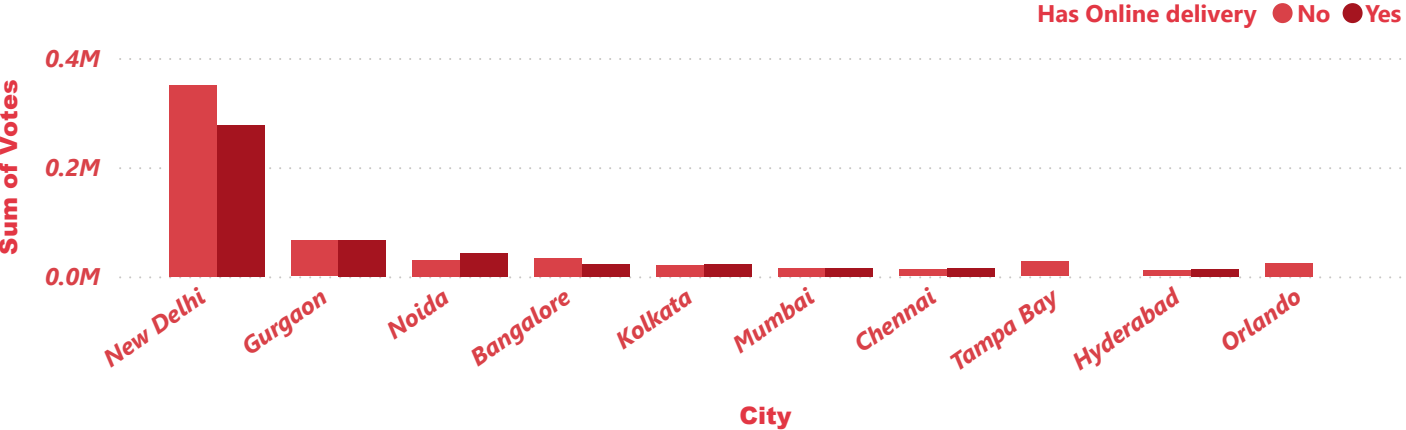
1114

Sum of Votes by Country

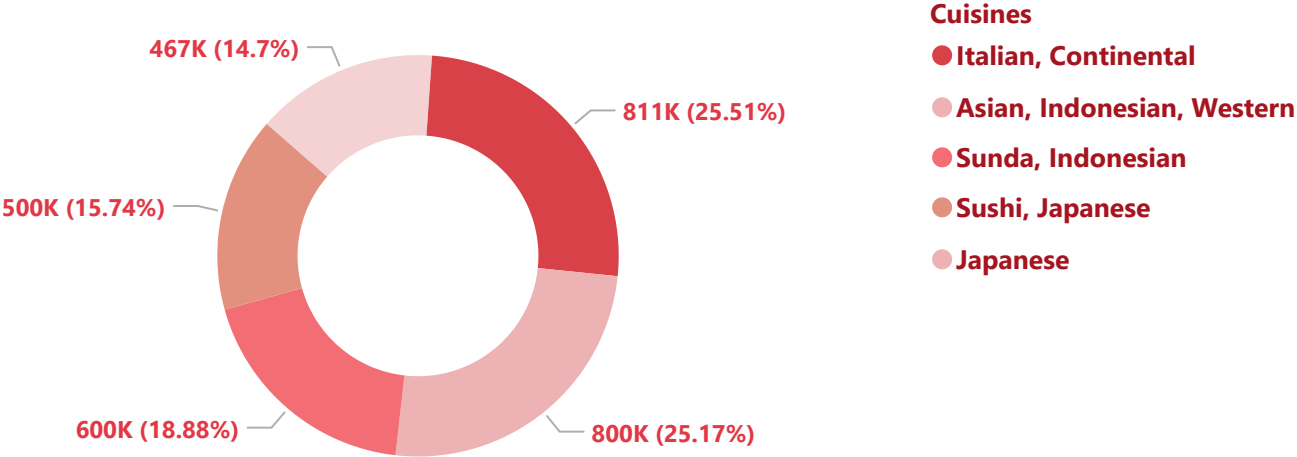


Country	Count of City	Average of Aggregate rating	Sum of Votes
India	43	2.52	1187012
United States	35	4.00	185848
Australia	23	3.66	2674
Phillipines	9	4.47	8963
South Africa	6	4.21	18910
Canada	4	3.58	412
Indonesia	4	4.30	16214
United Kingdom	4	4.09	16439
Brazil	3	3.76	1177
UAE	3	4.24	29599
New Zealand	2	4.26	9721
Turkey	2	4.30	14670
Qatar	1	4.06	3276
Singapore	1	3.59	608
Sri Lanka	1	3.87	2929
Total	141	2.67	1498452

Sum of Votes by City and Has Online delivery



Sum of Average Cost for two by Cuisines



Count of Restaurant Name

7433

Average of Price range

1.80

Count of City

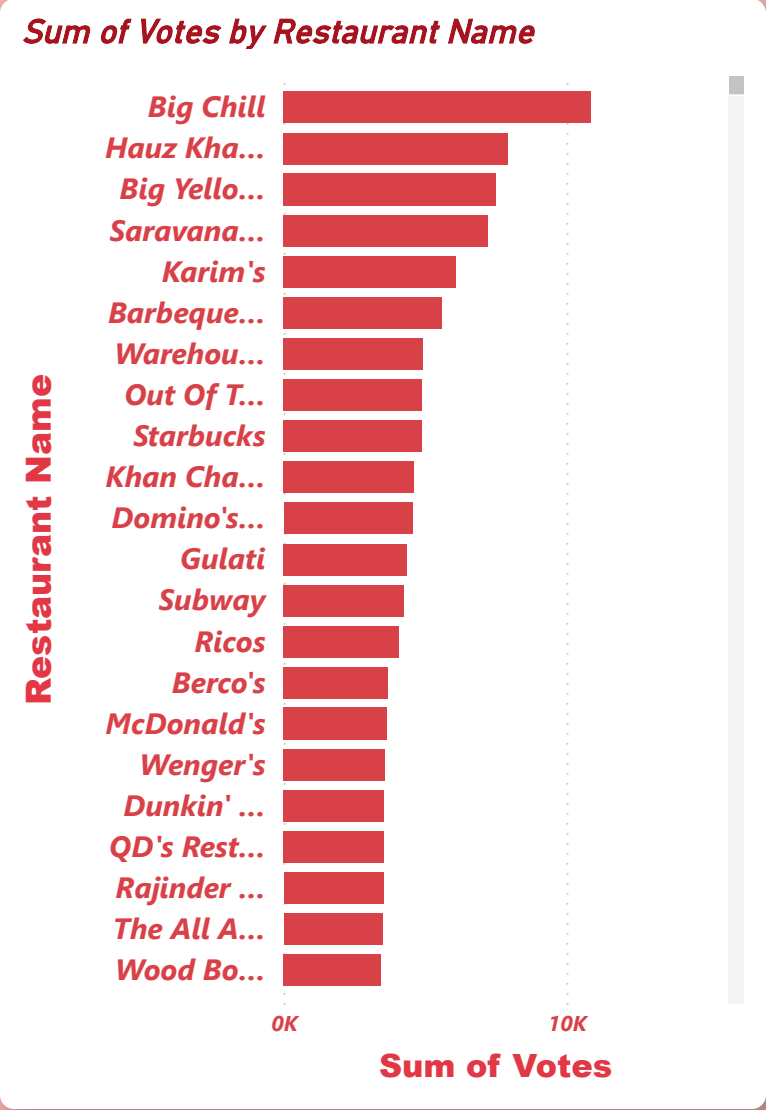
141

Country

All

↔

Country	Sum of Votes	Sum of Price range	Sum of Average Cost for two	First Restaurant Name
+ India	1187012	14889	5391200	Let's Burrp
+ United States	185848	888	11350	2 Dog
+ UAE	29599	191	9935	AB's Absolute Barbecues
+ South Africa	18910	215	25184	23 On Hazelwood
+ United Kingdom	16439	220	3825	10 To 10 In Delhi
+ Indonesia	16214	62	5905000	3 Wise Monkeys
+ Turkey	14670	96	2885	Açık Kahve
+ New Zealand	9721	126	2790	Baduzzi
+ Phillipines	8963	74	35350	Balay Dako
+ Qatar	3276	73	4475	7st by Mumbai Spices
+ Sri Lanka	2929	57	47500	Arabian Knights
+ Australia	2674	51	578	1918 Bistro & Grill
+ Brazil	1177	204	8080	A Figueira Rubaiyat
+ Singapore	608	69	3020	Al'frank Cookies
+ Canada	412	10	145	Arigato Sushi
Total	1498452	17225	11451317	Let's Burrp





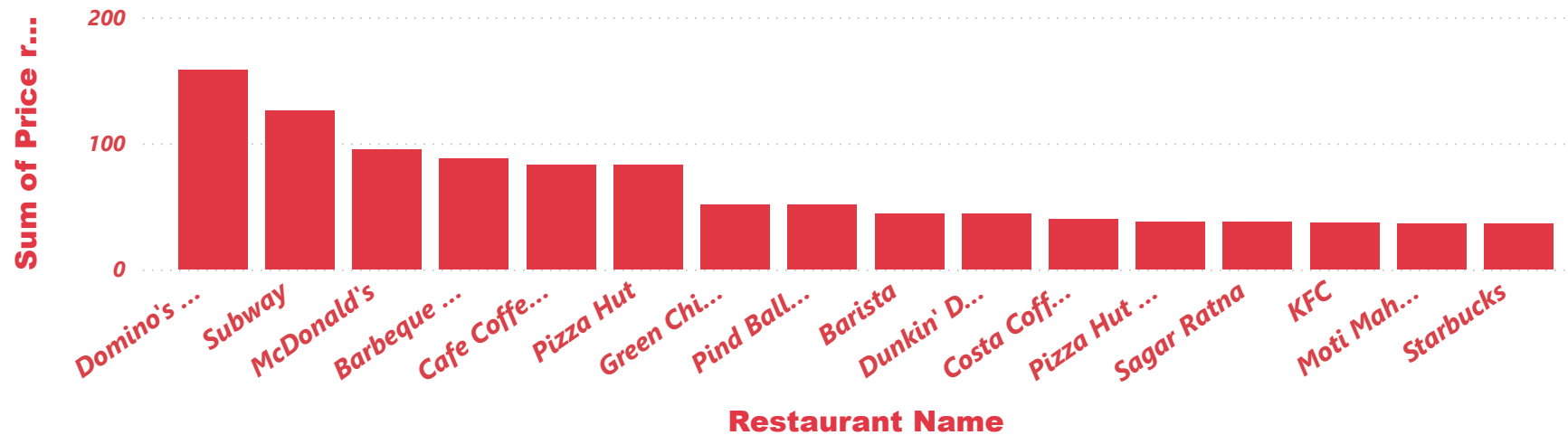
Aggregate rating star rating

#### Country

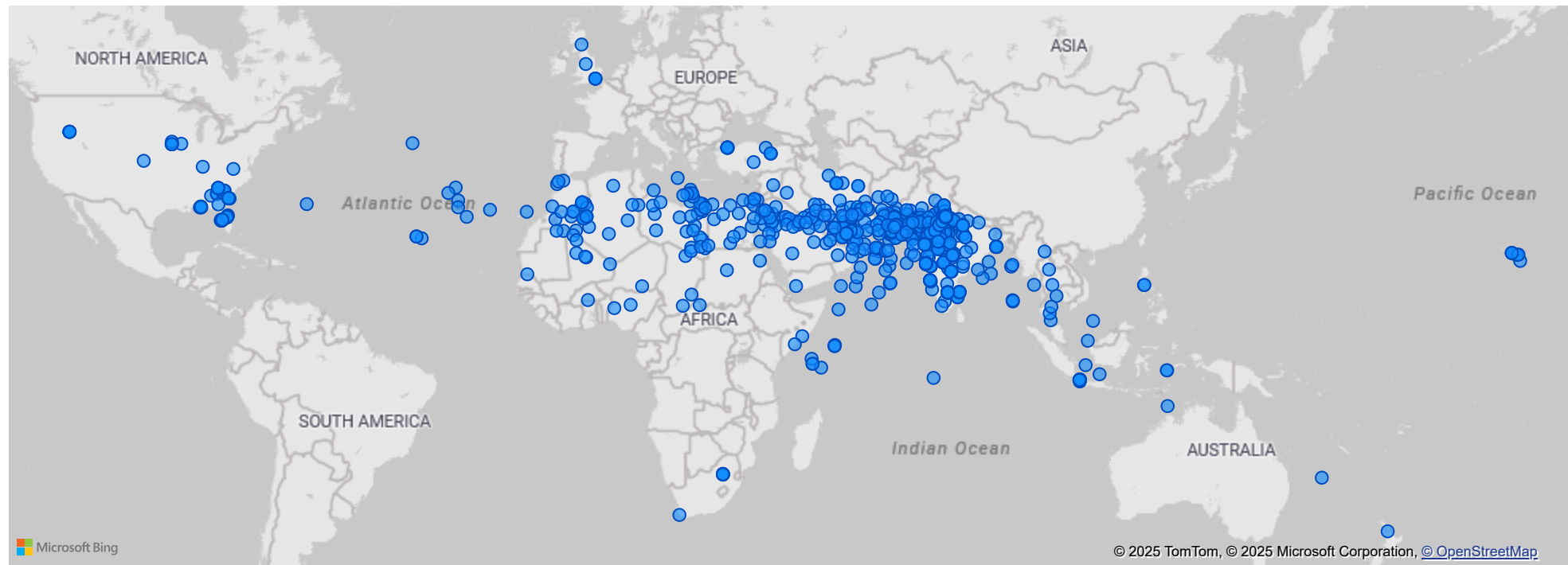
- ☐ Australia
- ☐ Brazil
- ☐ Canada
- ☐ India
- ☐ Indonesia
- ☐ New Zealand
- ☐ Phillipines
- ☐ Qatar
- ☐ Singapore
- ☐ South Africa
- ☐ Sri Lanka
- ☐ Turkey
- ☐ UAE
- ☐ United Kingdom
- ☐ United States



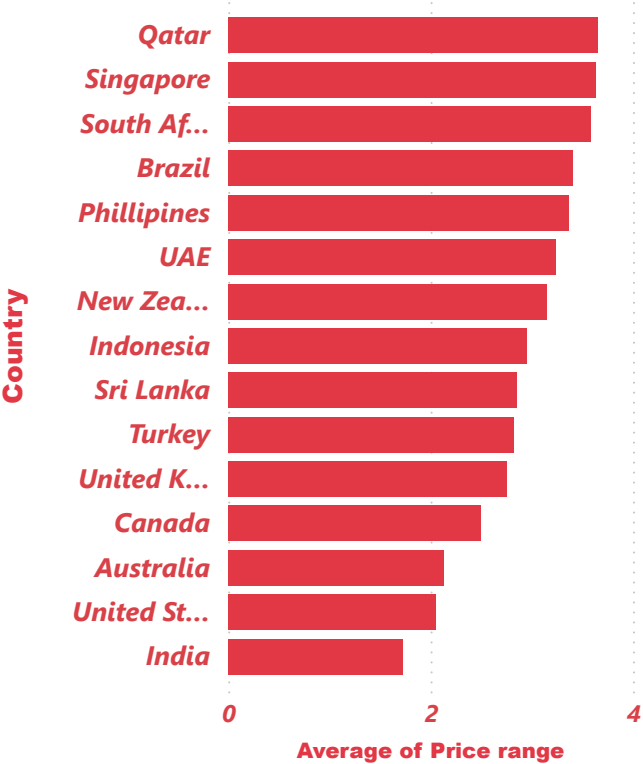
#### Sum of Price range by Restaurant Name



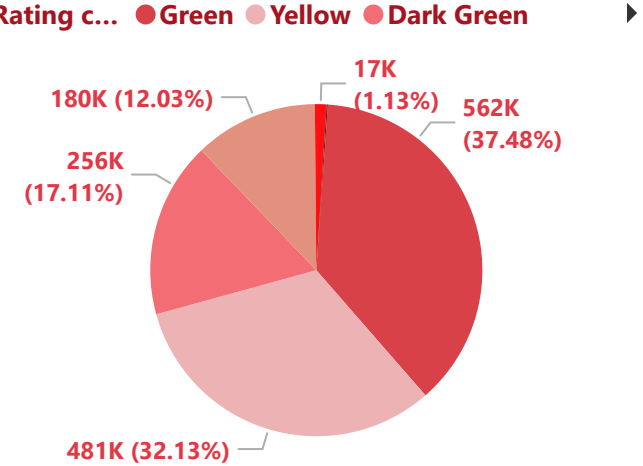
#### Average of Latitude and Average of Longitude by Votes



Average of Price range by Country



Sum of Votes by Rating color



INSIGHTS

There is a rich variety of restaurants listed across 141 cities in various countries, highlighting a broad spectrum of culinary options.

Zomato is most heavily used in India, with the highest user engagement seen in New Delhi.

India had the highest Sum of Votes at 1,187,012, which was 7,220.91% higher than Indonesia, the country with the lowest Sum of Votes at 16,214.

India accounted for 81.64% of the total Sum of Votes.

Across all 6 countries, Sum of Votes ranged from 16,214 to 1,187,012.

The total Sum of Votes was higher for 'No' (590,993) than for 'Yes' (476,475) in the Has Online Delivery category.

In New Delhi, restaurants with Has Online Delivery = No made up 32.83% of the total Sum of Votes. However, the average Sum of Votes was higher for 'Yes' (59,559.38) than for 'No' (59,099.30).

Sum of Votes for 'No' and 'Yes' diverged the most in New Delhi, where 'No' votes were 72,607 higher than 'Yes'.

The restaurant with the highest Sum of Votes was Big Chill at 10,853, followed by Hauz Khas Social and Big Yellow Door.

Big Chill accounted for 1.73% of the total Sum of Votes. Across all 4,292 restaurants, Sum of Votes ranged from 0 to 10,853.

The Sum of Price Range was highest for Domino's Pizza at 158, followed by Subway and McDonald's.

Domino's Pizza accounted for 15.08% of the Sum of Price Range.

Across all 16 restaurant names, the Sum of Price Range ranged from 36 to 158.

The average of Longitude and total average of Latitude are negatively correlated with each other.

They diverged the most when Votes were 598, with the Average of Longitude 211.61 higher than the Average of Latitude.

At 3.65, Qatar had the highest Average Price Range, which was 112.00% higher than India, the country with the lowest Average Price Range at 1.72.

Across all 15 countries, the Average Price Range ranged from 1.72 to 3.65.

Green accounted for 37.48% of the Sum of Votes. The voting color distribution shows that most customers are generally satisfied, with the majority of votes falling in positive rating categories.

New Delhi alone hosts 1,114 restaurants rated above 4.0, yet the average rating is only 2.44, indicating room for improvement in quality or customer satisfaction.

Price sensitivity is evident among users, yet popular cuisines such as Italian and Continental continue to drive significant spending.

Countries with the Highest Average Price Range: Qatar, Singapore, South Africa

Countries with the Lowest Average Price Range: India, United States, Canada

