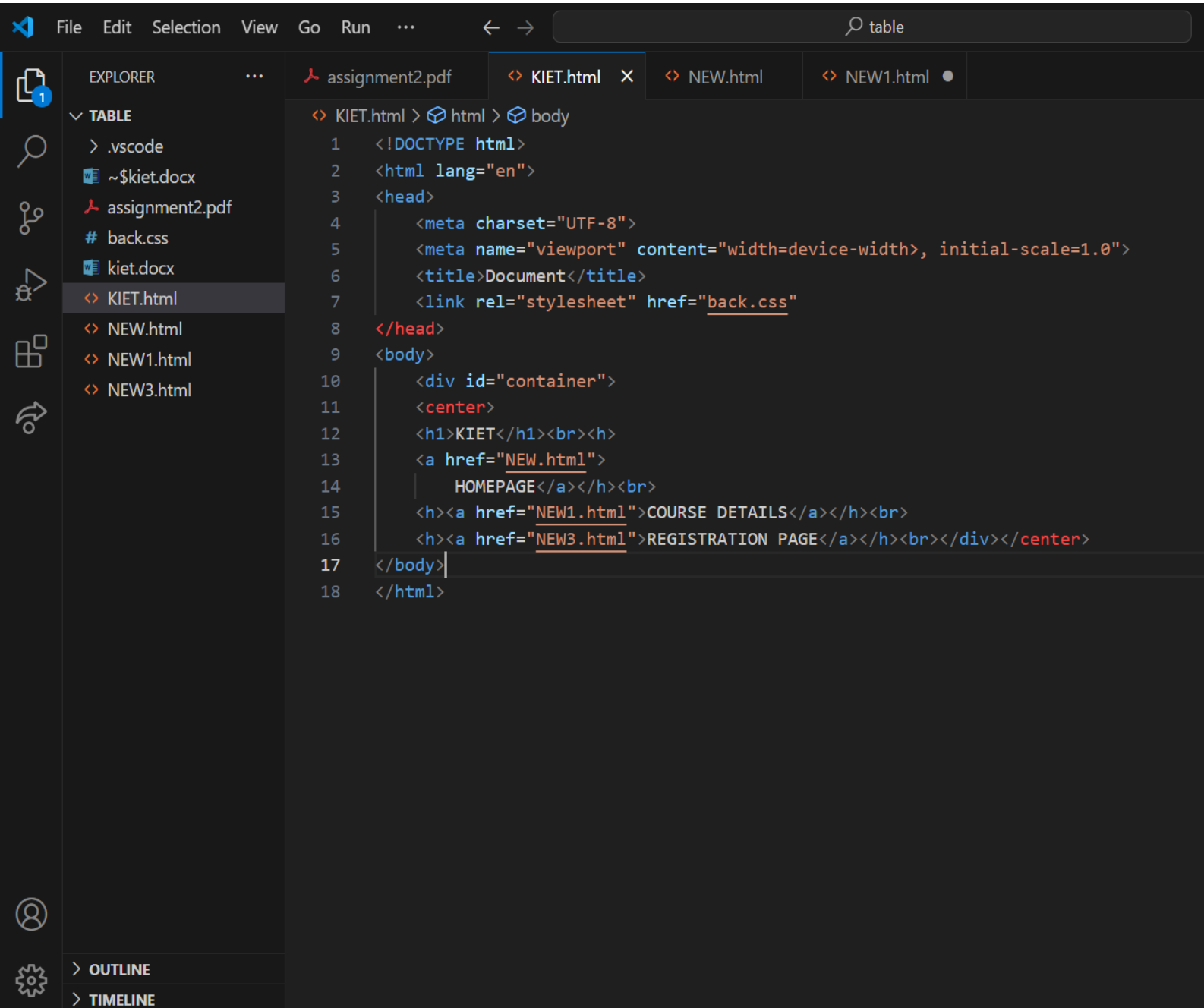


FOR KIET PAGE

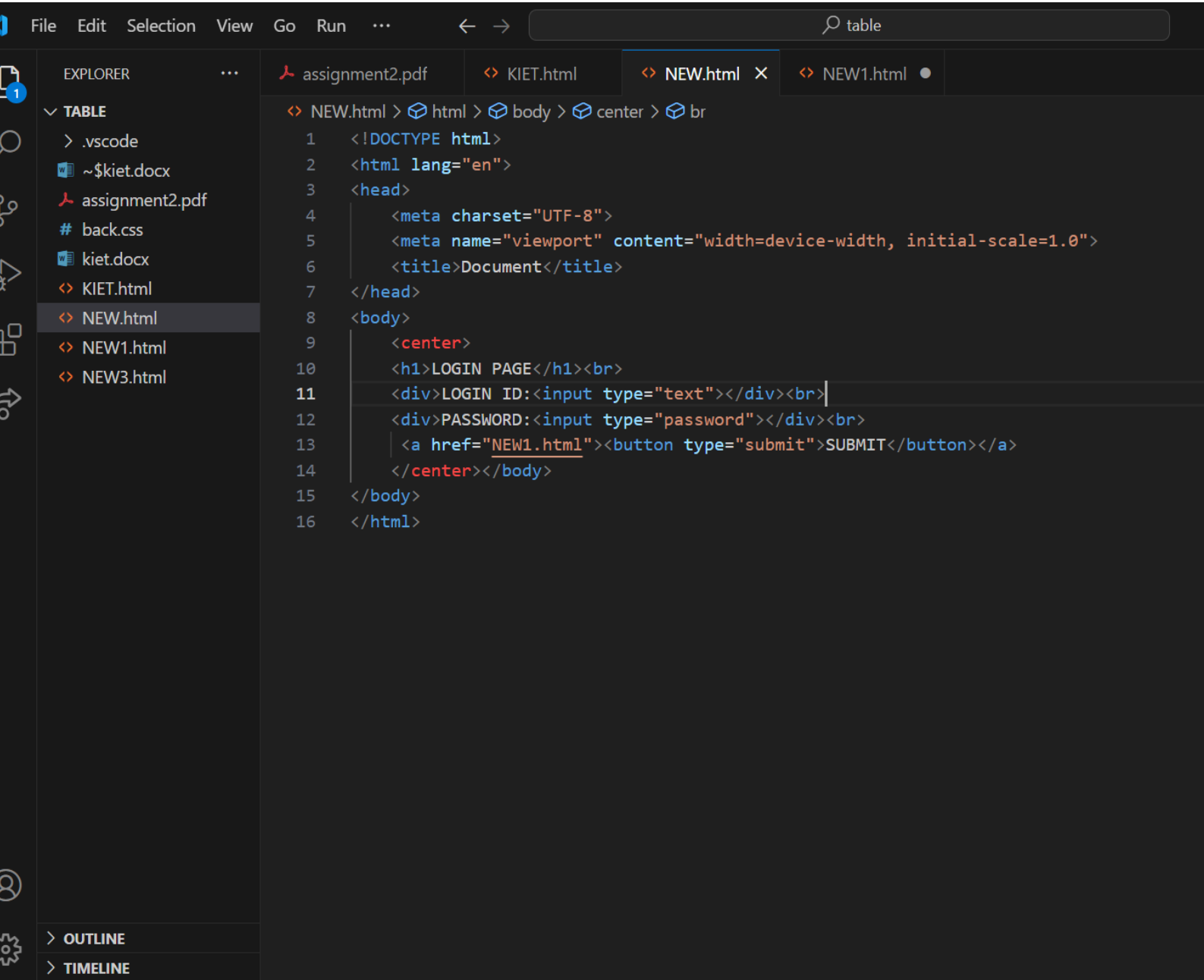


```
File Edit Selection View Go Run ... ← → 🔍 table

EXPLORER
TABLE
  .vscode
  ~$kiet.docx
  assignment2.pdf
  # back.css
  kiet.docx
  KIET.html
  NEW.html
  NEW1.html
  NEW3.html

  KIET.html > html > body
1 <!DOCTYPE html>
2 <html lang="en">
3 <head>
4   <meta charset="UTF-8">
5   <meta name="viewport" content="width=device-width, initial-scale=1.0">
6   <title>Document</title>
7   <link rel="stylesheet" href="back.css">
8 </head>
9 <body>
10   <div id="container">
11     <center>
12       <h1>KIET</h1><br><h>
13       <a href="NEW.html">
14         HOMEPAGE</a></h><br>
15       <h><a href="NEW1.html">COURSE DETAILS</a></h><br>
16       <h><a href="NEW3.html">REGISTRATION PAGE</a></h><br></div></center>
17 </body>
18 </html>
```

FOR LOGIN PAGE



The image shows a screenshot of the Visual Studio Code (VS Code) editor interface. The top menu bar includes File, Edit, Selection, View, Go, Run, and a search bar with the text "table". The Explorer sidebar on the left shows a project structure with a folder named "TABLE" containing files: ".vscode", "~\$kiet.docx", "assignment2.pdf", "back.css", "kiet.docx", "KIET.html", "NEW.html" (selected), "NEW1.html", and "NEW3.html". The main editor area displays the content of "NEW.html". The code is an HTML document for a login page, with line numbers 1 through 16 on the left. The code includes a DOCTYPE declaration, HTML and head tags, meta tags for charset and viewport, a title "Document", and a body containing a centered login form with input fields for ID and password, and a submit button linked to "NEW1.html".

```
1 <!DOCTYPE html>
2 <html lang="en">
3 <head>
4   <meta charset="UTF-8">
5   <meta name="viewport" content="width=device-width, initial-scale=1.0">
6   <title>Document</title>
7 </head>
8 <body>
9   <center>
10    <h1>LOGIN PAGE</h1><br>
11    <div>LOGIN ID:<input type="text"></div><br>
12    <div>PASSWORD:<input type="password"></div><br>
13    <a href="NEW1.html"><button type="submit">SUBMIT</button></a>
14  </center></body>
15 </body>
16 </html>
```

FOR COURSE DETAILS SECTION

File Edit Selection View Go Run ... 🔍 table

EXPLORER ...

- TABLE
- .vscode
- ~\$kiet.docx
- assignment2.pdf
- back.css
- kiet.docx
- KIET.html
- NEW.html
- NEW1.html
- NEW3.html

OUTLINE

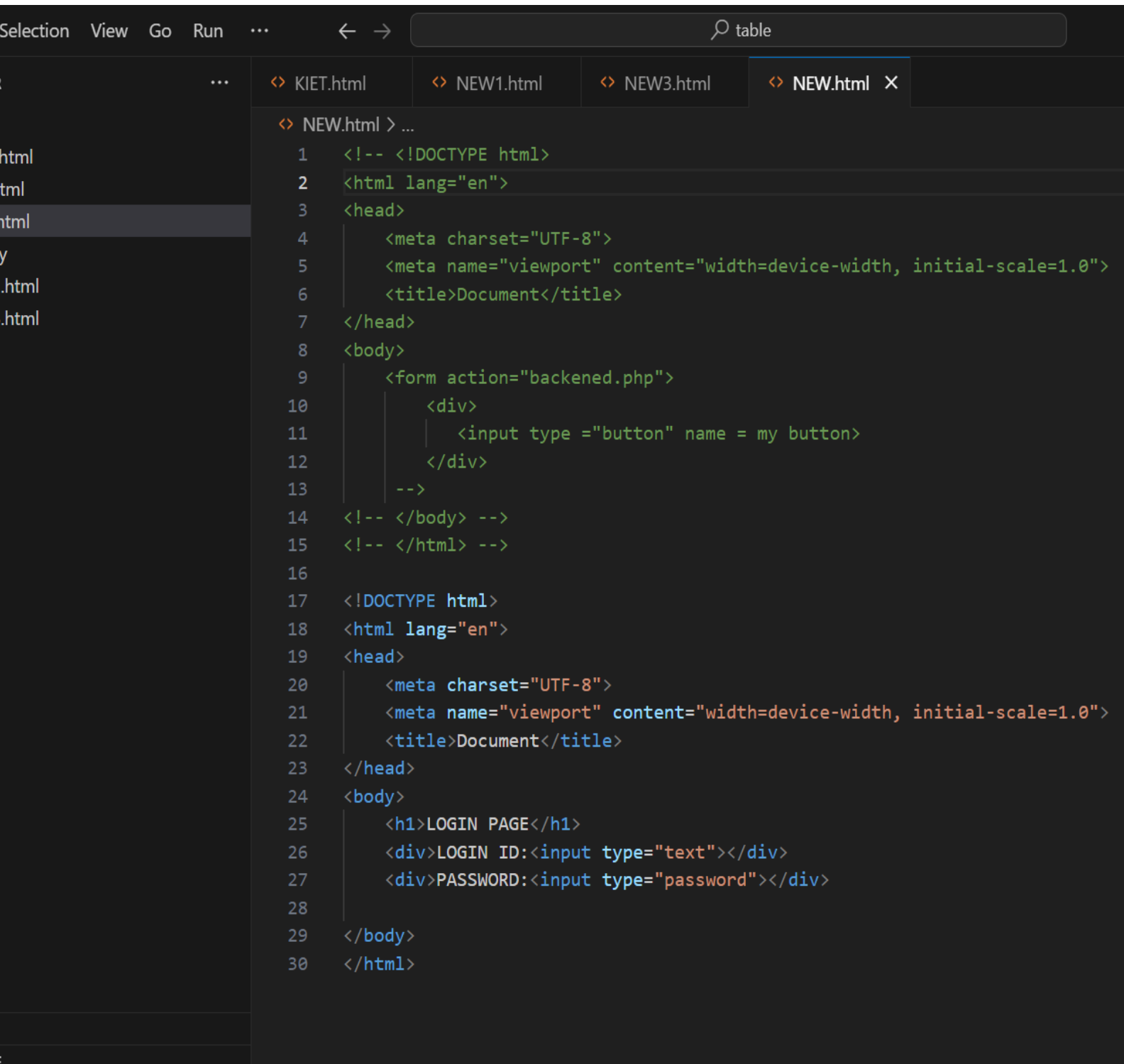
TIMELINE

assignment2.pdf KIET.html NEW.html NEW1.html

NEW1.html > html

```
1 <!DOCTYPE html>
2 <html lang="en">
3 <head>
4   <meta charset="UTF-8">
5   <meta name="viewport" content="width=device-width, initial-scale=1.0">
6   <title>Document</title>
7 </head>
8 <body>
9   <center>
10    <h1>COURSE DETAILS</h1><br>
11    <h>B.Tech</h><br>
12    <h>B.Pharma</h><br>
13    <h>MCA</h><br>
14    <h>MBA</h><br>
15    <h>M.Pharma</h><br>
16    <h>m.Tech</h><br>
17    <a href="NEW3.html"><button type="submit">REGISTRATION FORM</button></a>
18  </center>
19 </body>
20 </html>
```

FOR REGISTRATION PAGE



The image shows a code editor interface with a dark theme. At the top, there is a menu bar with 'Selection', 'View', 'Go', 'Run', and '...' options. Below the menu bar is a search bar containing the text 'table'. The editor has several tabs open: 'KIET.html', 'NEW1.html', 'NEW3.html', and 'NEW.html'. The 'NEW.html' tab is active, showing the following HTML code:

```
<? NEW.html > ...
1  <!-- <!DOCTYPE html>
2  <html lang="en">
3  <head>
4      <meta charset="UTF-8">
5      <meta name="viewport" content="width=device-width, initial-scale=1.0">
6      <title>Document</title>
7  </head>
8  <body>
9      <form action="backened.php">
10         <div>
11             <input type="button" name="my button">
12         </div>
13     -->
14 <!-- </body> -->
15 <!-- </html> -->
16
17 <!DOCTYPE html>
18 <html lang="en">
19 <head>
20     <meta charset="UTF-8">
21     <meta name="viewport" content="width=device-width, initial-scale=1.0">
22     <title>Document</title>
23 </head>
24 <body>
25     <h1>LOGIN PAGE</h1>
26     <div>LOGIN ID:<input type="text"></div>
27     <div>PASSWORD:<input type="password"></div>
28
29 </body>
30 </html>
```

KIET

[HOMEPAGE](#)
[COURSE DETAILS](#)
[REGISTRATION PAGE](#)

LOGIN PAGE

LOGIN ID:

PASSWORD:

COURSE DETAILS

B.Tech
B.Pharma
MCA
MBA
M.Pharma
m.Tech

REGISTRATION FORM


REGISTRATION FORM

NAME:

PHONE NUMBER:

EMAIL ID:

ADDRESS:

DOB: 

COURSE: B.Tech ☐ B.Pharma ☐ MCA ☐ M.Tech ☐ M.Pharma ☐