

Credit Card Customer Report

Q4

Q3

Q2

Q1

week_start_date

All

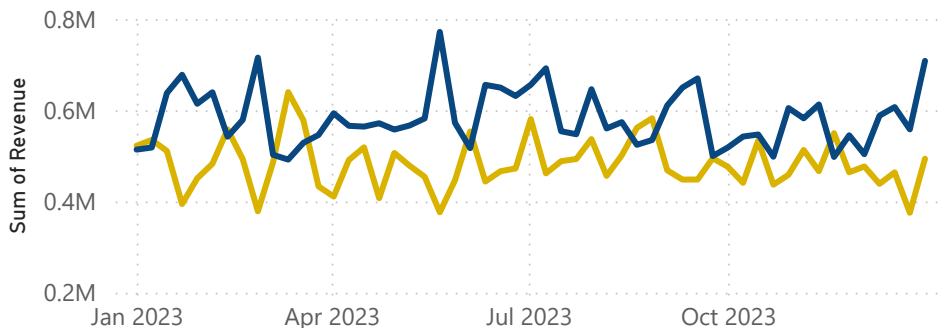
Total
Revenue
57M

Total Interest
8M

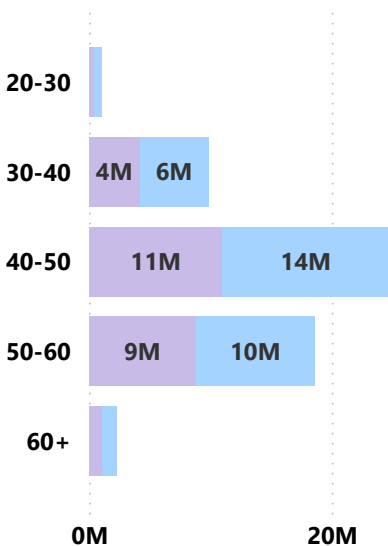
Income
588M

CSS
3.19

Revenue By Week



Revenue by Age Group



M

F

31M

26M

Gold

Silver

Blue

Platinum

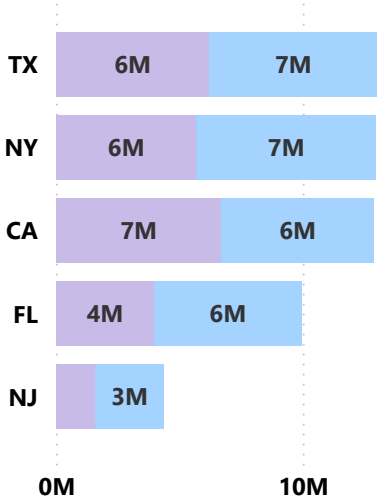
Swipe

Online

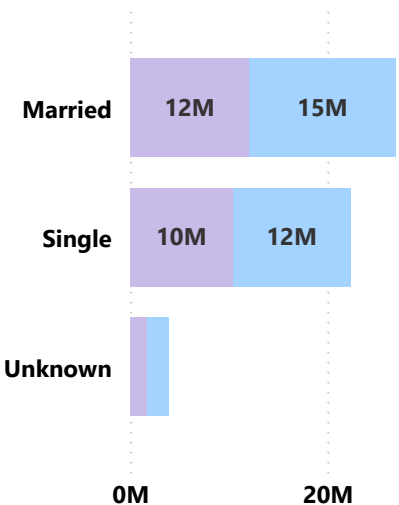
Chip

customer_job	Sum of Revenue	Sum of interest_earned	Sum of income
Blue-collar	7040606	967751	73516911
Businessman	17697472	2584604	190350431
Govt	8335534	1182231	90834727
Retirees	4617448	641692	49619308
Selfemployed	8542826	1141510	77659931
White-collar	10283124	1464691	105618475
Total	56517011	7982480	587599783

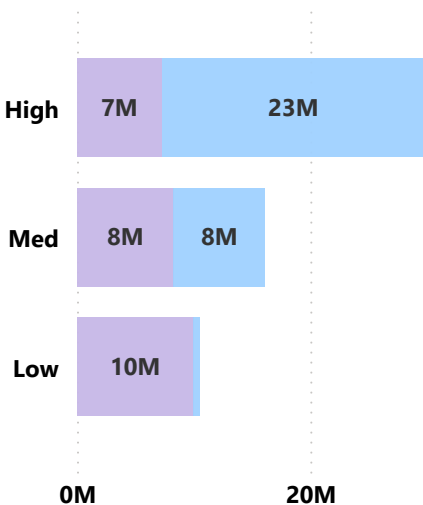
Top 5 States



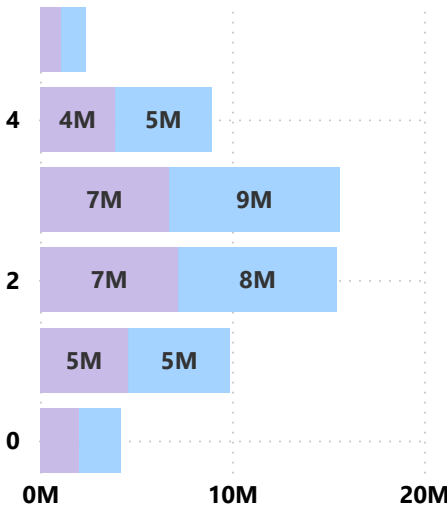
Revenue By Marital Status



Salary Group



Dependent count



Revenue by Education

