

US Super Store Sales Dashboard

Total Orders

1936

Total Product Quantity

25K

Cities

866

Total Customers

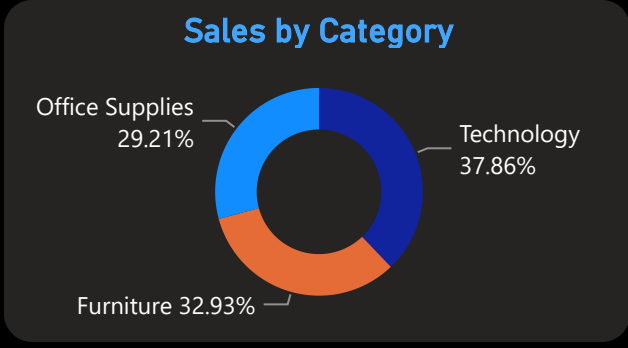
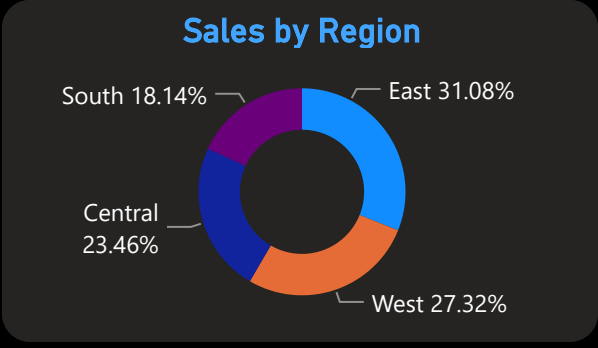
1125

Total Profit

215.02K

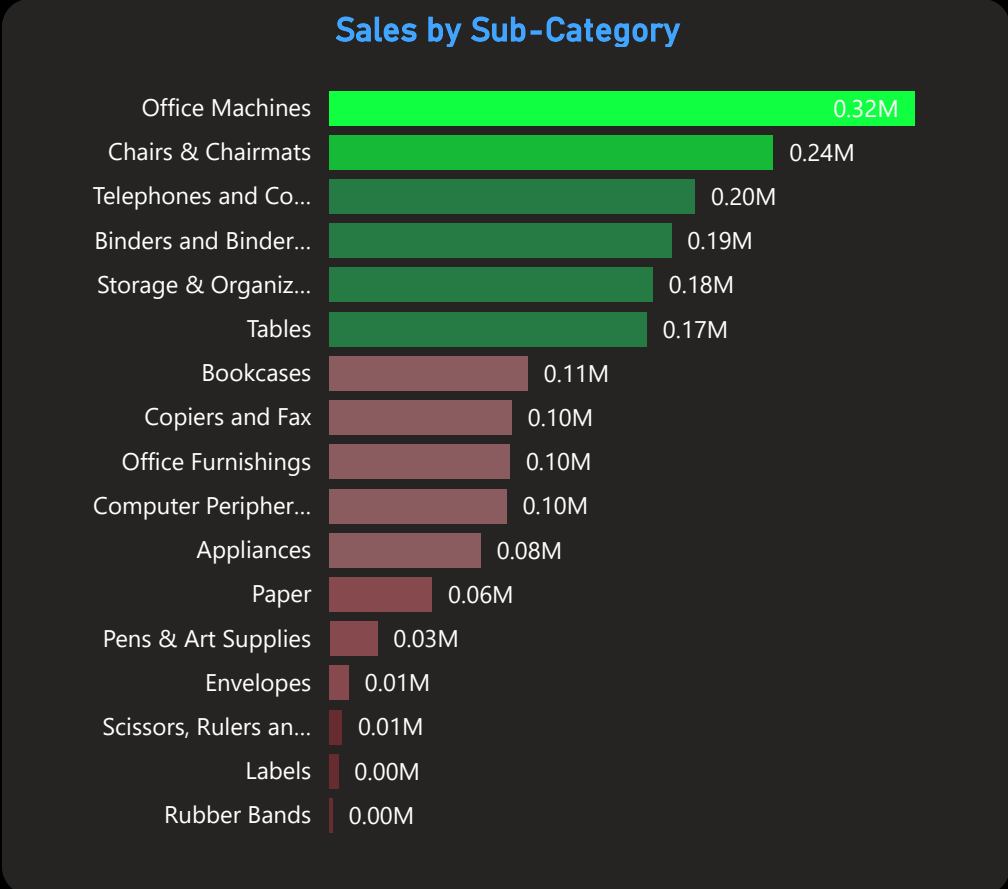
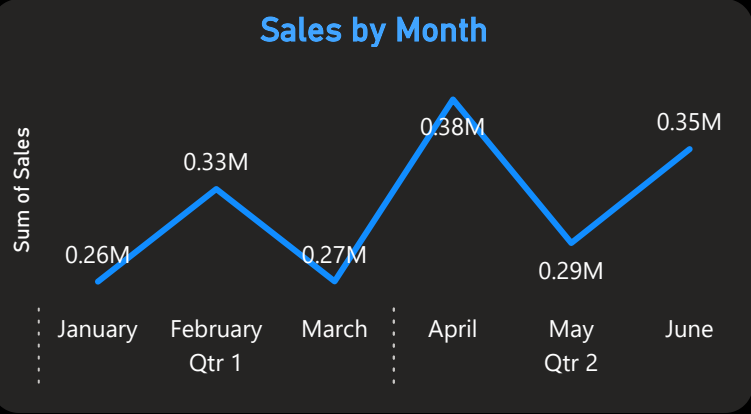
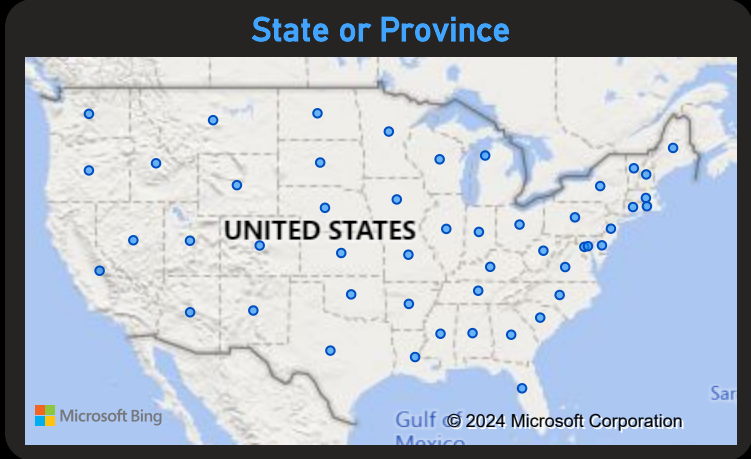
Total Sales

1.88M



Regional Sales by Sub-Category

Product Sub-Category	Central	East
Appliances	22,109.39	38,173.1
Binders and Binder Accessories	27,021.32	96,620.1
Bookcases	35,972.91	31,224.1
Chairs & Chairmats	59,560.77	96,470.1
Computer Peripherals	17,039.97	35,562.1
Copiers and Fax	31,070.37	38,920.1
Envelopes	3,038.60	3,673.1
Labels	1,539.23	1,175.1
Office Furnishings	20,111.06	25,846.1
Office Machines	72,485.45	69,840.1
Paper	14,866.09	18,985.1
Total	441,445.62	584,724.1



US Super Store Discount Dashboard

Total Orders

1936

Total Product Quantity

25K

AVG % Discount


4.89

Total Sales

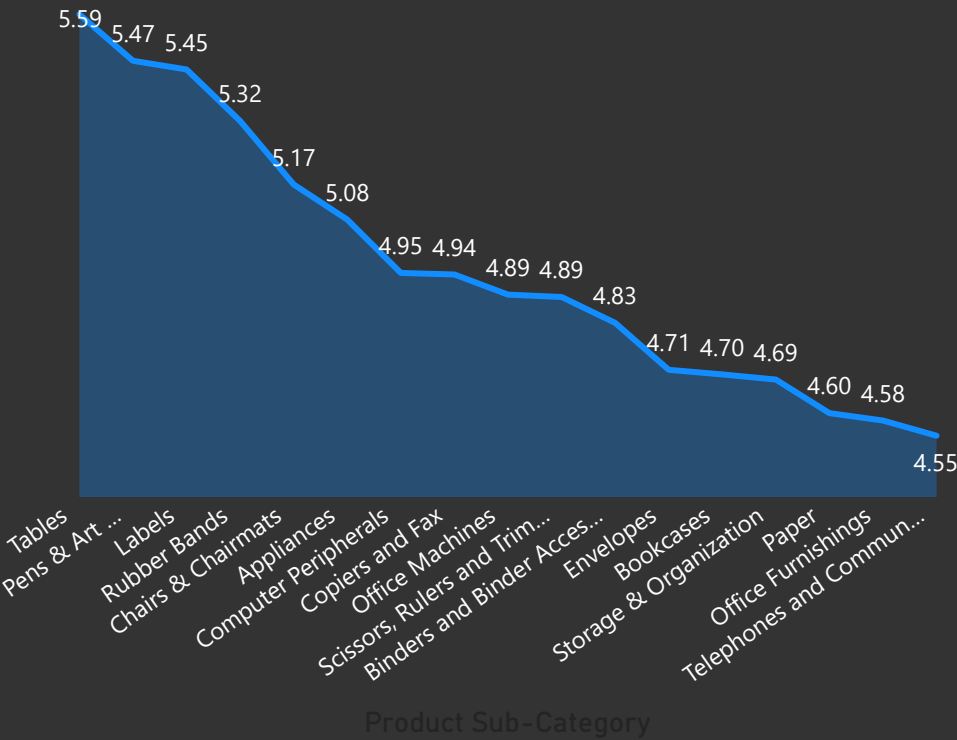
1.88M

Average % Discount by Sales

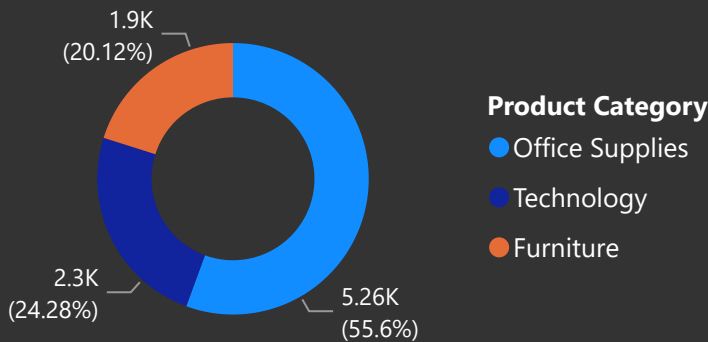
State or Province



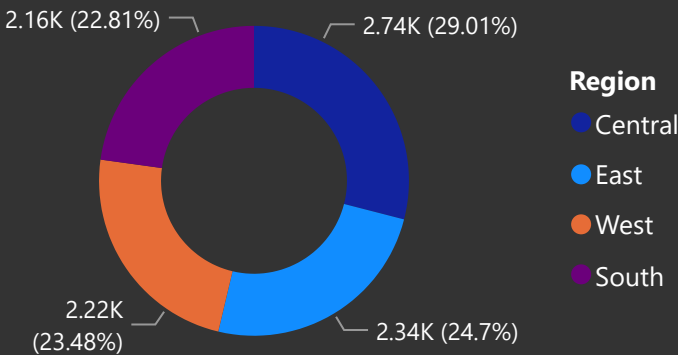
AVG % Discount by Sub-Category



AVG % Discount by Category



AVG % Discount by Region



US Super Store Profit Dashboard

Total Orders

1936

Total Product Quantity

25K

Cities

866

Total Customers

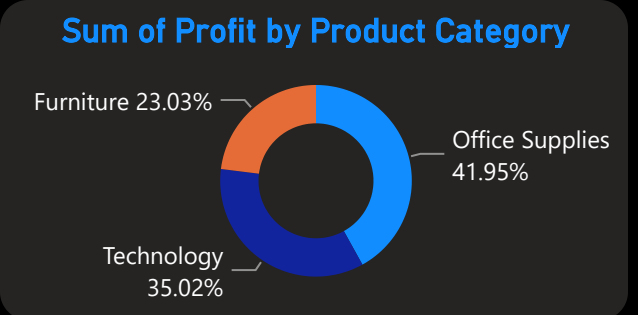
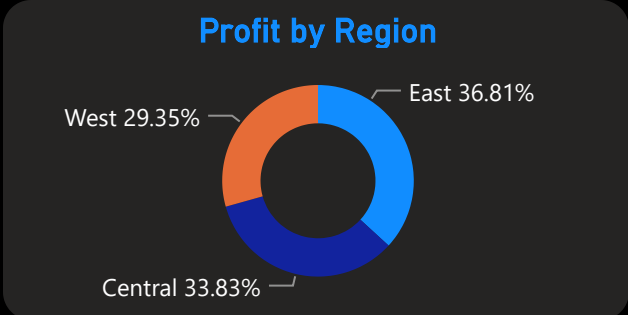
1125

Total Profit

215.02K

Total Sales

1.88M



Regional Profit by Sub-Category

Product Sub-Category	Central	East
Telephones and Communication	57,274.72	39,732.30
Tables	32,810.40	36,136.40
Storage & Organization	37,816.47	42,612.74
Scissors, Rulers and Trimmers	5,034.30	621.90
Rubber Bands	498.58	510.40
Pens & Art Supplies	3,195.99	8,616.80
Paper	14,866.09	18,985.70
Office Machines	72,485.45	69,840.00
Office Furnishings	20,111.06	25,846.00
Labels	1,539.23	1,175.80
Envelopes	3,038.60	3,673.90
Total	441,445.62	584,724.10

