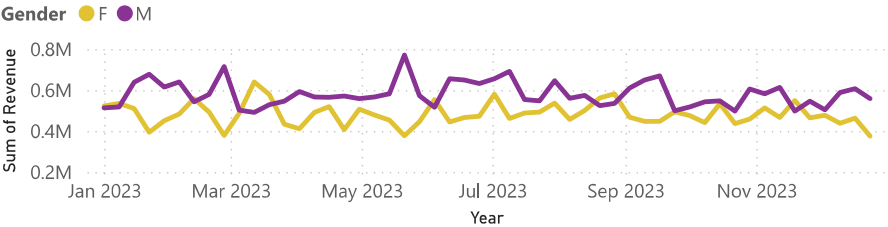


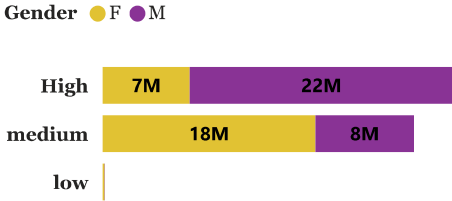
CREDIT CARD CUSTOMER REPORT

Total Revenue Weekly update

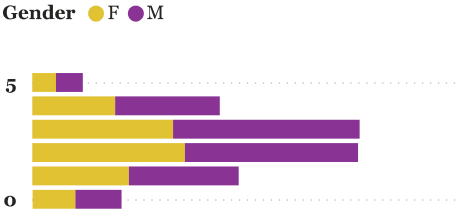


Interest Earned	CSC	Transaction Amount	Revenue
8M	32K	576M	55.32M

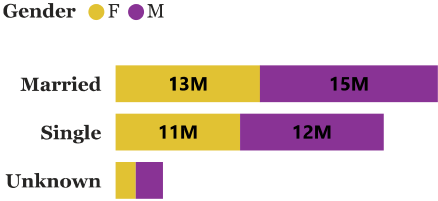
Sum of Revenue by Income group



Sum of Revenue by Dependent count

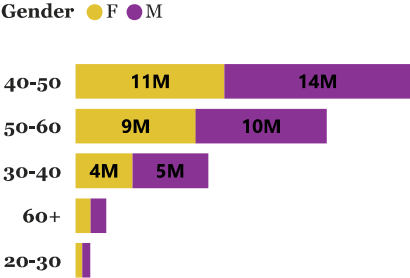


Sum of Revenue by Marital status

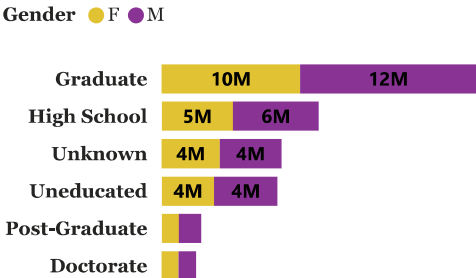


Customer_Job	Sum of Income	Sum of Revenue	Sum of Interest_Earned
Businessman	186959919	1,73,87,832.31	2539390
White-collar	103930055	1,01,14,655.93	1441074
Selfemployeed	75313288	82,61,757.81	1119742
Govt	88773989	81,11,701.37	1160016
Blue-collar	72262158	69,04,278.57	952801
Retirees	48675030	45,35,184.24	630359
Total	575914439	5,53,15,410.23	7843382

Sum of Revenue by Group Age



Sum of Revenue by Education level

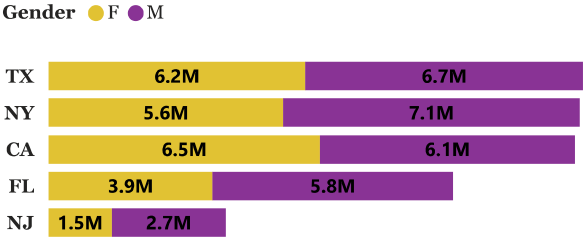


Week_Start_Date

All

M F

Sum of Revenue by State_code



Quater

4.00 3.00 2.00 1.00

Card_Category

Silver Blue Gold Platinum

Income_Group

medium High low

Sum of Revenue by Use_Chip

Swipe Chip