



HR ANALYSIS DASHBOARD

28-02-2024

Date

30-04-1993



25-12-2022



1000



485

49%



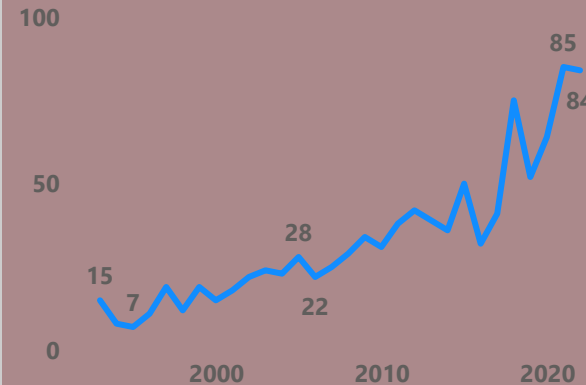
52%

515

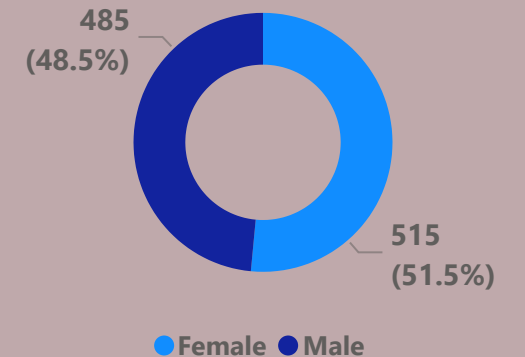
Employee Headcount by Country



Employee head count volume Trend



Employee headcount by Gender



Business Unit: All

- ☐ Corporate
- ☐ Manufacturing
- ☐ Research & Development
- ☐ Research & Development
- ☐ Specialty Products

Country: All

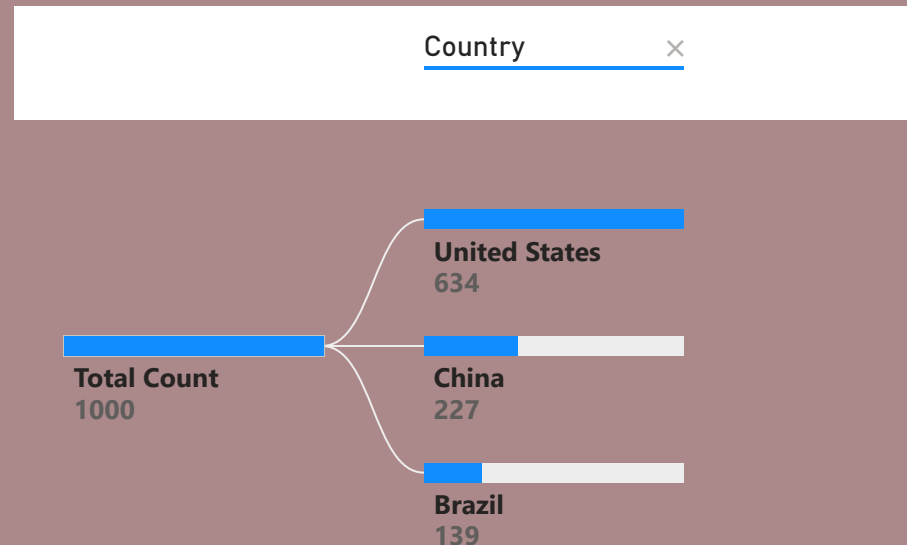
- ☐ Brazil
- ☐ China
- ☐ United States

Full Name

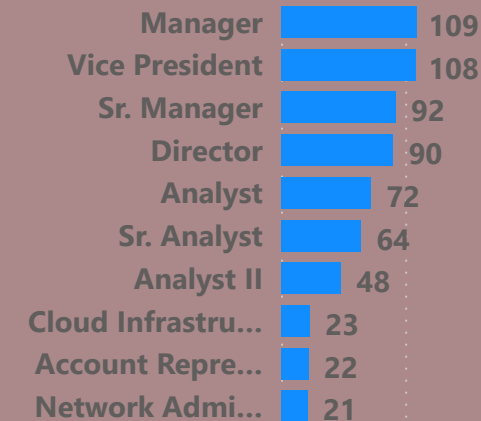
All

Export Data

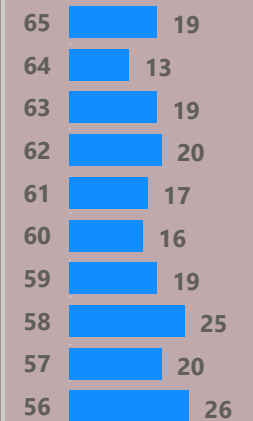
Employee Headcount by Country



Employee Headcount by Designation



Employee headcount by Age Group



HR Summary

HR Analysis

HR DASHBOARD OVERVIEW



Frequency

Every Friday



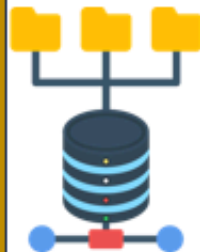
Overview

This is an interactive dashboard
leverage an HR analytics platform
to deeply explore this data
directly within dashboard



Last Refresh

28-02-2024



Data Source

Excel



Contact

Sample@gmail.com