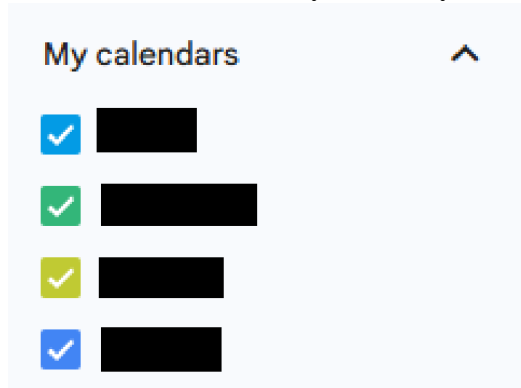
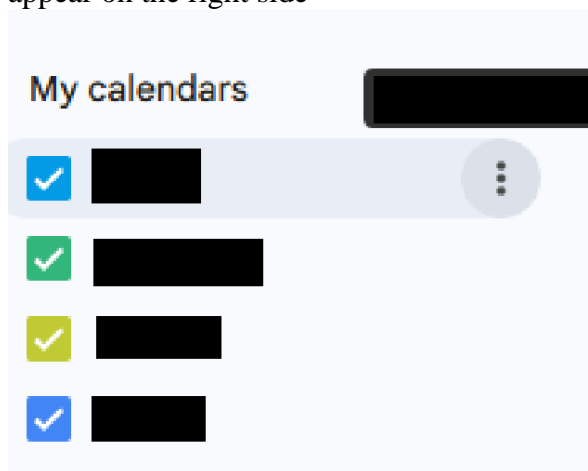


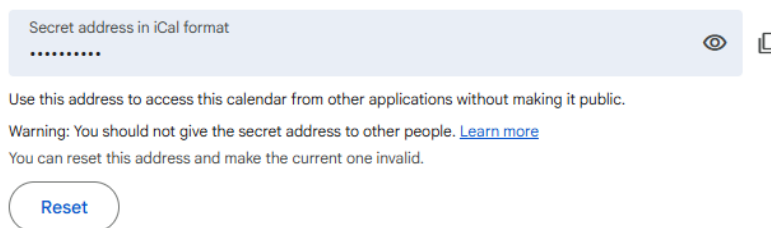
1. Go to <https://calendar.google.com/>
2. In the left-hand corner, you'll see your list of calendars under "My calendars." **



3. **Hover over** the calendar you want to use and click the **three dots** (\$...\$) that appear on the right side



4. Click "Settings and Sharing," then scroll down until you see "Secret address in iCal format" and copy it.



PS. Do not share this address with anyone. The widget app will **not** save this address to any external databases; it will only be saved on your **device**, and only you will have access to it.