

Overview of Sales Report 2014-2017

Record Count

2,102

↑ 5.5%

Sales

470.5K

↓ -2.8%

Profit

61.6K

↑ 24.4%

%Profit

13.1%

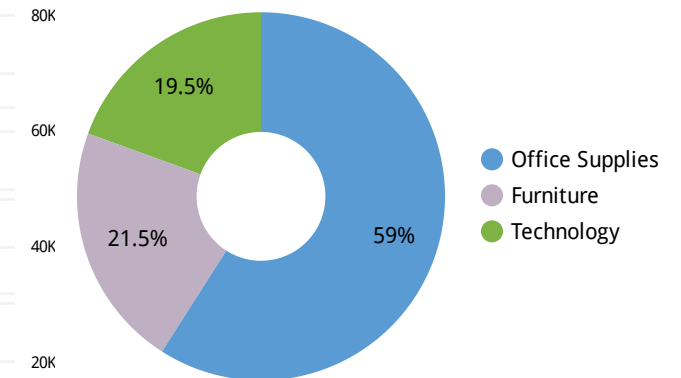
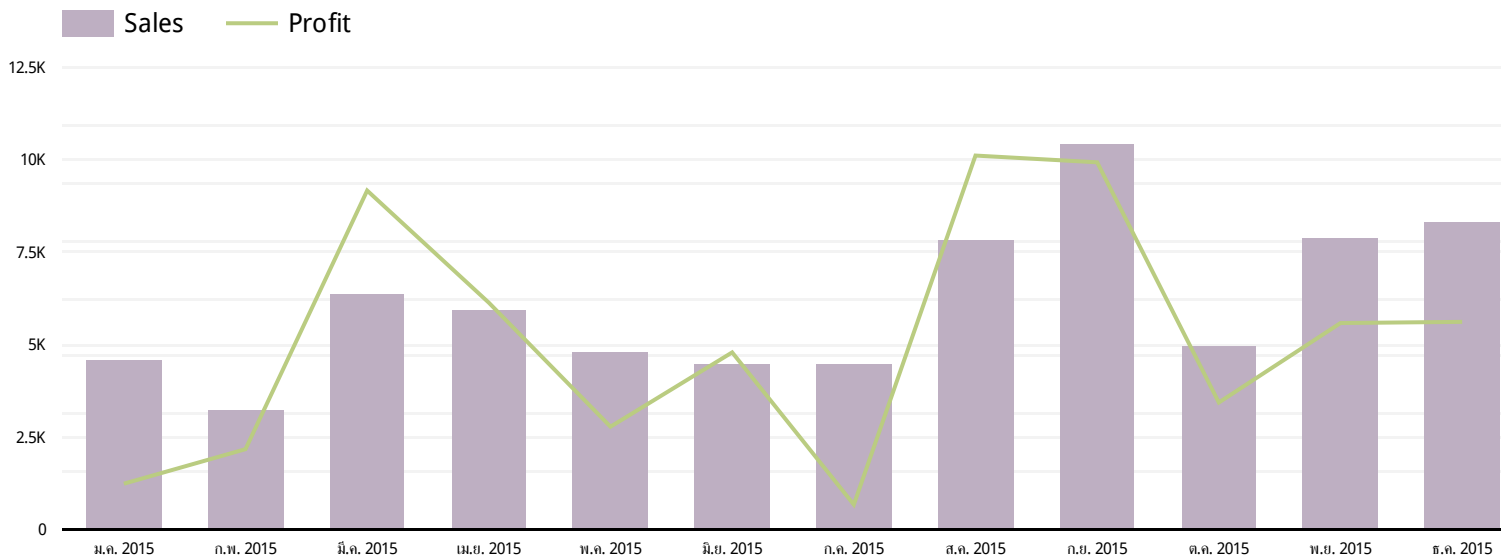
↑ 28.0%

Total Quantity

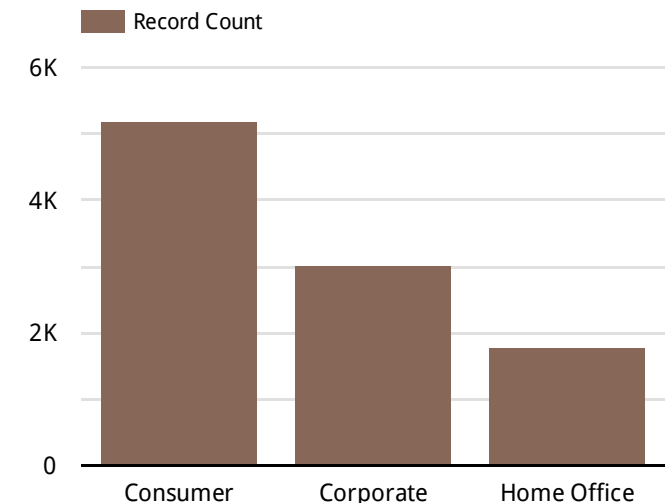
7,979

↑ 5.2%

1 ม.ค. 2015 - 31 ธ.ค. 2015

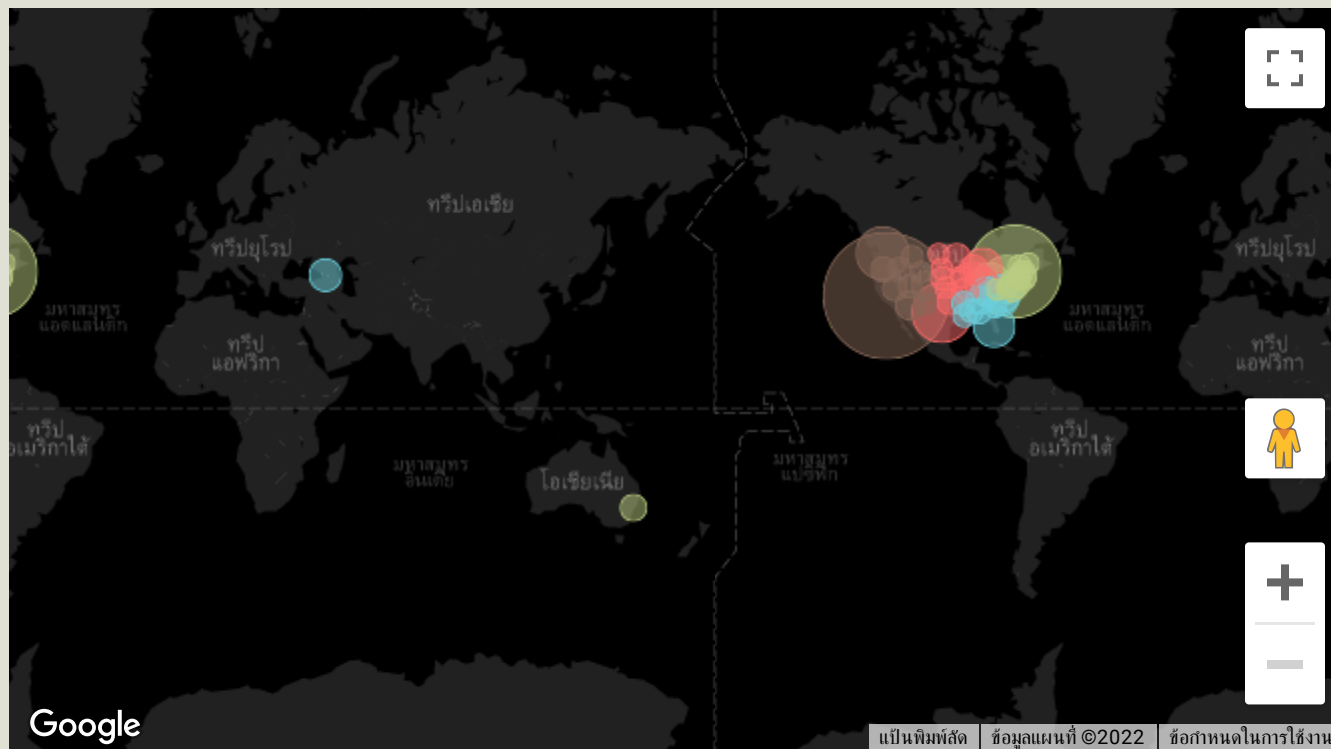


	Customer ...	Postal Code	City	Order Date	Record Cou...	AVG Profit	AVG Sale
1.	Seth Vernon	10035	New York City	20 ก.ย. 2017	14	112.27	525.71
2.	Ann Chong	10009	New York City	9 ก.พ. 2017	12	24.82	187.99
3.	William Brown	92804	Anaheim	12 พ.ย. 2016	11	24.76	176.17
4.	Paul Prost	30080	Smyrna	2 พ.ค. 2016	11	62.61	188.68
5.	Naresj Patel	10024	New York City	8 ก.ย. 2015	10	80.01	338.56
6.	Alejandro Grove	68104	Omaha	13 ก.ย. 2016	10	69.63	237.47
7.	Peter Fuller	10035	New York City	17 ก.ย. 2015	10	54.33	767.82



Overview of Sales Report 2014-2017

Segment



Sales

919.91 • 457,687.63

Region

West East Central South

