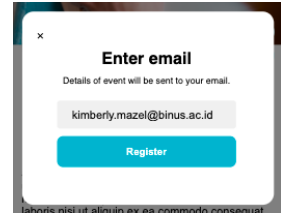
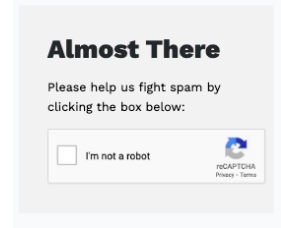
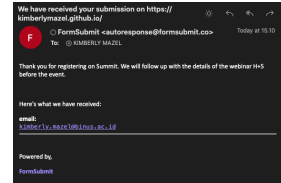


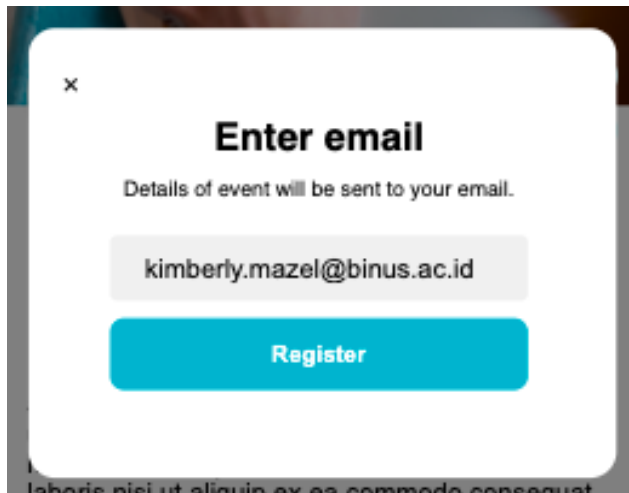
Test Case ID	Test Case Description	Test Steps	Test Data	Expected Results	Actual Results	Pass/Fail
TU01	User logs in to SUMMIT app with valid data	<ol style="list-style-type: none"> 1. User goes to sites 2. Enter email 3. Enter password 4. Click Login 	Email: abc@gmail.com Password: 24571638	User should log in to the application as the email and passwords fit the validation criteria (email: must contain @, password: must be at least 8 characters)	User logs in to the application	Pass
TU02	User logs in to SUMMIT app with invalid data	<ol style="list-style-type: none"> 1. User goes to sites 2. Enter email 3. Enter password 4. Click Login 	Email: test Password: 123	User should not log in to the application as the email and passwords do not fit the validation criteria (email no @ and password less than 8 characters)	User does not log in and application tells the user that their input is invalid (as expected)	Pass
TU03	User chooses event based on the recommendation banner	<ol style="list-style-type: none"> 1. User goes to site homepage 2. User scrolls through recommendation carousel 3. User left clicks one of the recommendation banners 4. SUMMIT takes the user to banner's page 	Selected banner: First banner (Introduction to Python by Binus University)	Navigated banner's page is shown to the user	Navigated banner's page is shown (event1.html)	Pass
TU04	User chooses category page and shows all available categories	<ol style="list-style-type: none"> 1. User goes to site homepage 2. User left clicks activity boxes below recommendations 3. SUMMIT takes the user to categories page and displays all categories by default 	Selected filter: All	Category page (explore.html) displays all of the available categories	All category cards are displayed to the user (user can scroll down to see)	Pass

TU05	User chooses category page and shows categories for webinars only	<ol style="list-style-type: none">1. User goes to site homepage2. User left clicks activity boxes below recommendations3. SUMMIT takes the user to categories page4. User left clicks "Webinars" from filter carousel	Selected filter: Webinars	Category page (explore.html) filters the categories and displays the options available for webinars only	Categories displayed are only the ones that have data-id webinars	Pass
TU06	User chooses category page and shows categories for courses only	<ol style="list-style-type: none">1. User goes to site homepage2. User left clicks activity boxes below recommendations3. SUMMIT takes the user to categories page4. User left clicks "Courses" from filter carousel	Selected filter: Courses	Category page (explore.html) filters the categories and displays the options available for courses only	Categories displayed are only the ones that have data-id courses	Pass
TU07	User chooses category page and shows categories for competitions only	<ol style="list-style-type: none">1. User goes to site homepage2. User left clicks activity boxes below recommendations3. SUMMIT takes the user to categories page4. User left clicks "Competitions" from filter carousel	Selected filter: Competitions	Category page (explore.html) filters the categories and displays the options available for competitions only	Categories displayed are only the ones that have data-id competitions	Pass

TU08	User chooses category page and shows categories for on-site events only	<ol style="list-style-type: none"> 1. User goes to site homepage 2. User left clicks activity boxes below recommendations 3. SUMMIT takes the user to categories page 4. User left clicks "On-site events" from filter carousel 	Selected filter: On-site events	Category page (explore.html) filters the categories and displays the options available for on-site events only	Categories displayed are only the ones that have data-id onsite	Pass
TU09	User chooses one of the webinars from the webinar categories	<ol style="list-style-type: none"> 1. User goes to site homepage 2. User left clicks activity boxes 3. SUMMIT takes the user to categories page 4. User left clicks "Webinars" from filter carousel 5. User selects all from webinar carousel 6. User chooses a webinar from event list page 	<p>Selected filter: Webinars</p> <p>Selected category: All (from webinars only)</p> <p>Selected event: Introduction to Python by Binus University</p>	<p>Category page (explore.html) filters the categories and displays the options available for webinars only</p> <p>Event List for all webinars display after the user left-clicks All from category (webinars) page</p> <p>Event page displayed after user left-clicks selected event</p>	As expected, the event page is shown after the user follows the steps	Pass
TU10	User chooses another webinar from "Similar webinars" from the event page	<ol style="list-style-type: none"> 1. User goes to site homepage 2. User left clicks activity boxes below recommendations 3. SUMMIT takes the user to categories page 4. User left clicks 	Selected filter: Competitions	Category page (explore.html) filters the categories and displays the options available for competitions only	Categories displayed are only the ones that have data-id competitions	Pass

		"Competitions" from filter carousel				
TU11	User registers for an event using their email	<ol style="list-style-type: none"> 1. User goes to site homepage 2. User selects event (either from recommended or from event list) 3. User left-clicks Register for this event button 4. App prompts user for email 5. User enters email 	Email: kimberly.mazel@binus.ac.id	<p>SUMMIT will send a confirmation email to the inputted email after user does a captcha test.</p> <p>SUMMIT displays a check your email screen and a thank you confirmation screen to return back to the original website</p>	<p>As expected, the user receives a confirmation email</p>   	Pass

Bigger images for TU11:

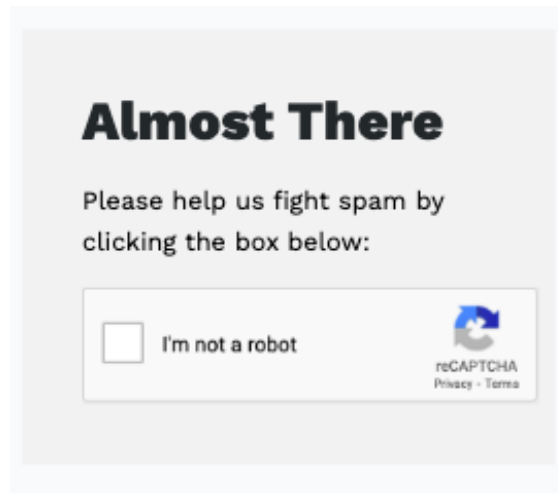


×

Enter email

Details of event will be sent to your email.

Register



Almost There

Please help us fight spam by clicking the box below:

☐ I'm not a robot

reCAPTCHA
Privacy - Terms

