

Reservation Status Date

7/1/2018



9/14/2020



hotel

All

country

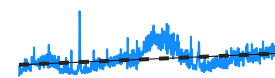
All

\$24.75M

Revenue

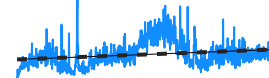
\$98.12

Average Daily Rate



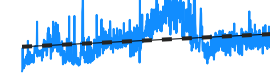
309K

Total Nights



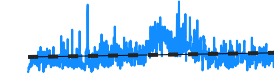
24.64%

Average Discount



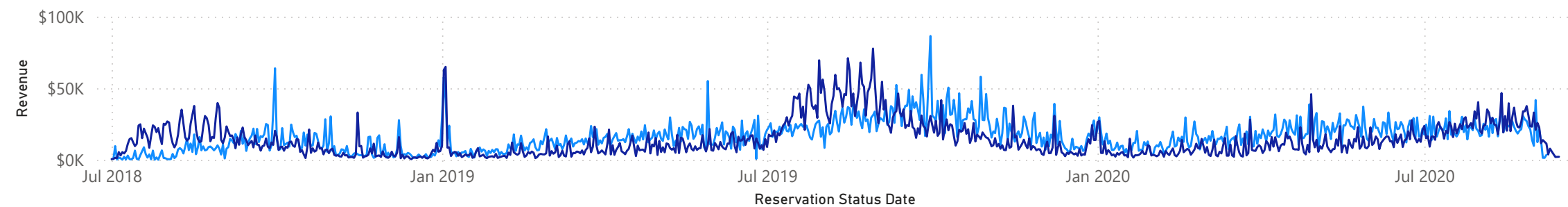
8819

Car Spaces



Revenue by reservation status date and hotel

hotel ● City Hotel ● Resort Hotel



Year	Revenue	Parking Spaces Used	Parking Percentage
2018	\$3,552,330.93	1303	9.54%
City Hotel	\$1,540,188.10	190	2.50%
Resort Hotel	\$2,012,142.82	1113	18.33%
2019	\$13,180,257.15	5238	10.21%
City Hotel	\$7,196,916.31	1411	4.53%
Resort Hotel	\$5,983,340.84	3827	18.99%
2020	\$8,017,860.34	2278	8.87%
City Hotel	\$4,604,865.85	538	3.31%
Resort Hotel	\$3,412,994.50	1740	18.49%
Total	\$24,750,448.42	8819	9.73%

Revenue by hotel

