

All Devices

	ALL	MIN	AVG	MAX	N
Q2Qdm	0.000020000	0.076323659	0.592908068	779	
Q2Cdm	0.000124377	0.000362429	0.004449582	780	
Q2G	0.000000431	0.000001691	0.000015445	780	
G2I	0.000000116	0.000000475	0.000001282	600	
I2D	0.000001313	0.000004505	0.000015107	600	
D2C	0.000121902	0.000355344	0.004446524	780	

Device Overhead

DEV

Q2G

G2I

Q2M

I2D

D2C

Device Merge Information

DEV	#Q	#D	Ratio	BLKmin	BLKavg	BLKmax	Total
(253, 4)	780	780	1.0	1	10	40	7800

Device Q2Q Seek Information

DEV	NSEEKS	MEAN	MEDIAN	MODE
(253, 4)	780	164.9	0	0(180)
Overall	NSEEKS	MEAN	MEDIAN	MODE
Average	780	164.9	0	0(180)

Device D2D Seek Information

DEV	NSEEKS	MEAN	MEDIAN	MODE
(253, 4)	780	164.9	0	0(180)
Overall	NSEEKS	MEAN	MEDIAN	MODE
Average	780	164.9	0	0(180)

Plug Information

DEV	# Plugs	# Timer Us	% Time Q Plugged
DEV	IOs/Unp	IOs/Unp(to)	
(253, 4)	0.0	0.0	

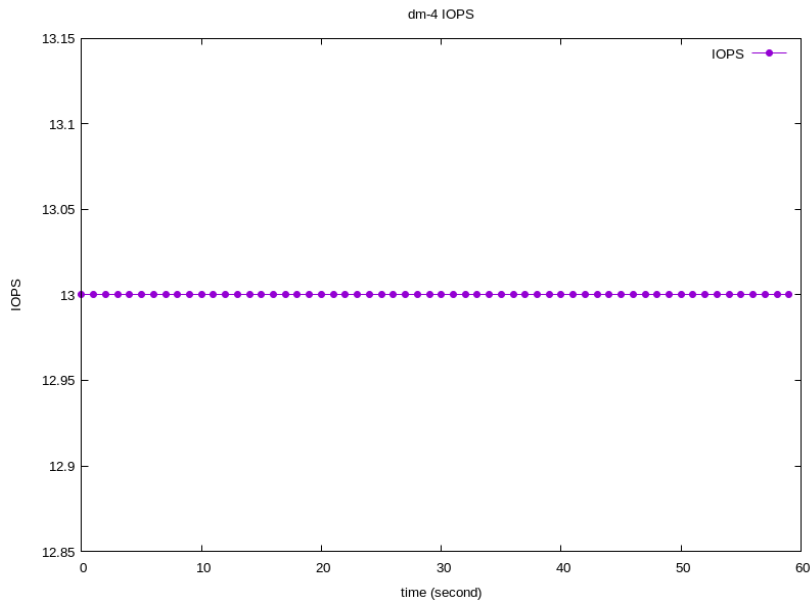
Active Requests At Q Information

DEV Avg Reqs @ Q

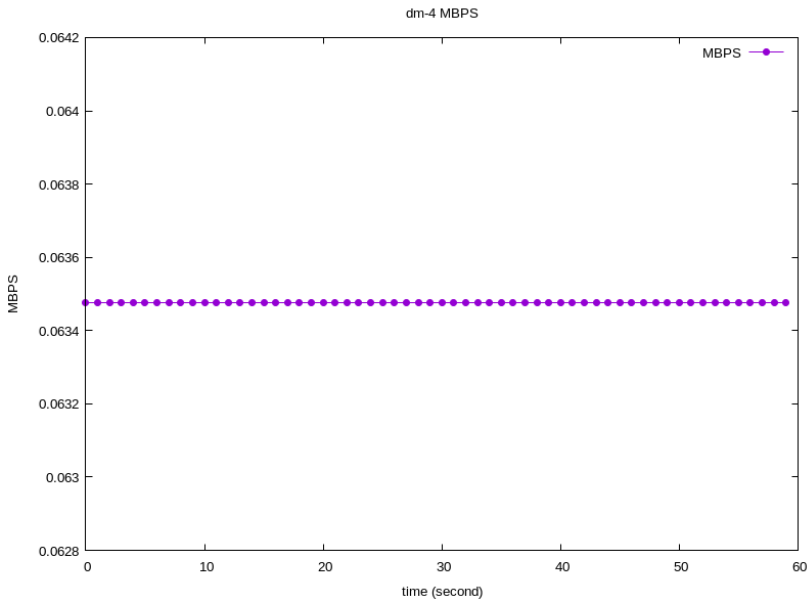
I/O Active Period Information

DEV	# Live	Avg. Act	Avg. !Act	% Live
(253, 4)	776	0.000356498	0.076360835	0.47
Total Sys	776	0.000356498	0.076360835	0.47

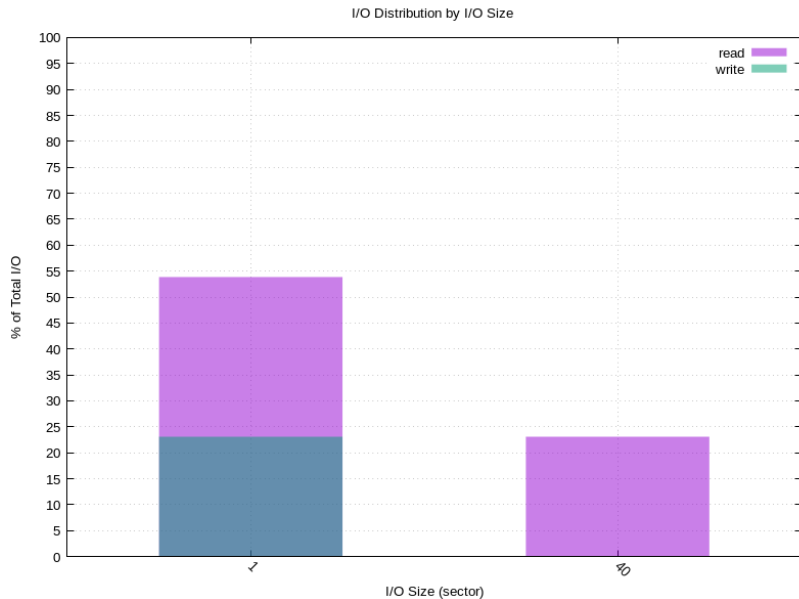
dm-4 IOPS



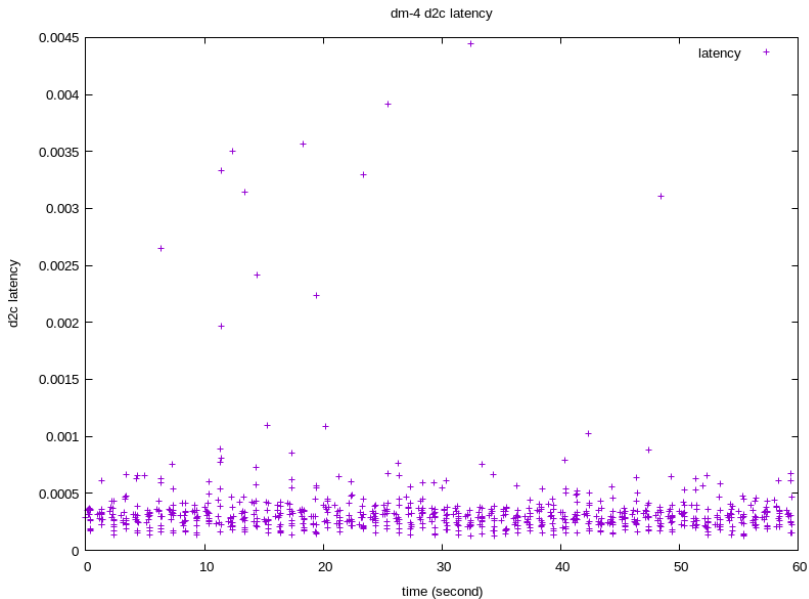
dm-4 MBPS



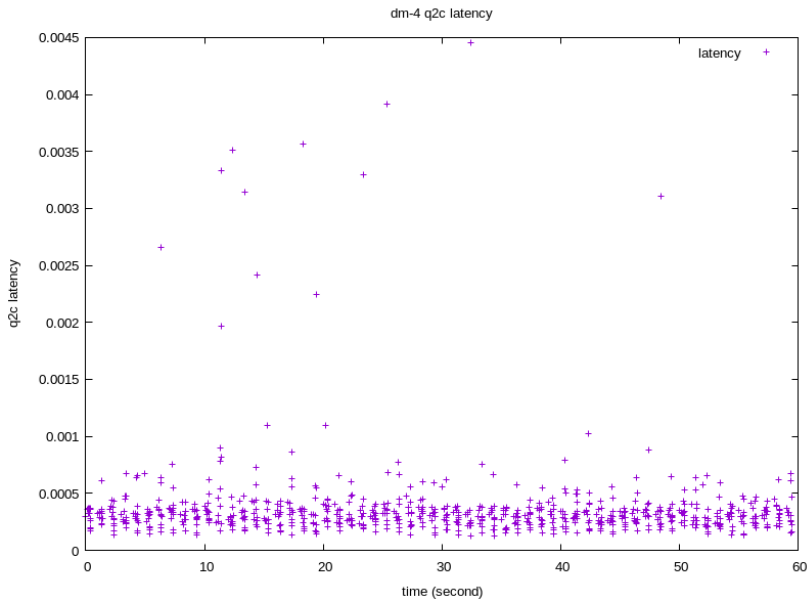
dm-4 # IO SIZE Histogram



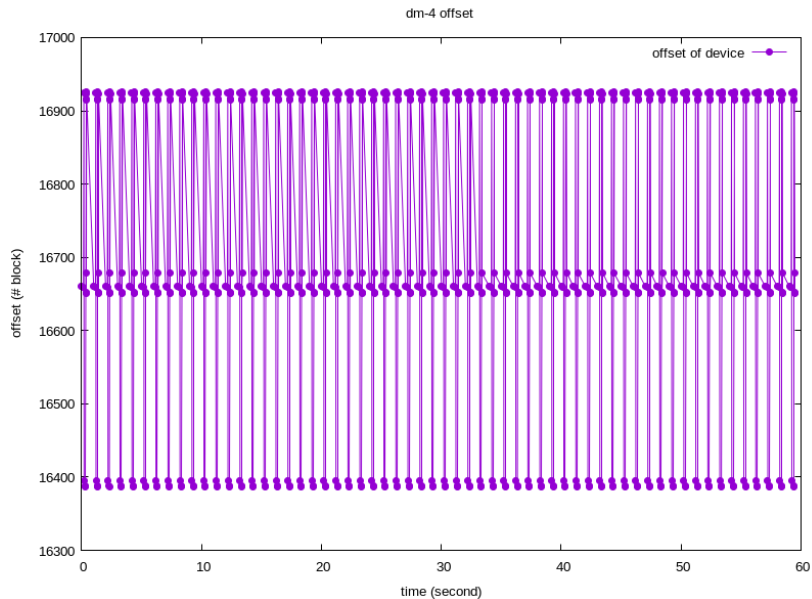
dm-4 D2C Latency Distribution



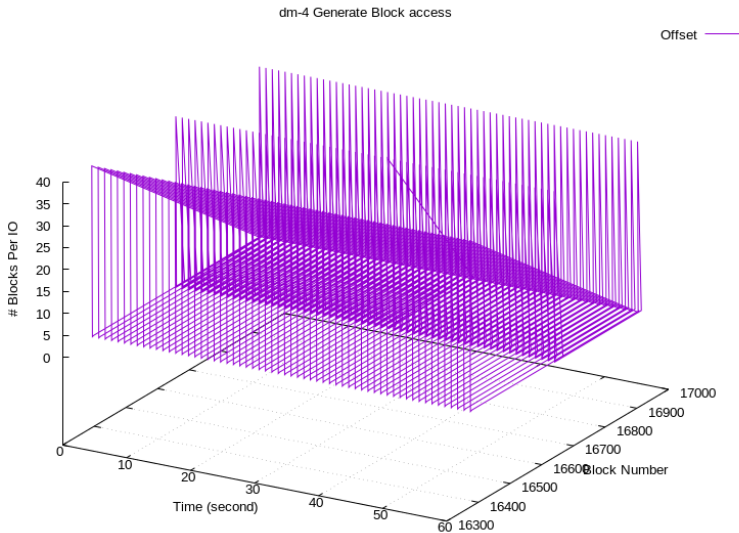
dm-4 Q2C Latency Distribution



Offset Pattern 2D



Offset Pattern 3D



dm-4 # of seeks

