

```
In [51]: import pandas as pd

In [52]: import numpy as np

In [53]: import matplotlib.pyplot as plt

In [54]: pd.set_option('display.max_columns', None)

In [55]: dataset = pd.read_csv('TB-Burden-Country (4).csv')

In [56]: dataset
```

Out[56]:

	Country or territory name	ISO 2-character country/territory code	ISO 3-character country/territory code	ISO numeric country/territory code	Region	Year	Estimated total population number	Estimated prevalence of TB (all forms) per 100 000 population	Estimated prevalence of TB (all forms) per 100 000 population, low bound	Estimated prevalence of TB (all forms) per 100 000 population, high bound	Estimated prevalence of TB (all forms)
0	Afghanistan	AF	AFG	4	EMR	1990	11731193	306.0	156.0	506.0	36000.0
1	Afghanistan	AF	AFG	4	EMR	1991	12612043	343.0	178.0	562.0	43000.0
2	Afghanistan	AF	AFG	4	EMR	1992	13811876	371.0	189.0	614.0	51000.0
3	Afghanistan	AF	AFG	4	EMR	1993	15175325	392.0	194.0	657.0	59000.0
4	Afghanistan	AF	AFG	4	EMR	1994	16485018	410.0	198.0	697.0	68000.0
...	...	...	...	...	...	...	...	...	...	...	...
5115	Zimbabwe	ZW	ZWE	716	AFR	2009	12888918	449.0	258.0	692.0	58000.0
5116	Zimbabwe	ZW	ZWE	716	AFR	2010	13076978	415.0	239.0	639.0	54000.0
5117	Zimbabwe	ZW	ZWE	716	AFR	2011	13358738	417.0	241.0	639.0	56000.0
5118	Zimbabwe	ZW	ZWE	716	AFR	2012	13724317	425.0	245.0	654.0	58000.0
5119	Zimbabwe	ZW	ZWE	716	AFR	2013	14149648	409.0	235.0	630.0	58000.0

5120 rows × 47 columns

# VISUALIZE DATA, IDENTIFY NUMBER OF ROWS AND COLUMNS

```
In [57]: dataset.shape

Out[57]: (5120, 47)
```

# IDENTIFYING NULL ROWS

```
In [58]: dataset.isnull().sum()

Out[58]: Country or territory name                                0
ISO 2-character country/territory code                        24
ISO 3-character country/territory code                        0
ISO numeric country/territory code                           0
Region                                                        0
Year                                                         0
Estimated total population number                           0
Estimated prevalence of TB (all forms) per 100 000 population 0
Estimated prevalence of TB (all forms) per 100 000 population, low bound 20
Estimated prevalence of TB (all forms) per 100 000 population, high bound 20
Estimated prevalence of TB (all forms)                       0
Estimated prevalence of TB (all forms), low bound            20
Estimated prevalence of TB (all forms), high bound           20
```

```

Method to derive prevalence estimates
Estimated mortality of TB cases (all forms, excluding HIV) per 100 000 population
Estimated mortality of TB cases (all forms, excluding HIV), per 100 000 population, low bound
Estimated mortality of TB cases (all forms, excluding HIV), per 100 000 population, high bound
Estimated number of deaths from TB (all forms, excluding HIV)
Estimated number of deaths from TB (all forms, excluding HIV), low bound
Estimated number of deaths from TB (all forms, excluding HIV), high bound
Estimated mortality of TB cases who are HIV-positive, per 100 000 population
Estimated mortality of TB cases who are HIV-positive, per 100 000 population, low bound
Estimated mortality of TB cases who are HIV-positive, per 100 000 population, high bound
Estimated number of deaths from TB in people who are HIV-positive
Estimated number of deaths from TB in people who are HIV-positive, low bound
Estimated number of deaths from TB in people who are HIV-positive, high bound
Method to derive mortality estimates
Estimated incidence (all forms) per 100 000 population
Estimated incidence (all forms) per 100 000 population, low bound
Estimated incidence (all forms) per 100 000 population, high bound
Estimated number of incident cases (all forms)
Estimated number of incident cases (all forms), low bound
Estimated number of incident cases (all forms), high bound
Method to derive incidence estimates
Estimated HIV in incident TB (percent)
Estimated HIV in incident TB (percent), low bound
Estimated HIV in incident TB (percent), high bound
Estimated incidence of TB cases who are HIV-positive per 100 000 population
Estimated incidence of TB cases who are HIV-positive per 100 000 population, low bound
Estimated incidence of TB cases who are HIV-positive per 100 000 population, high bound
Estimated incidence of TB cases who are HIV-positive
Estimated incidence of TB cases who are HIV-positive, low bound
Estimated incidence of TB cases who are HIV-positive, high bound
Method to derive TBHIV estimates
Case detection rate (all forms), percent
Case detection rate (all forms), percent, low bound
Case detection rate (all forms), percent, high bound
dtype: int64

```

## Dropping unnecessary columns

```
In [59]: dataset.drop(['ISO 2-character country/territory code', 'ISO 3-character country/territory code'], axis = 1, inplace=True)
```

```
In [241]: dataset
```

```
Out[241]:
```

	Country or territory name	ISO numeric country/territory code	Region	Year	Estimated total population number	Estimated prevalence of TB (all forms) per 100 000 population	Estimated prevalence of TB (all forms) per 100 000 population, low bound	Estimated prevalence of TB (all forms) per 100 000 population, high bound	Estimated prevalence of TB (all forms)	Estimated prevalence of TB (all forms), low bound	Estimated prevalence of TB (all forms), high bound	Estimated mortality of TB cases (all forms excluding HIV) per 100 000 population
0	Afghanistan	4	EMR	1990	11731193	306.0	156.0	506.0	36000.0	18000.0	59000.0	37
1	Afghanistan	4	EMR	1991	12612043	343.0	178.0	562.0	43000.0	22000.0	71000.0	46
2	Afghanistan	4	EMR	1992	13811876	371.0	189.0	614.0	51000.0	26000.0	85000.0	54
3	Afghanistan	4	EMR	1993	15175325	392.0	194.0	657.0	59000.0	30000.0	100000.0	60
4	Afghanistan	4	EMR	1994	16485018	410.0	198.0	697.0	68000.0	33000.0	110000.0	65
...	...	...	...	...	...	...	...	...	...	...	...	...
5115	Zimbabwe	716	AFR	2009	12888918	449.0	258.0	692.0	58000.0	33000.0	89000.0	39
5116	Zimbabwe	716	AFR	2010	13076978	415.0	239.0	639.0	54000.0	31000.0	84000.0	36
5117	Zimbabwe	716	AFR	2011	13358738	417.0	241.0	639.0	56000.0	32000.0	85000.0	38
5118	Zimbabwe	716	AFR	2012	13724317	425.0	245.0	654.0	58000.0	34000.0	90000.0	41
5119	Zimbabwe	716	AFR	2013	14149648	409.0	235.0	630.0	58000.0	33000.0	89000.0	40

5120 rows × 42 columns

```
In [61]: dataset.drop(['Method to derive prevalence estimates', 'Method to derive mortality estimates', 'Method to derive TBHIV estimates'], axis = 1, inplace=True)
```

```
In [62]: dataset
```

Out [62]:

	Country or territory name	ISO numeric country/territory code	Region	Year	Estimated total population number	Estimated prevalence of TB (all forms) per 100 000 population	Estimated prevalence of TB (all forms) per 100 000 population, low bound	Estimated prevalence of TB (all forms) per 100 000 population, high bound	Estimated prevalence of TB (all forms)	Estimated prevalence of TB (all forms), low bound	Estimated prevalence of TB (all forms), high bound	Estimated mortality of TB cases (excluding HIV) per 100 000 population
0	Afghanistan	4	EMR	1990	11731193	306.0	156.0	506.0	36000.0	18000.0	59000.0	37
1	Afghanistan	4	EMR	1991	12612043	343.0	178.0	562.0	43000.0	22000.0	71000.0	46
2	Afghanistan	4	EMR	1992	13811876	371.0	189.0	614.0	51000.0	26000.0	85000.0	54
3	Afghanistan	4	EMR	1993	15175325	392.0	194.0	657.0	59000.0	30000.0	100000.0	60
4	Afghanistan	4	EMR	1994	16485018	410.0	198.0	697.0	68000.0	33000.0	110000.0	65
...	...	...	...	...	...	...	...	...	...	...	...	...
5115	Zimbabwe	716	AFR	2009	12888918	449.0	258.0	692.0	58000.0	33000.0	89000.0	39
5116	Zimbabwe	716	AFR	2010	13076978	415.0	239.0	639.0	54000.0	31000.0	84000.0	36
5117	Zimbabwe	716	AFR	2011	13358738	417.0	241.0	639.0	56000.0	32000.0	85000.0	38
5118	Zimbabwe	716	AFR	2012	13724317	425.0	245.0	654.0	58000.0	34000.0	90000.0	41
5119	Zimbabwe	716	AFR	2013	14149648	409.0	235.0	630.0	58000.0	33000.0	89000.0	40

5120 rows × 42 columns



## FILLING NA ROWS USING THE INTERPOLATE FUNCTION


```
In [242]: dataset_fillna = dataset.interpolate()
```

```
In [243]: dataset_fillna
```

Out [243]:

	Country or territory name	ISO numeric country/territory code	Region	Year	Estimated total population number	Estimated prevalence of TB (all forms) per 100 000 population	Estimated prevalence of TB (all forms) per 100 000 population, low bound	Estimated prevalence of TB (all forms) per 100 000 population, high bound	Estimated prevalence of TB (all forms)	Estimated prevalence of TB (all forms), low bound	Estimated prevalence of TB (all forms), high bound	Estimated mortality of TB cases (excluding HIV) per 100 000 population
0	Afghanistan	4	EMR	1990	11731193	306.0	156.0	506.0	36000.0	18000.0	59000.0	37
1	Afghanistan	4	EMR	1991	12612043	343.0	178.0	562.0	43000.0	22000.0	71000.0	46
2	Afghanistan	4	EMR	1992	13811876	371.0	189.0	614.0	51000.0	26000.0	85000.0	54
3	Afghanistan	4	EMR	1993	15175325	392.0	194.0	657.0	59000.0	30000.0	100000.0	60
4	Afghanistan	4	EMR	1994	16485018	410.0	198.0	697.0	68000.0	33000.0	110000.0	65
...	...	...	...	...	...	...	...	...	...	...	...	...
5115	Zimbabwe	716	AFR	2009	12888918	449.0	258.0	692.0	58000.0	33000.0	89000.0	39
5116	Zimbabwe	716	AFR	2010	13076978	415.0	239.0	639.0	54000.0	31000.0	84000.0	36
5117	Zimbabwe	716	AFR	2011	13358738	417.0	241.0	639.0	56000.0	32000.0	85000.0	38
5118	Zimbabwe	716	AFR	2012	13724317	425.0	245.0	654.0	58000.0	34000.0	90000.0	41
5119	Zimbabwe	716	AFR	2013	14149648	409.0	235.0	630.0	58000.0	33000.0	89000.0	40

5120 rows × 42 columns



```
In [65]: dataset.isnull().sum()
```

Country or territory name	0
ISO numeric country/territory code	0
Region	0
Year	0
Estimated total population number	0
Estimated prevalence of TB (all forms) per 100 000 population	0
Estimated prevalence of TB (all forms) per 100 000 population, low bound	20

Estimated prevalence of TB (all forms) per 100 000 population, high bound	20
Estimated prevalence of TB (all forms)	0
Estimated prevalence of TB (all forms), low bound	20
Estimated prevalence of TB (all forms), high bound	20
Estimated mortality of TB cases (all forms, excluding HIV) per 100 000 population	0
Estimated mortality of TB cases (all forms, excluding HIV), per 100 000 population, low bound	0
Estimated mortality of TB cases (all forms, excluding HIV), per 100 000 population, high bound	0
Estimated number of deaths from TB (all forms, excluding HIV)	0
Estimated number of deaths from TB (all forms, excluding HIV), low bound	0
Estimated number of deaths from TB (all forms, excluding HIV), high bound	0
Estimated mortality of TB cases who are HIV-positive, per 100 000 population	0
Estimated mortality of TB cases who are HIV-positive, per 100 000 population, low bound	1942
Estimated mortality of TB cases who are HIV-positive, per 100 000 population, high bound	1942
Estimated number of deaths from TB in people who are HIV-positive	0
Estimated number of deaths from TB in people who are HIV-positive, low bound	1942
Estimated number of deaths from TB in people who are HIV-positive, high bound	1942
Estimated incidence (all forms) per 100 000 population	0
Estimated incidence (all forms) per 100 000 population, low bound	94
Estimated incidence (all forms) per 100 000 population, high bound	94
Estimated number of incident cases (all forms)	0
Estimated number of incident cases (all forms), low bound	94
Estimated number of incident cases (all forms), high bound	94
Method to derive incidence estimates	2133
Estimated HIV in incident TB (percent)	1475
Estimated HIV in incident TB (percent), low bound	1478
Estimated HIV in incident TB (percent), high bound	1478
Estimated incidence of TB cases who are HIV-positive per 100 000 population	1475
Estimated incidence of TB cases who are HIV-positive per 100 000 population, low bound	1478
Estimated incidence of TB cases who are HIV-positive per 100 000 population, high bound	1478
Estimated incidence of TB cases who are HIV-positive	1475
Estimated incidence of TB cases who are HIV-positive, low bound	1478
Estimated incidence of TB cases who are HIV-positive, high bound	1478
Case detection rate (all forms), percent	449
Case detection rate (all forms), percent, low bound	449
Case detection rate (all forms), percent, high bound	449

dtype: int64

## CONFIRMING THAT THERE ARE NO MORE MISSING VALUES OR NA VALUES IN IMPORTANT COLUMNS

```
In [66]: dataset_fillna.isnull().sum()
```

Country or territory name	0
ISO numeric country/territory code	0
Region	0
Year	0
Estimated total population number	0
Estimated prevalence of TB (all forms) per 100 000 population	0
Estimated prevalence of TB (all forms) per 100 000 population, low bound	0
Estimated prevalence of TB (all forms) per 100 000 population, high bound	0
Estimated prevalence of TB (all forms)	0
Estimated prevalence of TB (all forms), low bound	0
Estimated prevalence of TB (all forms), high bound	0
Estimated mortality of TB cases (all forms, excluding HIV) per 100 000 population	0
Estimated mortality of TB cases (all forms, excluding HIV), per 100 000 population, low bound	0
Estimated mortality of TB cases (all forms, excluding HIV), per 100 000 population, high bound	0
Estimated number of deaths from TB (all forms, excluding HIV)	0
Estimated number of deaths from TB (all forms, excluding HIV), low bound	0
Estimated number of deaths from TB (all forms, excluding HIV), high bound	0
Estimated mortality of TB cases who are HIV-positive, per 100 000 population	0
Estimated mortality of TB cases who are HIV-positive, per 100 000 population, low bound	0
Estimated mortality of TB cases who are HIV-positive, per 100 000 population, high bound	0
Estimated number of deaths from TB in people who are HIV-positive	0
Estimated number of deaths from TB in people who are HIV-positive, low bound	0
Estimated number of deaths from TB in people who are HIV-positive, high bound	0
Estimated incidence (all forms) per 100 000 population	0
Estimated incidence (all forms) per 100 000 population, low bound	0
Estimated incidence (all forms) per 100 000 population, high bound	0
Estimated number of incident cases (all forms)	0
Estimated number of incident cases (all forms), low bound	0
Estimated number of incident cases (all forms), high bound	0
Method to derive incidence estimates	2133
Estimated HIV in incident TB (percent)	0
Estimated HIV in incident TB (percent), low bound	0
Estimated HIV in incident TB (percent), high bound	0
Estimated incidence of TB cases who are HIV-positive per 100 000 population	0
Estimated incidence of TB cases who are HIV-positive per 100 000 population, low bound	0
Estimated incidence of TB cases who are HIV-positive per 100 000 population, high bound	0
Estimated incidence of TB cases who are HIV-positive	0
Estimated incidence of TB cases who are HIV-positive, low bound	0
Estimated incidence of TB cases who are HIV-positive, high bound	0
Case detection rate (all forms), percent	0

```
Case detection rate (all forms), percent, low bound 0
Case detection rate (all forms), percent, high bound 0
dtype: int64
```

## Dropping the last column which has 2133 missing values which isnt needed

```
In [256... dataset_fillna.drop(['Method to derive incidence estimates'], axis = 1, inplace = True)
```

```
In [257... dataset_fillna.isnull().sum()
```

```
Out[257... Country or territory name 0
ISO numeric country/territory code 0
Region 0
Year 0
Estimated total population number 0
Estimated prevalence of TB (all forms) per 100 000 population 0
Estimated prevalence of TB (all forms) per 100 000 population, low bound 0
Estimated prevalence of TB (all forms) per 100 000 population, high bound 0
Estimated prevalence of TB (all forms) 0
Estimated prevalence of TB (all forms), low bound 0
Estimated prevalence of TB (all forms), high bound 0
Estimated mortality of TB cases (all forms, excluding HIV) per 100 000 population 0
Estimated mortality of TB cases (all forms, excluding HIV), per 100 000 population, low bound 0
Estimated mortality of TB cases (all forms, excluding HIV), per 100 000 population, high bound 0
Estimated number of deaths from TB (all forms, excluding HIV) 0
Estimated number of deaths from TB (all forms, excluding HIV), low bound 0
Estimated number of deaths from TB (all forms, excluding HIV), high bound 0
Estimated mortality of TB cases who are HIV-positive, per 100 000 population 0
Estimated mortality of TB cases who are HIV-positive, per 100 000 population, low bound 0
Estimated mortality of TB cases who are HIV-positive, per 100 000 population, high bound 0
Estimated number of deaths from TB in people who are HIV-positive 0
Estimated number of deaths from TB in people who are HIV-positive, low bound 0
Estimated number of deaths from TB in people who are HIV-positive, high bound 0
Estimated incidence (all forms) per 100 000 population 0
Estimated incidence (all forms) per 100 000 population, low bound 0
Estimated incidence (all forms) per 100 000 population, high bound 0
Estimated number of incident cases (all forms) 0
Estimated number of incident cases (all forms), low bound 0
Estimated number of incident cases (all forms), high bound 0
Estimated HIV in incident TB (percent) 0
Estimated HIV in incident TB (percent), low bound 0
Estimated HIV in incident TB (percent), high bound 0
Estimated incidence of TB cases who are HIV-positive per 100 000 population 0
Estimated incidence of TB cases who are HIV-positive per 100 000 population, low bound 0
Estimated incidence of TB cases who are HIV-positive per 100 000 population, high bound 0
Estimated incidence of TB cases who are HIV-positive 0
Estimated incidence of TB cases who are HIV-positive, low bound 0
Estimated incidence of TB cases who are HIV-positive, high bound 0
Case detection rate (all forms), percent 0
Case detection rate (all forms), percent, low bound 0
Case detection rate (all forms), percent, high bound 0
dtype: int64
```

```
In [258... dataset_fillna
```

```
Out[258... Country or territory name ISO numeric country/territory code Region Year Estimated total population number Estimated prevalence of TB (all forms) per 100 000 population Estimated prevalence of TB (all forms) per 100 000 population, low bound Estimated prevalence of TB (all forms) per 100 000 population, high bound Estimated prevalence of TB (all forms), low bound Estimated prevalence of TB (all forms), high bound Estimated mortality of TB cases (all forms) per 100 000 population, low bound Estimated mortality of TB cases (all forms) per 100 000 population, high bound
```

	Country or territory name	ISO numeric country/territory code	Region	Year	Estimated total population number	Estimated prevalence of TB (all forms) per 100 000 population	Estimated prevalence of TB (all forms) per 100 000 population, low bound	Estimated prevalence of TB (all forms) per 100 000 population, high bound	Estimated prevalence of TB (all forms), low bound	Estimated prevalence of TB (all forms), high bound	Estimated mortality of TB cases (all forms) per 100 000 population, low bound	Estimated mortality of TB cases (all forms) per 100 000 population, high bound
0	Afghanistan	4	EMR	1990	11731193	306.0	156.0	506.0	36000.0	18000.0	59000.0	37
1	Afghanistan	4	EMR	1991	12612043	343.0	178.0	562.0	43000.0	22000.0	71000.0	46
2	Afghanistan	4	EMR	1992	13811876	371.0	189.0	614.0	51000.0	26000.0	85000.0	54
3	Afghanistan	4	EMR	1993	15175325	392.0	194.0	657.0	59000.0	30000.0	100000.0	60
4	Afghanistan	4	EMR	1994	16485018	410.0	198.0	697.0	68000.0	33000.0	110000.0	65
...	...	...	...	...	...	...	...	...	...	...	...	...
5115	Zimbabwe	716	AFR	2009	12888918	449.0	258.0	692.0	58000.0	33000.0	89000.0	39

5120 rows x 41 columns

For this dataset I want to concentrate on the EMR region

Out[141]:

[illegible]

5031	and Gaza Strip	275	EMR	1997	2851993	12.0	7.3	36.0	350.0	210.0	1000.0	1.20
5032	West Bank and Gaza Strip	275	EMR	1998	2980563	13.0	11.0	60.0	400.0	330.0	1800.0	0.85
5033	West Bank and Gaza Strip	275	EMR	1999	3099951	14.0	8.6	46.0	430.0	270.0	1400.0	0.55
5034	West Bank and Gaza Strip	275	EMR	2000	3204572	14.0	8.7	46.0	440.0	280.0	1500.0	0.61
5035	West Bank and Gaza Strip	275	EMR	2001	3291620	13.0	8.1	43.0	420.0	270.0	1400.0	0.27
5036	West Bank and Gaza Strip	275	EMR	2002	3363542	12.0	7.3	38.0	390.0	250.0	1300.0	0.45
5037	West Bank and Gaza Strip	275	EMR	2003	3426549	10.0	7.3	38.0	360.0	250.0	1300.0	0.40
5038	West Bank and Gaza Strip	275	EMR	2004	3489743	9.1	6.9	36.0	320.0	240.0	1300.0	0.24
5039	West Bank and Gaza Strip	275	EMR	2005	3559856	8.0	5.5	28.0	280.0	190.0	1000.0	0.37
5040	West Bank and Gaza Strip	275	EMR	2006	3638829	7.4	4.9	25.0	270.0	180.0	920.0	0.28
5041	West Bank and Gaza Strip	275	EMR	2007	3725076	7.2	5.5	29.0	270.0	210.0	1100.0	0.40
5042	West Bank and Gaza Strip	275	EMR	2008	3817551	7.2	4.4	23.0	280.0	170.0	870.0	0.21
5043	West Bank and Gaza Strip	275	EMR	2009	3914035	7.4	4.6	24.0	290.0	180.0	950.0	0.20
5044	West Bank and Gaza Strip	275	EMR	2010	4012880	7.5	4.5	23.0	300.0	180.0	940.0	0.24
5045	West Bank and Gaza Strip	275	EMR	2011	4114199	7.6	5.3	29.0	310.0	220.0	1200.0	0.20
5046	West Bank and Gaza Strip	275	EMR	2012	4218771	7.5	6.4	35.0	320.0	270.0	1500.0	0.21
5047	West Bank and Gaza Strip	275	EMR	2013	4326295	7.1	3.9	20.0	310.0	170.0	860.0	0.21
5048	Yemen	887	EMR	1990	11790249	274.0	132.0	466.0	32000.0	16000.0	55000.0	36.00
5049	Yemen	887	EMR	1991	12384543	259.0	131.0	430.0	32000.0	16000.0	53000.0	33.00

5050	Yemen	887	EMR	1992	13040955	249.0	129.0	407.0	32000.0	17000.0	53000.0	31.00
5051	Yemen	887	EMR	1993	13726827	241.0	127.0	391.0	33000.0	17000.0	54000.0	29.00
5052	Yemen	887	EMR	1994	14396720	234.0	123.0	379.0	34000.0	18000.0	55000.0	27.00
5053	Yemen	887	EMR	1995	15018201	227.0	119.0	370.0	34000.0	18000.0	56000.0	26.00
5054	Yemen	887	EMR	1996	15578640	220.0	115.0	359.0	34000.0	18000.0	56000.0	25.00
5055	Yemen	887	EMR	1997	16088019	213.0	111.0	348.0	34000.0	18000.0	56000.0	23.00
5056	Yemen	887	EMR	1998	16564235	205.0	107.0	334.0	34000.0	18000.0	55000.0	22.00
5057	Yemen	887	EMR	1999	17035531	197.0	103.0	320.0	34000.0	18000.0	55000.0	21.00
5058	Yemen	887	EMR	2000	17522537	188.0	99.0	306.0	33000.0	17000.0	54000.0	21.00
5059	Yemen	887	EMR	2001	18029989	178.0	93.0	289.0	32000.0	17000.0	52000.0	20.00
5060	Yemen	887	EMR	2002	18551068	167.0	88.0	271.0	31000.0	16000.0	50000.0	19.00
5061	Yemen	887	EMR	2003	19081306	156.0	83.0	253.0	30000.0	16000.0	48000.0	18.00
5062	Yemen	887	EMR	2004	19612696	145.0	76.0	235.0	28000.0	15000.0	46000.0	17.00
5063	Yemen	887	EMR	2005	20139661	132.0	70.0	214.0	27000.0	14000.0	43000.0	16.00
5064	Yemen	887	EMR	2006	20661714	120.0	63.0	195.0	25000.0	13000.0	40000.0	14.00
5065	Yemen	887	EMR	2007	21182162	108.0	57.0	175.0	23000.0	12000.0	37000.0	12.00
5066	Yemen	887	EMR	2008	21703571	96.0	50.0	156.0	21000.0	11000.0	34000.0	10.00
5067	Yemen	887	EMR	2009	22229625	85.0	44.0	140.0	19000.0	9700.0	31000.0	8.40
5068	Yemen	887	EMR	2010	22763008	76.0	38.0	128.0	17000.0	8600.0	29000.0	6.90
5069	Yemen	887	EMR	2011	23304206	70.0	33.0	119.0	16000.0	7800.0	28000.0	5.80
5070	Yemen	887	EMR	2012	23852409	64.0	29.0	114.0	15000.0	6900.0	27000.0	4.80
5071	Yemen	887	EMR	2013	24407381	60.0	24.0	112.0	15000.0	5800.0	27000.0	4.10

In [97]: Country\_Group\_EMR['Estimated prevalence of TB (all forms) per 100 000 population']

Out[97]: 0 306.0  
1 343.0  
2 371.0  
3 392.0  
4 410.0  
...  
5067 85.0  
5068 76.0  
5069 70.0  
5070 64.0  
5071 60.0  
Name: Estimated prevalence of TB (all forms) per 100 000 population, Length: 528, dtype: float64

In [129... Each\_Region = Country\_group['Estimated prevalence of TB (all forms) per 100 000 population'].sum()

In [130... Each\_Region

Out[130... Region  
AFR 410334.00  
AMR 67836.18  
EMR 80586.90  
EUR 125238.65  
SEA 102723.00  
WPR 208538.10  
Name: Estimated prevalence of TB (all forms) per 100 000 population, dtype: float64

In [133... Country\_Group\_EMR['Estimated prevalence of TB (all forms) per 100 000 population'].max()

Out[133... 1015.0

In [136... Country\_Group\_EMR['Estimated prevalence of TB (all forms) per 100 000 population'] == 1015.0

Out[136... 0 False  
1 False  
2 False



3 False  
4 False  
...  
5067 False  
5068 False  
5069 False  
5070 False  
5071 False  
Name: Estimated prevalence of TB (all forms) per 100 000 population, Length: 528, dtype: bool

```
In [138]: Country_Group_EMR.sort_values(by = ['Estimated prevalence of TB (all forms) per 100 000 population'], ascending =
```

Out[138]:

	Country or territory name	ISO numeric country/territory code	Region	Year	Estimated total population number	Estimated prevalence of TB (all forms) per 100 000 population	Estimated prevalence of TB (all forms) per 100 000 population, low bound	Estimated prevalence of TB (all forms) per 100 000 population, high bound	Estimated prevalence of TB (all forms)	Estimated prevalence of TB (all forms), low bound	Estimated prevalence of TB (all forms), high bound	Estimated mortality of TB cases (all forms, excluding HIV) per 100 000 population
4783	United Arab Emirates	784	EMR	2013	9346129	2.7	1.3	4.7	260.0	120.0	440.0	0.69
4782	United Arab Emirates	784	EMR	2012	9205651	2.8	1.3	4.8	250.0	120.0	440.0	0.69
4781	United Arab Emirates	784	EMR	2011	8925096	4.3	1.9	7.6	380.0	170.0	680.0	0.69
4778	United Arab Emirates	784	EMR	2008	6798635	5.2	2.3	9.3	350.0	150.0	630.0	0.76
4779	United Arab Emirates	784	EMR	2009	7718319	6.0	2.5	11.0	460.0	190.0	840.0	0.62
...	...	...	...	...	...	...	...	...	...	...	...	...
1397	Djibouti	262	EMR	2011	846646	897.0	469.0	1460.0	7600.0	4000.0	12000.0	86.00
1398	Djibouti	262	EMR	2012	859652	903.0	466.0	1480.0	7800.0	4000.0	13000.0	92.00
1399	Djibouti	262	EMR	2013	872932	906.0	468.0	1483.0	7900.0	4100.0	13000.0	100.00
1377	Djibouti	262	EMR	1991	612589	936.0	469.0	1559.0	5700.0	2900.0	9600.0	91.00
1376	Djibouti	262	EMR	1990	589924	1015.0	517.0	1676.0	6000.0	3100.0	9900.0	108.00

528 rows × 41 columns

For the region EMR, DJIBOUTI HAS THE HIGHEST RATE OF Estimated prevalence of TB (all forms) per 100 000 population AND THIS OCCURED IN YEAR 1990, the exact number is 1015 while United Arab Emirates had the lowest rate in EMR, 2.7 and this was in 2013.

```
In [244]: Djibouti = dataset_fillna['Country or territory name'] == 'Djibouti'
```

```
In [245]: Djibouti_trend = dataset_fillna[Djibouti]
```

```
In [246]: Djibouti_trend
```

Out[246]:

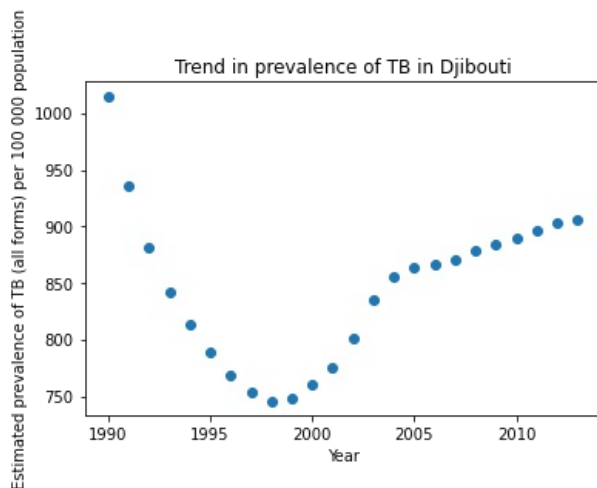
	Country or territory name	ISO numeric country/territory code	Region	Year	Estimated total population number	Estimated prevalence of TB (all forms) per 100 000 population	Estimated prevalence of TB (all forms) per 100 000 population, low bound	Estimated prevalence of TB (all forms) per 100 000 population, high bound	Estimated prevalence of TB (all forms)	Estimated prevalence of TB (all forms), low bound	Estimated prevalence of TB (all forms), high bound	Estimated mortality of TB cases (all forms, excluding HIV) per 100 000 population
--	---------------------------	------------------------------------	--------	------	-----------------------------------	---	--	---	--	---	--	---

							bound				population
1376	Djibouti	262	EMR	1990	589924	1015.0	517.0	1676.0	6000.0	3100.0	108.0
1377	Djibouti	262	EMR	1991	612589	936.0	469.0	1559.0	5700.0	2900.0	91.0
1378	Djibouti	262	EMR	1992	629373	882.0	428.0	1496.0	5600.0	2700.0	77.0
1379	Djibouti	262	EMR	1993	641900	842.0	392.0	1459.0	5400.0	2500.0	65.0
1380	Djibouti	262	EMR	1994	652793	813.0	362.0	1441.0	5300.0	2400.0	56.0
1381	Djibouti	262	EMR	1995	663999	789.0	340.0	1423.0	5200.0	2300.0	50.0
1382	Djibouti	262	EMR	1996	675891	768.0	319.0	1410.0	5200.0	2200.0	46.0
1383	Djibouti	262	EMR	1997	687897	754.0	311.0	1388.0	5200.0	2100.0	44.0
1384	Djibouti	262	EMR	1998	699922	746.0	310.0	1367.0	5200.0	2200.0	44.0
1385	Djibouti	262	EMR	1999	711652	748.0	323.0	1346.0	5300.0	2300.0	47.0
1386	Djibouti	262	EMR	2000	722887	761.0	343.0	1341.0	5500.0	2500.0	52.0
1387	Djibouti	262	EMR	2001	733732	776.0	365.0	1338.0	5700.0	2700.0	59.0
1388	Djibouti	262	EMR	2002	744434	801.0	398.0	1341.0	6000.0	3000.0	67.0
1389	Djibouti	262	EMR	2003	755085	835.0	434.0	1365.0	6300.0	3300.0	75.0
1390	Djibouti	262	EMR	2004	765776	855.0	449.0	1388.0	6500.0	3400.0	81.0
1391	Djibouti	262	EMR	2005	776585	864.0	458.0	1396.0	6700.0	3600.0	85.0
1392	Djibouti	262	EMR	2006	787544	867.0	458.0	1402.0	6800.0	3600.0	86.0
1393	Djibouti	262	EMR	2007	798690	871.0	460.0	1410.0	7000.0	3700.0	85.0
1394	Djibouti	262	EMR	2008	810100	879.0	466.0	1419.0	7100.0	3800.0	83.0
1395	Djibouti	262	EMR	2009	821865	884.0	465.0	1434.0	7300.0	3800.0	82.0
1396	Djibouti	262	EMR	2010	834036	890.0	469.0	1443.0	7400.0	3900.0	83.0
1397	Djibouti	262	EMR	2011	846646	897.0	469.0	1460.0	7600.0	4000.0	86.0
1398	Djibouti	262	EMR	2012	859652	903.0	466.0	1480.0	7800.0	4000.0	92.0
1399	Djibouti	262	EMR	2013	872932	906.0	468.0	1483.0	7900.0	4100.0	100.0

Let's plot a graph identifying the Estimated prevalence of TB (all forms) per 100 000 population trend in DJIBOUTI

In [187...

```
x = Djibouti_trend['Year']
y = Djibouti_trend['Estimated prevalence of TB (all forms) per 100 000 population']
plt.xlabel('Year')
plt.ylabel('Estimated prevalence of TB (all forms) per 100 000 population')
plt.title('Trend in prevalence of TB in Djibouti')
plt.plot(x,y, 'o')
plt.show()
```

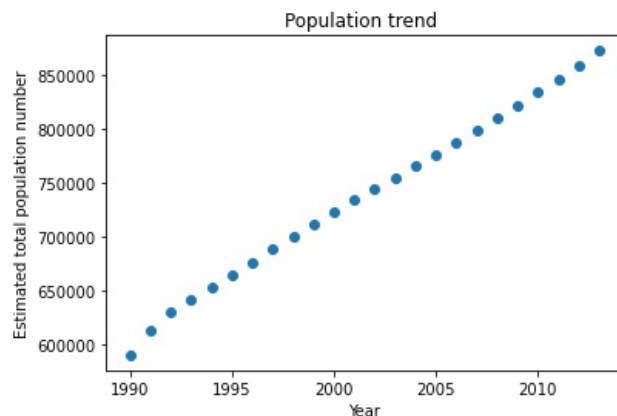


Inference for DJIBOUTI: Estimated prevalence of TB (all forms) per 100 000 population dropped drastically between 1990 and 2001 but

from 2002 there has been a gradual increase again.

## LET'S CHECK THE TREND FOR POPLULATION INCREASE OR DECREASE IN DJIBOUTI BETWEEN 1990 AND 2013

```
In [185... x = Djibouti_trend['Year']
y = Djibouti_trend['Estimated total population number']
plt.xlabel('Year')
plt.ylabel('Estimated total population number')
plt.title('Population trend ')
plt.plot(x,y, 'o')
plt.show()
```

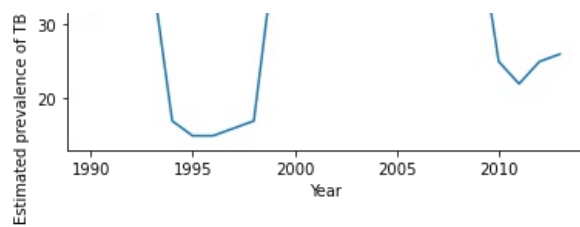


Let's plot the trends for some other countries in the EMR region

```
In [197... Country Group EMR['Country or territory name'].sum()
```

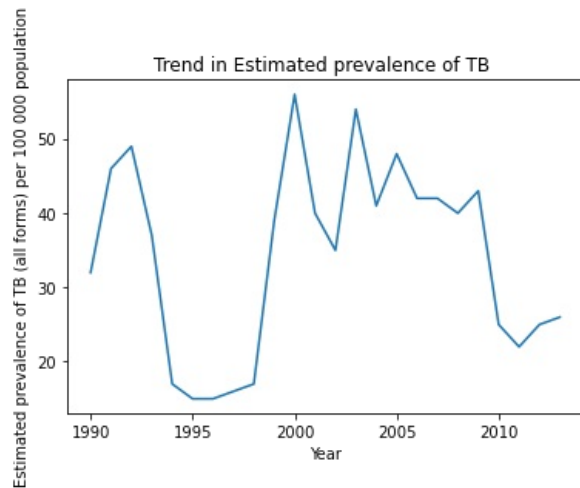
[illegible]





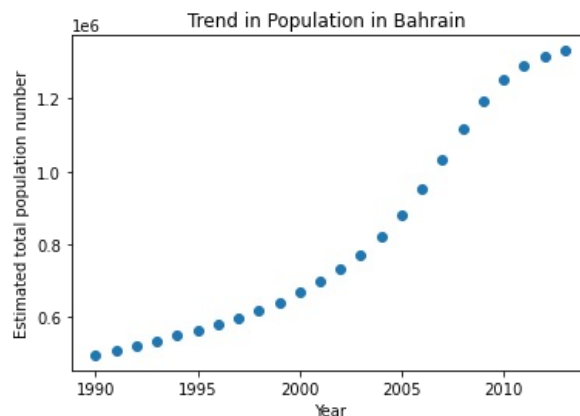
In [214...

```
x = Bahrain_trend['Year']
y = Bahrain_trend['Estimated prevalence of TB (all forms) per 100 000 population']
plt.xlabel('Year')
plt.ylabel('Estimated prevalence of TB (all forms) per 100 000 population')
plt.title('Trend in Estimated prevalence of TB ')
plt.plot(x,y)
plt.show()
```



In [262...

```
x = Bahrain_trend['Year']
y = Bahrain_trend['Estimated total population number']
plt.xlabel('Year')
plt.ylabel('Estimated total population number')
plt.title('Trend in Population in Bahrain ')
plt.plot(x,y, 'o')
plt.show()
```



In [263...

```
United_Arab = dataset_fillna['Country or territory name'] == 'United Arab Emirates'
```

In [225...

```
United_Arab_Trends = dataset_fillna[United_Arab]
```

In [226...

```
United_Arab_Trends
```

Out[226...

Country or territory name	ISO numeric country/territory code	Region	Year	Estimated total population number	Estimated prevalence of TB (all forms) per 100 000	Estimated prevalence of TB (all forms) per 100 000	Estimated prevalence of TB (all forms) per 100 000 population,	Estimated prevalence of TB (all forms)	Estimated prevalence of TB (all forms), high	Estimated mortality of TB cases (all forms, excluding
------------------------------------	--	--------	------	--	--	--	---	---	--	--

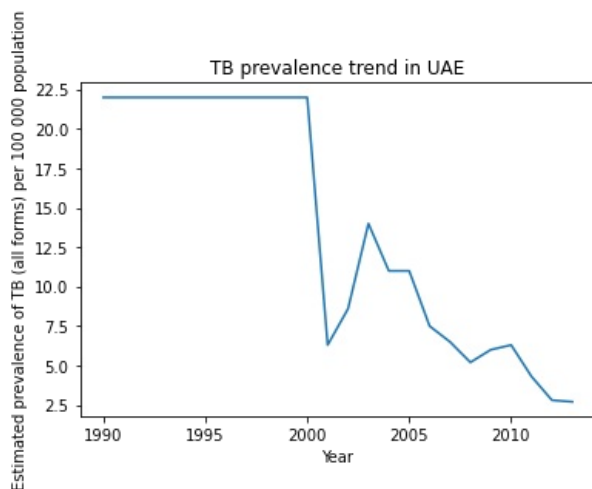
					population	population, low bound		high bound	low bound		bound	HIV) per 100 000 population
4760	United Arab Emirates	784	EMR	1990	1806498	22.0	9.9	38.0	390.0	180.0	680.0	0.69
4761	United Arab Emirates	784	EMR	1991	1908002	22.0	9.8	38.0	410.0	190.0	720.0	0.69
4762	United Arab Emirates	784	EMR	1992	2012977	22.0	9.8	38.0	430.0	200.0	760.0	0.69
4763	United Arab Emirates	784	EMR	1993	2121143	22.0	9.9	38.0	460.0	210.0	800.0	0.69
4764	United Arab Emirates	784	EMR	1994	2232159	22.0	9.9	38.0	480.0	220.0	840.0	0.69
4765	United Arab Emirates	784	EMR	1995	2346305	22.0	9.9	38.0	510.0	230.0	890.0	0.69
4766	United Arab Emirates	784	EMR	1996	2470810	22.0	9.8	38.0	530.0	240.0	940.0	0.69
4767	United Arab Emirates	784	EMR	1997	2608993	22.0	9.8	38.0	560.0	260.0	990.0	0.69
4768	United Arab Emirates	784	EMR	1998	2753498	22.0	9.8	38.0	600.0	270.0	1000.0	0.69
4769	United Arab Emirates	784	EMR	1999	2893648	22.0	9.8	38.0	620.0	280.0	1100.0	0.69
4770	United Arab Emirates	784	EMR	2000	3026352	22.0	9.8	38.0	650.0	300.0	1100.0	0.69
4771	United Arab Emirates	784	EMR	2001	3132104	6.3	1.9	13.0	200.0	59.0	420.0	0.69
4772	United Arab Emirates	784	EMR	2002	3223969	8.6	4.1	15.0	280.0	130.0	470.0	0.69
4773	United Arab Emirates	784	EMR	2003	3369254	14.0	5.8	26.0	470.0	200.0	870.0	0.69
4774	United Arab Emirates	784	EMR	2004	3658658	11.0	4.2	20.0	390.0	160.0	740.0	0.69
4775	United Arab Emirates	784	EMR	2005	4148883	11.0	4.2	21.0	460.0	170.0	870.0	0.60
4776	United Arab Emirates	784	EMR	2006	4875639	7.5	3.1	14.0	360.0	150.0	670.0	1.00
4777	United Arab Emirates	784	EMR	2007	5797347	6.5	2.8	12.0	380.0	160.0	680.0	0.62
4778	United Arab Emirates	784	EMR	2008	6798635	5.2	2.3	9.3	350.0	150.0	630.0	0.76
4779	United Arab Emirates	784	EMR	2009	7718319	6.0	2.5	11.0	460.0	190.0	840.0	0.62
4780	United Arab Emirates	784	EMR	2010	8441537	6.3	2.6	11.0	530.0	220.0	970.0	0.50
4781	United Arab Emirates	784	EMR	2011	8925096	4.3	1.9	7.6	380.0	170.0	680.0	0.69
4782	United Arab Emirates	784	EMR	2012	9205651	2.8	1.3	4.8	250.0	120.0	440.0	0.69
4783	United Arab Emirates	784	EMR	2013	9346129	2.7	1.3	4.7	260.0	120.0	440.0	0.69

In [252...

```
x = United_Arab_Trends['Year']
y = United_Arab_Trends['Estimated prevalence of TB (all forms) per 100 000 population']
plt.xlabel('Year')
plt.ylabel('Estimated prevalence of TB (all forms) per 100 000 population')
plt.plot(x,y,)
plt.title('TB prevalence trend in UAE')
```

Out[252...

Text(0.5, 1.0, 'TB prevalence trend in UAE')



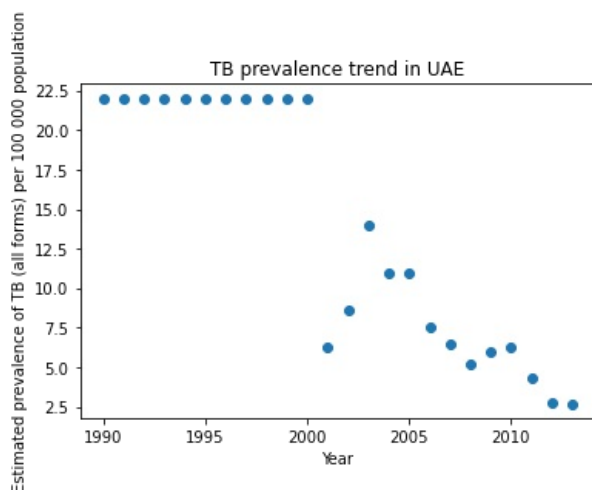
**INFERENCE FOR DUBAI:** Estimated prevalence of TB (all forms) per 100 000 population has dropped by 88.9% since 1990 even though the population has increased significantly since 1990.

In [239...

```
x = United_Arab_Trends['Year']
y = United_Arab_Trends['Estimated prevalence of TB (all forms) per 100 000 population']
plt.xlabel('Year')
plt.ylabel('Estimated prevalence of TB (all forms) per 100 000 population')
plt.plot(x,y,'o')
plt.title('TB prevalence trend in UAE')
plt.figure(figsize = (40,15))
```

Out[239...

&lt;Figure size 2880x1080 with 0 Axes&gt;



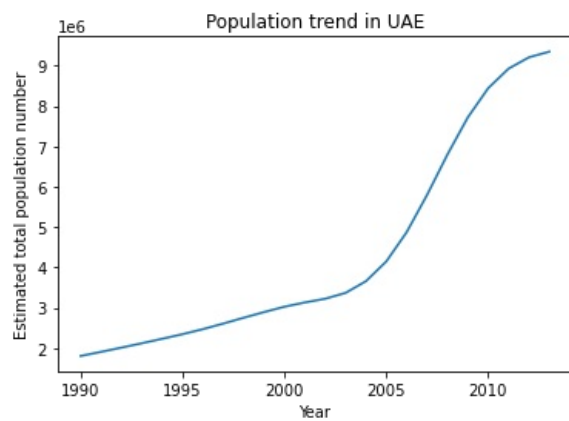
&lt;Figure size 2880x1080 with 0 Axes&gt;

In [255...

```
x = United_Arab_Trends['Year']
y = United_Arab_Trends['Estimated total population number']
plt.xlabel('Year')
plt.ylabel('Estimated total population number')
plt.plot(x,y,)
plt.title('Population trend in UAE')
plt.figure(figsize = (40,15))
```

Out[255...

&lt;Figure size 2880x1080 with 0 Axes&gt;



<Figure size 2880x1080 with 0 Axes>

```
In [288]: dataset_africa = Country_group.get_group('AFR')
```

```
In [289]: dataset_africa
```

```
Out[289]:
```

	Country or territory name	ISO numeric country/territory code	Region	Year	Estimated total population number	Estimated prevalence of TB (all forms) per 100 000 population	Estimated prevalence of TB (all forms) per 100 000 population, low bound	Estimated prevalence of TB (all forms) per 100 000 population, high bound	Estimated prevalence of TB (all forms)	Estimated prevalence of TB (all forms), low bound	Estimated prevalence of TB (all forms), high bound	Estimated mortality of cases for exclud HIV)   100 (populat
48	Algeria	12	AFR	1990	26239708	100.0	51.0	166.0	26000.0	13000.0	44000.0	11
49	Algeria	12	AFR	1991	26893663	99.0	51.0	164.0	27000.0	14000.0	44000.0	10
50	Algeria	12	AFR	1992	27535151	100.0	51.0	165.0	27000.0	14000.0	45000.0	10
51	Algeria	12	AFR	1993	28157560	102.0	52.0	170.0	29000.0	15000.0	48000.0	10
52	Algeria	12	AFR	1994	28752749	106.0	54.0	176.0	31000.0	16000.0	51000.0	11
53	Algeria	12	AFR	1995	29315463	110.0	56.0	182.0	32000.0	16000.0	53000.0	11
54	Algeria	12	AFR	1996	29845208	114.0	59.0	189.0	34000.0	17000.0	56000.0	12
55	Algeria	12	AFR	1997	30345466	119.0	61.0	195.0	36000.0	18000.0	59000.0	12
56	Algeria	12	AFR	1998	30820435	122.0	62.0	201.0	38000.0	19000.0	62000.0	13
57	Algeria	12	AFR	1999	31276295	126.0	64.0	207.0	39000.0	20000.0	65000.0	13
58	Algeria	12	AFR	2000	31719449	129.0	66.0	213.0	41000.0	21000.0	67000.0	13
59	Algeria	12	AFR	2001	32150198	132.0	67.0	217.0	42000.0	22000.0	70000.0	14
60	Algeria	12	AFR	2002	32572977	134.0	69.0	221.0	44000.0	22000.0	72000.0	14
61	Algeria	12	AFR	2003	33003442	136.0	70.0	224.0	45000.0	23000.0	74000.0	14
62	Algeria	12	AFR	2004	33461345	138.0	71.0	227.0	46000.0	24000.0	76000.0	14
63	Algeria	12	AFR	2005	33960903	139.0	71.0	229.0	47000.0	24000.0	78000.0	14
64	Algeria	12	AFR	2006	34507214	139.0	71.0	230.0	48000.0	25000.0	79000.0	14
65	Algeria	12	AFR	2007	35097043	140.0	71.0	231.0	49000.0	25000.0	81000.0	14
66	Algeria	12	AFR	2008	35725377	139.0	71.0	229.0	50000.0	25000.0	82000.0	14
67	Algeria	12	AFR	2009	36383302	138.0	71.0	227.0	50000.0	26000.0	83000.0	14
68	Algeria	12	AFR	2010	37062820	136.0	70.0	224.0	50000.0	26000.0	83000.0	14
69	Algeria	12	AFR	2011	37762962	132.0	68.0	219.0	50000.0	26000.0	83000.0	14
70	Algeria	12	AFR	2012	38481705	129.0	66.0	214.0	50000.0	25000.0	82000.0	13
71	Algeria	12	AFR	2013	39208194	126.0	64.0	209.0	49000.0	25000.0	82000.0	13
120	Angola	24	AFR	1990	10333844	365.0	185.0	606.0	38000.0	19000.0	63000.0	47
121	Angola	24	AFR	1991	10652727	387.0	198.0	639.0	41000.0	21000.0	68000.0	52
122	Angola	24	AFR	1992	11002758	406.0	207.0	671.0	45000.0	23000.0	74000.0	57
123	Angola	24	AFR	1993	11372156	420.0	214.0	694.0	48000.0	24000.0	79000.0	60
124	Angola	24	AFR	1994	11743432	430.0	218.0	712.0	50000.0	26000.0	84000.0	62



	125	Angola	24	AFR	1995	12104952	435.0	221.0	721.0	53000.0	27000.0	87000.0	63
	126	Angola	24	AFR	1996	12451945	436.0	222.0	720.0	54000.0	28000.0	90000.0	62
	127	Angola	24	AFR	1997	12791388	432.0	223.0	707.0	55000.0	29000.0	90000.0	59
	128	Angola	24	AFR	1998	13137542	426.0	223.0	695.0	56000.0	29000.0	91000.0	55
	129	Angola	24	AFR	1999	13510616	413.0	220.0	667.0	56000.0	30000.0	90000.0	50
	130	Angola	24	AFR	2000	13924930	395.0	211.0	636.0	55000.0	29000.0	89000.0	45
	131	Angola	24	AFR	2001	14385283	379.0	200.0	615.0	55000.0	29000.0	88000.0	39
	132	Angola	24	AFR	2002	14886574	364.0	186.0	599.0	54000.0	28000.0	89000.0	33
	133	Angola	24	AFR	2003	15421075	346.0	167.0	588.0	53000.0	26000.0	91000.0	28
	134	Angola	24	AFR	2004	15976715	335.0	152.0	588.0	54000.0	24000.0	94000.0	24
	135	Angola	24	AFR	2005	16544376	336.0	149.0	599.0	56000.0	25000.0	99000.0	22
	136	Angola	24	AFR	2006	17122409	341.0	150.0	608.0	58000.0	26000.0	100000.0	22
	137	Angola	24	AFR	2007	17712824	348.0	154.0	618.0	62000.0	27000.0	110000.0	24
	138	Angola	24	AFR	2008	18314441	355.0	158.0	631.0	65000.0	29000.0	120000.0	26
	139	Angola	24	AFR	2009	18926650	368.0	167.0	646.0	70000.0	32000.0	120000.0	28
	140	Angola	24	AFR	2010	19549124	382.0	178.0	662.0	75000.0	35000.0	130000.0	30
	141	Angola	24	AFR	2011	20180490	395.0	187.0	678.0	80000.0	38000.0	140000.0	32
	142	Angola	24	AFR	2012	20820525	409.0	199.0	694.0	85000.0	41000.0	140000.0	32
	143	Angola	24	AFR	2013	21471618	423.0	209.0	711.0	91000.0	45000.0	150000.0	32
	504	Benin	204	AFR	1990	5001271	254.0	128.0	423.0	13000.0	6400.0	21000.0	37
	505	Benin	204	AFR	1991	5182525	237.0	120.0	393.0	12000.0	6200.0	20000.0	34
	506	Benin	204	AFR	1992	5378226	222.0	113.0	366.0	12000.0	6100.0	20000.0	32
	507	Benin	204	AFR	1993	5582420	206.0	105.0	340.0	12000.0	5900.0	19000.0	29
	508	Benin	204	AFR	1994	5786794	193.0	99.0	318.0	11000.0	5700.0	18000.0	27
	509	Benin	204	AFR	1995	5985658	182.0	94.0	299.0	11000.0	5600.0	18000.0	25
	510	Benin	204	AFR	1996	6176318	172.0	89.0	281.0	11000.0	5500.0	17000.0	24
	511	Benin	204	AFR	1997	6361301	164.0	85.0	268.0	10000.0	5400.0	17000.0	22
	512	Benin	204	AFR	1998	6546493	157.0	82.0	255.0	10000.0	5400.0	17000.0	21
	513	Benin	204	AFR	1999	6740491	149.0	79.0	242.0	10000.0	5300.0	16000.0	20
	514	Benin	204	AFR	2000	6949366	142.0	75.0	229.0	9800.0	5200.0	16000.0	19
	515	Benin	204	AFR	2001	7174911	134.0	71.0	216.0	9600.0	5100.0	15000.0	17
	516	Benin	204	AFR	2002	7414744	126.0	68.0	203.0	9400.0	5000.0	15000.0	16
	517	Benin	204	AFR	2003	7665681	119.0	65.0	191.0	9200.0	5000.0	15000.0	15
	518	Benin	204	AFR	2004	7922796	113.0	62.0	180.0	9000.0	4900.0	14000.0	13
	519	Benin	204	AFR	2005	8182362	108.0	58.0	173.0	8800.0	4800.0	14000.0	13
	520	Benin	204	AFR	2006	8443671	105.0	57.0	168.0	8900.0	4800.0	14000.0	12
	521	Benin	204	AFR	2007	8707490	103.0	56.0	165.0	9000.0	4800.0	14000.0	11
	522	Benin	204	AFR	2008	8973293	102.0	55.0	163.0	9100.0	4900.0	15000.0	11
	523	Benin	204	AFR	2009	9240783	101.0	55.0	161.0	9300.0	5100.0	15000.0	11
	524	Benin	204	AFR	2010	9509798	101.0	55.0	162.0	9600.0	5200.0	15000.0	11
	525	Benin	204	AFR	2011	9779795	102.0	55.0	163.0	10000.0	5400.0	16000.0	11
	526	Benin	204	AFR	2012	10050702	103.0	56.0	165.0	10000.0	5600.0	17000.0	12
	527	Benin	204	AFR	2013	10323474	105.0	56.0	168.0	11000.0	5800.0	17000.0	12
	628	Botswana	72	AFR	1990	1383912	949.0	429.0	1671.0	13000.0	5900.0	23000.0	127
	629	Botswana	72	AFR	1991	1424513	975.0	479.0	1641.0	14000.0	6800.0	23000.0	130
	630	Botswana	72	AFR	1992	1465072	992.0	512.0	1626.0	15000.0	7500.0	24000.0	131
	631	Botswana	72	AFR	1993	1505303	987.0	523.0	1594.0	15000.0	7900.0	24000.0	128
	632	Botswana	72	AFR	1994	1544865	961.0	521.0	1531.0	15000.0	8000.0	24000.0	120
	633	Botswana	72	AFR	1995	1583453	912.0	506.0	1436.0	14000.0	8000.0	23000.0	108
	634	Botswana	72	AFR	1996	1620989	856.0	486.0	1327.0	14000.0	7900.0	22000.0	94
	635	Botswana	72	AFR	1997	1657349	801.0	462.0	1232.0	13000.0	7700.0	20000.0	82
	636	Botswana	72	AFR	1998	1692148	760.0	440.0	1163.0	13000.0	7500.0	20000.0	72
	637	Botswana	72	AFR	1999	1724924	728.0	422.0	1115.0	13000.0	7300.0	19000.0	64
	638	Botswana	72	AFR	2000	1755375	696.0	399.0	1073.0	12000.0	7000.0	19000.0	57
	639	Botswana	72	AFR	2001	1783349	659.0	373.0	1025.0	12000.0	6600.0	18000.0	51

640	Botswana	72	AFR	2002	1808976	622.0	348.0	974.0	11000.0	6300.0	18000.0	44
641	Botswana	72	AFR	2003	1832602	588.0	325.0	927.0	11000.0	6000.0	17000.0	40
642	Botswana	72	AFR	2004	1854739	561.0	308.0	887.0	10000.0	5700.0	16000.0	36
643	Botswana	72	AFR	2005	1875805	539.0	295.0	856.0	10000.0	5500.0	16000.0	34
644	Botswana	72	AFR	2006	1895944	511.0	278.0	812.0	9700.0	5300.0	15000.0	32
645	Botswana	72	AFR	2007	1915187	479.0	261.0	763.0	9200.0	5000.0	15000.0	30
646	Botswana	72	AFR	2008	1933719	443.0	238.0	712.0	8600.0	4600.0	14000.0	27
647	Botswana	72	AFR	2009	1951715	430.0	234.0	685.0	8400.0	4600.0	13000.0	27
648	Botswana	72	AFR	2010	1969341	405.0	220.0	646.0	8000.0	4300.0	13000.0	26
649	Botswana	72	AFR	2011	1986701	377.0	205.0	601.0	7500.0	4100.0	12000.0	24
650	Botswana	72	AFR	2012	2003910	360.0	197.0	572.0	7200.0	4000.0	11000.0	23
651	Botswana	72	AFR	2013	2021144	348.0	194.0	545.0	7000.0	3900.0	11000.0	22
748	Burkina Faso	854	AFR	1990	8811033	163.0	78.0	279.0	14000.0	6900.0	25000.0	26
749	Burkina Faso	854	AFR	1991	9050090	157.0	75.0	267.0	14000.0	6800.0	24000.0	24
750	Burkina Faso	854	AFR	1992	9297116	152.0	74.0	257.0	14000.0	6800.0	24000.0	23
751	Burkina Faso	854	AFR	1993	9552473	146.0	71.0	247.0	14000.0	6800.0	24000.0	22
752	Burkina Faso	854	AFR	1994	9816586	141.0	69.0	238.0	14000.0	6800.0	23000.0	21
753	Burkina Faso	854	AFR	1995	10089876	136.0	67.0	229.0	14000.0	6800.0	23000.0	21
754	Burkina Faso	854	AFR	1996	10372562	131.0	65.0	220.0	14000.0	6700.0	23000.0	20
755	Burkina Faso	854	AFR	1997	10664982	126.0	63.0	211.0	13000.0	6700.0	23000.0	19
756	Burkina Faso	854	AFR	1998	10967836	122.0	61.0	203.0	13000.0	6700.0	22000.0	18
757	Burkina Faso	854	AFR	1999	11281942	119.0	60.0	197.0	13000.0	6800.0	22000.0	18
758	Burkina Faso	854	AFR	2000	11607944	116.0	58.0	192.0	13000.0	6800.0	22000.0	17
759	Burkina Faso	854	AFR	2001	11946080	113.0	58.0	188.0	14000.0	6900.0	22000.0	16
760	Burkina Faso	854	AFR	2002	12296399	111.0	57.0	183.0	14000.0	7000.0	23000.0	16
761	Burkina Faso	854	AFR	2003	12659086	109.0	57.0	179.0	14000.0	7200.0	23000.0	15
762	Burkina Faso	854	AFR	2004	13034258	108.0	56.0	176.0	14000.0	7300.0	23000.0	15
763	Burkina Faso	854	AFR	2005	13421929	106.0	55.0	172.0	14000.0	7400.0	23000.0	14
764	Burkina Faso	854	AFR	2006	13822257	103.0	55.0	167.0	14000.0	7600.0	23000.0	14
765	Burkina Faso	854	AFR	2007	14235075	100.0	53.0	162.0	14000.0	7600.0	23000.0	13
766	Burkina Faso	854	AFR	2008	14659646	97.0	52.0	157.0	14000.0	7600.0	23000.0	12
767	Burkina Faso	854	AFR	2009	15094967	94.0	51.0	151.0	14000.0	7600.0	23000.0	12
768	Burkina Faso	854	AFR	2010	15540284	91.0	49.0	146.0	14000.0	7600.0	23000.0	11
769	Burkina Faso	854	AFR	2011	15995313	87.0	47.0	140.0	14000.0	7500.0	22000.0	10
770	Burkina Faso	854	AFR	2012	16460141	84.0	45.0	134.0	14000.0	7400.0	22000.0	9
771	Burkina Faso	854	AFR	2013	16934839	80.0	43.0	128.0	14000.0	7200.0	22000.0	8
772	Burundi	108	AFR	1990	5605873	294.0	154.0	477.0	16000.0	8700.0	27000.0	37
773	Burundi	108	AFR	1991	5749774	371.0	191.0	608.0	21000.0	11000.0	35000.0	51
774	Burundi	108	AFR	1992	5882679	456.0	230.0	757.0	27000.0	14000.0	45000.0	67
775	Burundi	108	AFR	1993	6003704	538.0	268.0	901.0	32000.0	16000.0	54000.0	82
776	Burundi	108	AFR	1994	6112449	604.0	296.0	1019.0	37000.0	18000.0	62000.0	94
777	Burundi	108	AFR	1995	6209923	646.0	316.0	1092.0	40000.0	20000.0	68000.0	101

778	Burundi	108	AFR	1996	6294482	657.0	322.0	1110.0	41000.0	20000.0	70000.0	102
779	Burundi	108	AFR	1997	6369573	640.0	314.0	1077.0	41000.0	20000.0	69000.0	98
780	Burundi	108	AFR	1998	6447672	606.0	302.0	1014.0	39000.0	19000.0	65000.0	91
781	Burundi	108	AFR	1999	6545273	561.0	283.0	932.0	37000.0	18000.0	61000.0	82
782	Burundi	108	AFR	2000	6674286	508.0	260.0	838.0	34000.0	17000.0	56000.0	73
783	Burundi	108	AFR	2001	6839376	456.0	238.0	744.0	31000.0	16000.0	51000.0	64
784	Burundi	108	AFR	2002	7037727	409.0	215.0	664.0	29000.0	15000.0	47000.0	57
785	Burundi	108	AFR	2003	7264340	370.0	196.0	598.0	27000.0	14000.0	43000.0	50
786	Burundi	108	AFR	2004	7510771	334.0	177.0	539.0	25000.0	13000.0	40000.0	44
787	Burundi	108	AFR	2005	7770392	305.0	163.0	490.0	24000.0	13000.0	38000.0	40
788	Burundi	108	AFR	2006	8042579	279.0	150.0	448.0	22000.0	12000.0	36000.0	36
789	Burundi	108	AFR	2007	8328312	258.0	139.0	413.0	22000.0	12000.0	34000.0	32
790	Burundi	108	AFR	2008	8624280	242.0	131.0	387.0	21000.0	11000.0	33000.0	30
791	Burundi	108	AFR	2009	8926687	230.0	125.0	365.0	21000.0	11000.0	33000.0	28
792	Burundi	108	AFR	2010	9232753	218.0	118.0	349.0	20000.0	11000.0	32000.0	26
793	Burundi	108	AFR	2011	9540362	209.0	114.0	334.0	20000.0	11000.0	32000.0	25
794	Burundi	108	AFR	2012	9849569	201.0	108.0	321.0	20000.0	11000.0	32000.0	24
795	Burundi	108	AFR	2013	10162532	193.0	104.0	309.0	20000.0	11000.0	31000.0	22
796	Cabo Verde	132	AFR	1990	351960	335.0	165.0	562.0	1200.0	580.0	2000.0	49
797	Cabo Verde	132	AFR	1991	359642	333.0	168.0	554.0	1200.0	600.0	2000.0	48
798	Cabo Verde	132	AFR	1992	368873	331.0	168.0	549.0	1200.0	620.0	2000.0	48
799	Cabo Verde	132	AFR	1993	379100	328.0	167.0	542.0	1200.0	630.0	2100.0	48
800	Cabo Verde	132	AFR	1994	389504	326.0	166.0	540.0	1300.0	650.0	2100.0	48
801	Cabo Verde	132	AFR	1995	399477	324.0	164.0	536.0	1300.0	660.0	2100.0	48
802	Cabo Verde	132	AFR	1996	408790	321.0	163.0	532.0	1300.0	660.0	2200.0	47
803	Cabo Verde	132	AFR	1997	417562	320.0	162.0	530.0	1300.0	680.0	2200.0	47
804	Cabo Verde	132	AFR	1998	425932	317.0	160.0	528.0	1400.0	680.0	2200.0	46
805	Cabo Verde	132	AFR	1999	434168	314.0	158.0	521.0	1400.0	690.0	2300.0	45
806	Cabo Verde	132	AFR	2000	442426	308.0	156.0	510.0	1400.0	690.0	2300.0	45
807	Cabo Verde	132	AFR	2001	450812	304.0	154.0	502.0	1400.0	700.0	2300.0	44
808	Cabo Verde	132	AFR	2002	459140	298.0	152.0	491.0	1400.0	700.0	2300.0	43
809	Cabo Verde	132	AFR	2003	466939	293.0	150.0	482.0	1400.0	700.0	2300.0	42
810	Cabo Verde	132	AFR	2004	473577	287.0	148.0	472.0	1400.0	700.0	2200.0	41
811	Cabo Verde	132	AFR	2005	478651	282.0	146.0	463.0	1400.0	700.0	2200.0	39
812	Cabo Verde	132	AFR	2006	481940	278.0	144.0	455.0	1300.0	700.0	2200.0	38
813	Cabo Verde	132	AFR	2007	483713	272.0	142.0	443.0	1300.0	690.0	2100.0	37
814	Cabo Verde	132	AFR	2008	484651	267.0	139.0	434.0	1300.0	680.0	2100.0	35
815	Cabo Verde	132	AFR	2009	485714	261.0	137.0	423.0	1300.0	670.0	2100.0	34
816	Cabo Verde	132	AFR	2010	487601	254.0	135.0	411.0	1200.0	660.0	2000.0	32
817	Cabo Verde	132	AFR	2011	490556	247.0	131.0	401.0	1200.0	640.0	2000.0	31
818	Cabo Verde	132	AFR	2012	494401	243.0	128.0	393.0	1200.0	630.0	1900.0	30
819	Cabo Verde	132	AFR	2013	498897	238.0	125.0	386.0	1200.0	630.0	1900.0	30
844	Cameroon	120	AFR	1990	12070359	175.0	93.0	283.0	21000.0	11000.0	34000.0	22
845	Cameroon	120	AFR	1991	12430339	210.0	110.0	341.0	26000.0	14000.0	42000.0	28
846	Cameroon	120	AFR	1992	12796831	250.0	127.0	413.0	32000.0	16000.0	53000.0	36
847	Cameroon	120	AFR	1993	13169247	292.0	144.0	490.0	38000.0	19000.0	64000.0	43
848	Cameroon	120	AFR	1994	13546948	331.0	160.0	564.0	45000.0	22000.0	76000.0	51
849	Cameroon	120	AFR	1995	13929575	369.0	176.0	632.0	51000.0	25000.0	88000.0	58
850	Cameroon	120	AFR	1996	14316949	403.0	192.0	692.0	58000.0	27000.0	99000.0	64
851	Cameroon	120	AFR	1997	14709426	432.0	205.0	742.0	64000.0	30000.0	110000.0	68
852	Cameroon	120	AFR	1998	15107909	454.0	215.0	780.0	69000.0	33000.0	120000.0	71
853	Cameroon	120	AFR	1999	15513653	464.0	222.0	793.0	72000.0	34000.0	120000.0	72
854	Cameroon	120	AFR	2000	15927713	467.0	228.0	790.0	74000.0	36000.0	130000.0	72
855	Cameroon	120	AFR	2001	16350440	462.0	229.0	774.0	76000.0	37000.0	130000.0	69
856	Cameroon	120	AFR	2002	16782044	451.0	229.0	745.0	76000.0	38000.0	130000.0	65

857	Cameroon	120	AFR	2003	17223277	432.0	224.0	706.0	74000.0	39000.0	120000.0	61
858	Cameroon	120	AFR	2004	17674960	417.0	221.0	674.0	74000.0	39000.0	120000.0	57
859	Cameroon	120	AFR	2005	18137734	405.0	217.0	652.0	74000.0	39000.0	120000.0	54
860	Cameroon	120	AFR	2006	18611937	389.0	210.0	621.0	72000.0	39000.0	120000.0	50
861	Cameroon	120	AFR	2007	19097676	370.0	203.0	587.0	71000.0	39000.0	110000.0	47
862	Cameroon	120	AFR	2008	19595026	357.0	197.0	563.0	70000.0	39000.0	110000.0	44
863	Cameroon	120	AFR	2009	20103945	341.0	189.0	537.0	69000.0	38000.0	110000.0	42
864	Cameroon	120	AFR	2010	20624343	326.0	181.0	514.0	67000.0	37000.0	110000.0	39
865	Cameroon	120	AFR	2011	21156272	313.0	174.0	492.0	66000.0	37000.0	100000.0	37
866	Cameroon	120	AFR	2012	21699631	304.0	168.0	480.0	66000.0	36000.0	100000.0	36
867	Cameroon	120	AFR	2013	22253959	299.0	164.0	472.0	66000.0	37000.0	110000.0	35
916	Central African Republic	140	AFR	1990	2912824	1649.0	744.0	2901.0	48000.0	22000.0	84000.0	269
917	Central African Republic	140	AFR	1991	2979588	1679.0	767.0	2934.0	50000.0	23000.0	87000.0	272
918	Central African Republic	140	AFR	1992	3050789	1714.0	786.0	2989.0	52000.0	24000.0	91000.0	277
919	Central African Republic	140	AFR	1993	3125144	1736.0	796.0	3027.0	54000.0	25000.0	95000.0	278
920	Central African Republic	140	AFR	1994	3200633	1736.0	804.0	3013.0	56000.0	26000.0	96000.0	275
921	Central African Republic	140	AFR	1995	3275695	1686.0	777.0	2935.0	55000.0	25000.0	96000.0	267
922	Central African Republic	140	AFR	1996	3350299	1616.0	753.0	2795.0	54000.0	25000.0	94000.0	254
923	Central African Republic	140	AFR	1997	3424733	1524.0	711.0	2635.0	52000.0	24000.0	90000.0	238
924	Central African Republic	140	AFR	1998	3498140	1425.0	665.0	2464.0	50000.0	23000.0	86000.0	222
925	Central African Republic	140	AFR	1999	3569523	1338.0	630.0	2305.0	48000.0	22000.0	82000.0	207
926	Central African Republic	140	AFR	2000	3638316	1244.0	582.0	2149.0	45000.0	21000.0	78000.0	191
927	Central African Republic	140	AFR	2001	3704045	1150.0	541.0	1982.0	43000.0	20000.0	73000.0	176
928	Central African Republic	140	AFR	2002	3767248	1055.0	494.0	1822.0	40000.0	19000.0	69000.0	160
929	Central African Republic	140	AFR	2003	3829636	959.0	451.0	1653.0	37000.0	17000.0	63000.0	144
930	Central African Republic	140	AFR	2004	3893595	870.0	413.0	1493.0	34000.0	16000.0	58000.0	130
931	Central African Republic	140	AFR	2005	3960897	790.0	378.0	1350.0	31000.0	15000.0	53000.0	116
932	Central African Republic	140	AFR	2006	4032102	727.0	355.0	1229.0	29000.0	14000.0	50000.0	105
933	Central African Republic	140	AFR	2007	4106897	665.0	332.0	1112.0	27000.0	14000.0	46000.0	94
934	Central African Republic	140	AFR	2008	4185106	617.0	316.0	1016.0	26000.0	13000.0	43000.0	85
935	Central African Republic	140	AFR	2009	4266247	569.0	300.0	922.0	24000.0	13000.0	39000.0	75
936	Central African Republic	140	AFR	2010	4349921	513.0	274.0	826.0	22000.0	12000.0	36000.0	65

937	Central African Republic	140	AFR	2011	4436217	474.0	256.0	758.0	21000.0	11000.0	34000.0	58
938	Central African Republic	140	AFR	2012	4525209	443.0	240.0	705.0	20000.0	11000.0	32000.0	52
939	Central African Republic	140	AFR	2013	4616417	422.0	231.0	670.0	20000.0	11000.0	31000.0	49
940	Chad	148	AFR	1990	5951574	161.0	85.0	261.0	9600.0	5000.0	16000.0	20
941	Chad	148	AFR	1991	6142558	176.0	93.0	285.0	11000.0	5700.0	17000.0	23
942	Chad	148	AFR	1992	6338934	190.0	98.0	310.0	12000.0	6200.0	20000.0	26
943	Chad	148	AFR	1993	6542419	204.0	105.0	336.0	13000.0	6800.0	22000.0	29
944	Chad	148	AFR	1994	6755540	217.0	110.0	358.0	15000.0	7400.0	24000.0	31
945	Chad	148	AFR	1995	6980351	228.0	115.0	379.0	16000.0	8100.0	26000.0	33
946	Chad	148	AFR	1996	7216321	238.0	121.0	395.0	17000.0	8700.0	29000.0	35
947	Chad	148	AFR	1997	7463347	245.0	124.0	406.0	18000.0	9200.0	30000.0	36
948	Chad	148	AFR	1998	7724316	249.0	126.0	412.0	19000.0	9700.0	32000.0	36
949	Chad	148	AFR	1999	8002899	250.0	127.0	413.0	20000.0	10000.0	33000.0	36
950	Chad	148	AFR	2000	8301151	247.0	127.0	407.0	21000.0	11000.0	34000.0	36
951	Chad	148	AFR	2001	8620917	242.0	125.0	397.0	21000.0	11000.0	34000.0	35
952	Chad	148	AFR	2002	8959964	239.0	124.0	390.0	21000.0	11000.0	35000.0	34
953	Chad	148	AFR	2003	9311234	235.0	122.0	382.0	22000.0	11000.0	36000.0	33
954	Chad	148	AFR	2004	9665024	231.0	121.0	376.0	22000.0	12000.0	36000.0	32
955	Chad	148	AFR	2005	10014413	227.0	119.0	369.0	23000.0	12000.0	37000.0	31
956	Chad	148	AFR	2006	10356822	226.0	119.0	366.0	23000.0	12000.0	38000.0	30
957	Chad	148	AFR	2007	10694366	223.0	118.0	361.0	24000.0	13000.0	39000.0	29
958	Chad	148	AFR	2008	11030628	221.0	118.0	356.0	24000.0	13000.0	39000.0	28
959	Chad	148	AFR	2009	11371325	219.0	117.0	353.0	25000.0	13000.0	40000.0	27
960	Chad	148	AFR	2010	11720781	215.0	116.0	345.0	25000.0	14000.0	40000.0	25
961	Chad	148	AFR	2011	12080037	211.0	114.0	337.0	25000.0	14000.0	41000.0	24
962	Chad	148	AFR	2012	12448175	206.0	111.0	328.0	26000.0	14000.0	41000.0	23
963	Chad	148	AFR	2013	12825314	200.0	108.0	321.0	26000.0	14000.0	41000.0	22
1084	Comoros	174	AFR	1990	412790	94.0	44.0	163.0	390.0	180.0	670.0	11
1085	Comoros	174	AFR	1991	422969	89.0	41.0	155.0	380.0	180.0	660.0	11
1086	Comoros	174	AFR	1992	433286	85.0	40.0	147.0	370.0	170.0	640.0	10
1087	Comoros	174	AFR	1993	443820	82.0	38.0	141.0	360.0	170.0	630.0	9
1088	Comoros	174	AFR	1994	454665	79.0	37.0	135.0	360.0	170.0	620.0	8
1089	Comoros	174	AFR	1995	465895	75.0	36.0	129.0	350.0	170.0	600.0	8
1090	Comoros	174	AFR	1996	477548	72.0	34.0	124.0	340.0	160.0	590.0	7
1091	Comoros	174	AFR	1997	489627	68.0	32.0	117.0	330.0	160.0	570.0	7
1092	Comoros	174	AFR	1998	502128	65.0	31.0	113.0	330.0	160.0	570.0	6
1093	Comoros	174	AFR	1999	515028	65.0	31.0	111.0	330.0	160.0	570.0	7
1094	Comoros	174	AFR	2000	528312	64.0	30.0	111.0	340.0	160.0	590.0	7
1095	Comoros	174	AFR	2001	541976	65.0	30.0	112.0	350.0	160.0	610.0	7
1096	Comoros	174	AFR	2002	556028	65.0	30.0	113.0	360.0	170.0	630.0	7
1097	Comoros	174	AFR	2003	570491	66.0	30.0	115.0	370.0	170.0	660.0	8
1098	Comoros	174	AFR	2004	585389	66.0	30.0	116.0	380.0	170.0	680.0	8
1099	Comoros	174	AFR	2005	600733	66.0	30.0	117.0	400.0	180.0	700.0	8
1100	Comoros	174	AFR	2006	616526	64.0	29.0	113.0	400.0	180.0	700.0	8
1101	Comoros	174	AFR	2007	632736	62.0	28.0	109.0	390.0	180.0	690.0	7
1102	Comoros	174	AFR	2008	649291	61.0	28.0	107.0	400.0	180.0	700.0	7
1103	Comoros	174	AFR	2009	666097	59.0	27.0	104.0	400.0	180.0	690.0	7
1104	Comoros	174	AFR	2010	683081	59.0	27.0	104.0	410.0	190.0	710.0	7
1105	Comoros	174	AFR	2011	700216	62.0	28.0	108.0	430.0	200.0	760.0	7
1106	Comoros	174	AFR	2012	717503	62.0	28.0	108.0	440.0	200.0	770.0	7
1107	Comoros	174	AFR	2013	734917	62.0	28.0	108.0	450.0	210.0	800.0	7

1108	Congo	178	AFR	1990	2383283	290.0	121.0	533.0	6900.0	2900.0	13000.0	44
1109	Congo	178	AFR	1991	2447020	277.0	126.0	487.0	6800.0	3100.0	12000.0	41
1110	Congo	178	AFR	1992	2511819	266.0	128.0	453.0	6700.0	3200.0	11000.0	38
1111	Congo	178	AFR	1993	2578424	260.0	131.0	431.0	6700.0	3400.0	11000.0	35
1112	Congo	178	AFR	1994	2647817	261.0	137.0	424.0	6900.0	3600.0	11000.0	33
1113	Congo	178	AFR	1995	2720633	268.0	144.0	429.0	7300.0	3900.0	12000.0	31
1114	Congo	178	AFR	1996	2797572	280.0	151.0	447.0	7800.0	4200.0	13000.0	30
1115	Congo	178	AFR	1997	2878333	296.0	161.0	471.0	8500.0	4600.0	14000.0	29
1116	Congo	178	AFR	1998	2961357	314.0	172.0	498.0	9300.0	5100.0	15000.0	28
1117	Congo	178	AFR	1999	3044444	335.0	184.0	530.0	10000.0	5600.0	16000.0	29
1118	Congo	178	AFR	2000	3126204	353.0	192.0	561.0	11000.0	6000.0	18000.0	30
1119	Congo	178	AFR	2001	3205636	374.0	204.0	593.0	12000.0	6500.0	19000.0	33
1120	Congo	178	AFR	2002	3283719	397.0	217.0	632.0	13000.0	7100.0	21000.0	35
1121	Congo	178	AFR	2003	3363418	420.0	229.0	666.0	14000.0	7700.0	22000.0	39
1122	Congo	178	AFR	2004	3448868	438.0	240.0	695.0	15000.0	8300.0	24000.0	41
1123	Congo	178	AFR	2005	3542867	453.0	247.0	720.0	16000.0	8800.0	25000.0	44
1124	Congo	178	AFR	2006	3646653	465.0	255.0	736.0	17000.0	9300.0	27000.0	45
1125	Congo	178	AFR	2007	3758858	462.0	252.0	735.0	17000.0	9500.0	28000.0	45
1126	Congo	178	AFR	2008	3876475	457.0	248.0	728.0	18000.0	9600.0	28000.0	45
1127	Congo	178	AFR	2009	3995146	459.0	248.0	733.0	18000.0	9900.0	29000.0	45
1128	Congo	178	AFR	2010	4111715	457.0	247.0	730.0	19000.0	10000.0	30000.0	45
1129	Congo	178	AFR	2011	4225359	457.0	245.0	734.0	19000.0	10000.0	31000.0	45
1130	Congo	178	AFR	2012	4337051	461.0	246.0	742.0	20000.0	11000.0	32000.0	45
1131	Congo	178	AFR	2013	4447632	462.0	247.0	744.0	21000.0	11000.0	33000.0	44
1180	Côte d'Ivoire	384	AFR	1990	12115806	445.0	221.0	745.0	54000.0	27000.0	90000.0	67
1181	Côte d'Ivoire	384	AFR	1991	12530078	479.0	239.0	800.0	60000.0	30000.0	100000.0	72
1182	Côte d'Ivoire	384	AFR	1992	12950995	518.0	258.0	866.0	67000.0	33000.0	110000.0	77
1183	Côte d'Ivoire	384	AFR	1993	13375363	554.0	277.0	926.0	74000.0	37000.0	120000.0	83
1184	Côte d'Ivoire	384	AFR	1994	13798862	582.0	289.0	974.0	80000.0	40000.0	130000.0	87
1185	Côte d'Ivoire	384	AFR	1995	14217430	595.0	297.0	994.0	85000.0	42000.0	140000.0	89
1186	Côte d'Ivoire	384	AFR	1996	14632391	596.0	298.0	995.0	87000.0	44000.0	150000.0	89
1187	Côte d'Ivoire	384	AFR	1997	15042149	585.0	295.0	972.0	88000.0	44000.0	150000.0	87
1188	Côte d'Ivoire	384	AFR	1998	15436470	567.0	288.0	939.0	88000.0	44000.0	140000.0	83
1189	Côte d'Ivoire	384	AFR	1999	15802248	545.0	280.0	896.0	86000.0	44000.0	140000.0	79
1190	Côte d'Ivoire	384	AFR	2000	16131332	517.0	266.0	850.0	83000.0	43000.0	140000.0	74
1191	Côte d'Ivoire	384	AFR	2001	16420173	487.0	252.0	796.0	80000.0	41000.0	130000.0	69
1192	Côte d'Ivoire	384	AFR	2002	16674987	453.0	237.0	735.0	75000.0	40000.0	120000.0	63
1193	Côte d'Ivoire	384	AFR	2003	16909801	419.0	223.0	676.0	71000.0	38000.0	110000.0	56
1194	Côte d'Ivoire	384	AFR	2004	17144325	385.0	208.0	616.0	66000.0	36000.0	110000.0	50
1195	Côte d'Ivoire	384	AFR	2005	17393994	356.0	194.0	566.0	62000.0	34000.0	99000.0	45
1196	Côte d'Ivoire	384	AFR	2006	17662417	331.0	182.0	523.0	58000.0	32000.0	92000.0	40
1197	Côte d'Ivoire	384	AFR	2007	17949061	306.0	169.0	481.0	55000.0	30000.0	86000.0	36
1198	Côte d'Ivoire	384	AFR	2008	18260044	285.0	158.0	447.0	52000.0	29000.0	82000.0	32
1199	Côte d'Ivoire	384	AFR	2009	18601342	265.0	147.0	418.0	49000.0	27000.0	78000.0	28
1200	Côte d'Ivoire	384	AFR	2010	18976588	250.0	137.0	395.0	47000.0	26000.0	75000.0	25
1201	Côte d'Ivoire	384	AFR	2011	19389954	235.0	129.0	374.0	46000.0	25000.0	72000.0	23
1202	Côte d'Ivoire	384	AFR	2012	19839750	224.0	121.0	359.0	45000.0	24000.0	71000.0	21
1203	Côte d'Ivoire	384	AFR	2013	20316086	215.0	115.0	346.0	44000.0	23000.0	70000.0	20
1328	Democratic Republic of the Congo	180	AFR	1990	34910591	664.0	310.0	1148.0	230000.0	110000.0	400000.0	102
1329	Democratic Republic of the Congo	180	AFR	1991	36253025	654.0	313.0	1118.0	240000.0	110000.0	410000.0	99
1330	Democratic Republic of the Congo	180	AFR	1992	37731020	643.0	310.0	1096.0	240000.0	120000.0	410000.0	97



	1527	Equatorial Guinea	226	AFR	1997	471288	110.0	47.0	200.0	520.0	220.0	940.0	7
	1528	Equatorial Guinea	226	AFR	1998	486542	115.0	50.0	206.0	560.0	240.0	1000.0	8
	1529	Equatorial Guinea	226	AFR	1999	502169	119.0	53.0	211.0	600.0	270.0	1100.0	8
	1530	Equatorial Guinea	226	AFR	2000	518179	120.0	54.0	212.0	620.0	280.0	1100.0	8
	1531	Equatorial Guinea	226	AFR	2001	534592	120.0	54.0	213.0	640.0	290.0	1100.0	8
	1532	Equatorial Guinea	226	AFR	2002	551399	120.0	53.0	213.0	660.0	290.0	1200.0	8
	1533	Equatorial Guinea	226	AFR	2003	568552	120.0	53.0	212.0	680.0	300.0	1200.0	7
	1534	Equatorial Guinea	226	AFR	2004	585983	120.0	54.0	213.0	700.0	310.0	1200.0	7
	1535	Equatorial Guinea	226	AFR	2005	603648	122.0	54.0	216.0	730.0	330.0	1300.0	7
	1536	Equatorial Guinea	226	AFR	2006	621517	125.0	56.0	221.0	780.0	350.0	1400.0	7
	1537	Equatorial Guinea	226	AFR	2007	639618	130.0	59.0	228.0	830.0	380.0	1500.0	7
	1538	Equatorial Guinea	226	AFR	2008	658025	135.0	63.0	235.0	890.0	410.0	1500.0	7
	1539	Equatorial Guinea	226	AFR	2009	676851	140.0	65.0	243.0	950.0	440.0	1600.0	8
	1540	Equatorial Guinea	226	AFR	2010	696167	145.0	68.0	250.0	1000.0	470.0	1700.0	8
	1541	Equatorial Guinea	226	AFR	2011	715996	147.0	69.0	255.0	1100.0	490.0	1800.0	8
	1542	Equatorial Guinea	226	AFR	2012	736296	152.0	70.0	265.0	1100.0	510.0	1900.0	8
	1543	Equatorial Guinea	226	AFR	2013	757014	153.0	68.0	270.0	1200.0	520.0	2000.0	8
	1544	Eritrea	232	AFR	1990	3272563	434.0	221.0	718.0	14000.0	7200.0	23000.0	38
	1545	Eritrea	232	AFR	1991	3311719	313.0	142.0	550.0	10000.0	4700.0	18000.0	28
	1546	Eritrea	232	AFR	1992	3331918	258.0	75.0	551.0	8600.0	2500.0	18000.0	20
	1547	Eritrea	232	AFR	1993	3344626	294.0	86.0	625.0	9800.0	2900.0	21000.0	15
	1548	Eritrea	232	AFR	1994	3365933	310.0	90.0	664.0	10000.0	3000.0	22000.0	11
	1549	Eritrea	232	AFR	1995	3407812	317.0	92.0	679.0	11000.0	3100.0	23000.0	9
	1550	Eritrea	232	AFR	1996	3473399	301.0	86.0	647.0	10000.0	3000.0	22000.0	8
	1551	Eritrea	232	AFR	1997	3560353	269.0	78.0	575.0	9600.0	2800.0	20000.0	9
	1552	Eritrea	232	AFR	1998	3668350	233.0	68.0	498.0	8600.0	2500.0	18000.0	11
	1553	Eritrea	232	AFR	1999	3795384	191.0	56.0	407.0	7200.0	2100.0	15000.0	12
	1554	Eritrea	232	AFR	2000	3939348	179.0	72.0	333.0	7000.0	2800.0	13000.0	14
	1555	Eritrea	232	AFR	2001	4101609	206.0	107.0	338.0	8500.0	4400.0	14000.0	16
	1556	Eritrea	232	AFR	2002	4281576	208.0	111.0	335.0	8900.0	4700.0	14000.0	17
	1557	Eritrea	232	AFR	2003	4472533	199.0	105.0	321.0	8900.0	4700.0	14000.0	19
	1558	Eritrea	232	AFR	2004	4665522	192.0	102.0	311.0	9000.0	4700.0	14000.0	20
	1559	Eritrea	232	AFR	2005	4854066	189.0	100.0	305.0	9200.0	4900.0	15000.0	20
	1560	Eritrea	232	AFR	2006	5035036	185.0	98.0	298.0	9300.0	4900.0	15000.0	21
	1561	Eritrea	232	AFR	2007	5209846	181.0	96.0	292.0	9400.0	5000.0	15000.0	21
	1562	Eritrea	232	AFR	2008	5382163	178.0	94.0	288.0	9600.0	5100.0	16000.0	21
	1563	Eritrea	232	AFR	2009	5557889	174.0	92.0	282.0	9700.0	5100.0	16000.0	21
	1564	Eritrea	232	AFR	2010	5741159	169.0	89.0	275.0	9700.0	5100.0	16000.0	21
	1565	Eritrea	232	AFR	2011	5932852	165.0	86.0	268.0	9800.0	5100.0	16000.0	20
	1566	Eritrea	232	AFR	2012	6130922	159.0	83.0	260.0	9700.0	5100.0	16000.0	20
	1567	Eritrea	232	AFR	2013	6333135	153.0	78.0	252.0	9700.0	5000.0	16000.0	20
	1592	Ethiopia	231	AFR	1990	48042755	426.0	285.0	594.0	200000.0	140000.0	290000.0	89
	1593	Ethiopia	231	AFR	1991	49743883	446.0	305.0	614.0	220000.0	150000.0	310000.0	99
	1594	Ethiopia	231	AFR	1992	51525658	462.0	320.0	630.0	240000.0	160000.0	320000.0	108
	1595	Ethiopia	231	AFR	1993	53357867	470.0	329.0	637.0	250000.0	180000.0	340000.0	115
	1596	Ethiopia	231	AFR	1994	55199953	479.0	338.0	645.0	260000.0	190000.0	360000.0	119



1597	Ethiopia	231	AFR	1995	57023519	480.0	342.0	642.0	270000.0	200000.0	370000.0	121
1598	Ethiopia	231	AFR	1996	58815116	477.0	342.0	633.0	280000.0	200000.0	370000.0	120
1599	Ethiopia	231	AFR	1997	60584273	472.0	341.0	624.0	290000.0	210000.0	380000.0	118
1600	Ethiopia	231	AFR	1998	62353942	464.0	338.0	608.0	290000.0	210000.0	380000.0	114
1601	Ethiopia	231	AFR	1999	64158887	446.0	328.0	583.0	290000.0	210000.0	370000.0	108
1602	Ethiopia	231	AFR	2000	66024199	429.0	318.0	556.0	280000.0	210000.0	370000.0	102
1603	Ethiopia	231	AFR	2001	67956866	408.0	304.0	526.0	280000.0	210000.0	360000.0	95
1604	Ethiopia	231	AFR	2002	69948344	390.0	292.0	502.0	270000.0	200000.0	350000.0	87
1605	Ethiopia	231	AFR	2003	71989666	370.0	278.0	474.0	270000.0	200000.0	340000.0	79
1606	Ethiopia	231	AFR	2004	74066147	350.0	264.0	448.0	260000.0	200000.0	330000.0	72
1607	Ethiopia	231	AFR	2005	76167240	331.0	250.0	422.0	250000.0	190000.0	320000.0	66
1608	Ethiopia	231	AFR	2006	78290649	314.0	237.0	401.0	250000.0	190000.0	310000.0	60
1609	Ethiopia	231	AFR	2007	80440708	296.0	227.0	374.0	240000.0	180000.0	300000.0	55
1610	Ethiopia	231	AFR	2008	82621190	280.0	218.0	350.0	230000.0	180000.0	290000.0	50
1611	Ethiopia	231	AFR	2009	84838032	264.0	208.0	326.0	220000.0	180000.0	280000.0	46
1612	Ethiopia	231	AFR	2010	87095281	250.0	199.0	307.0	220000.0	170000.0	270000.0	42
1613	Ethiopia	231	AFR	2011	89393063	237.0	191.0	288.0	210000.0	170000.0	260000.0	39
1614	Ethiopia	231	AFR	2012	91728849	224.0	180.0	272.0	210000.0	170000.0	250000.0	35
1615	Ethiopia	231	AFR	2013	94100756	211.0	170.0	257.0	200000.0	160000.0	240000.0	32
1712	Gabon	266	AFR	1990	946703	436.0	224.0	718.0	4100.0	2100.0	6800.0	60
1713	Gabon	266	AFR	1991	972539	456.0	234.0	751.0	4400.0	2300.0	7300.0	64
1714	Gabon	266	AFR	1992	998823	476.0	244.0	783.0	4800.0	2400.0	7800.0	67
1715	Gabon	266	AFR	1993	1025559	502.0	256.0	829.0	5200.0	2600.0	8500.0	72
1716	Gabon	266	AFR	1994	1052772	538.0	274.0	890.0	5700.0	2900.0	9400.0	78
1717	Gabon	266	AFR	1995	1080477	591.0	298.0	980.0	6400.0	3200.0	11000.0	86
1718	Gabon	266	AFR	1996	1108698	660.0	333.0	1095.0	7300.0	3700.0	12000.0	97
1719	Gabon	266	AFR	1997	1137412	738.0	371.0	1228.0	8400.0	4200.0	14000.0	110
1720	Gabon	266	AFR	1998	1166525	820.0	411.0	1367.0	9600.0	4800.0	16000.0	122
1721	Gabon	266	AFR	1999	1195919	898.0	448.0	1499.0	11000.0	5400.0	18000.0	134
1722	Gabon	266	AFR	2000	1225527	960.0	480.0	1602.0	12000.0	5900.0	20000.0	143
1723	Gabon	266	AFR	2001	1255299	1011.0	508.0	1682.0	13000.0	6400.0	21000.0	150
1724	Gabon	266	AFR	2002	1285318	1044.0	527.0	1733.0	13000.0	6800.0	22000.0	153
1725	Gabon	266	AFR	2003	1315820	1060.0	540.0	1750.0	14000.0	7100.0	23000.0	154
1726	Gabon	266	AFR	2004	1347125	1056.0	540.0	1738.0	14000.0	7300.0	23000.0	152
1727	Gabon	266	AFR	2005	1379465	1036.0	535.0	1698.0	14000.0	7400.0	23000.0	146
1728	Gabon	266	AFR	2006	1412907	990.0	516.0	1614.0	14000.0	7300.0	23000.0	137
1729	Gabon	266	AFR	2007	1447388	924.0	485.0	1501.0	13000.0	7000.0	22000.0	123
1730	Gabon	266	AFR	2008	1482843	853.0	455.0	1373.0	13000.0	6700.0	20000.0	109
1731	Gabon	266	AFR	2009	1519155	782.0	419.0	1256.0	12000.0	6400.0	19000.0	96
1732	Gabon	266	AFR	2010	1556222	720.0	389.0	1151.0	11000.0	6100.0	18000.0	83
1733	Gabon	266	AFR	2011	1594034	664.0	355.0	1068.0	11000.0	5700.0	17000.0	72
1734	Gabon	266	AFR	2012	1632572	618.0	324.0	1004.0	10000.0	5300.0	16000.0	63
1735	Gabon	266	AFR	2013	1671711	578.0	294.0	954.0	9700.0	4900.0	16000.0	55
1736	Gambia	270	AFR	1990	916811	105.0	78.0	137.0	970.0	720.0	1300.0	33
1737	Gambia	270	AFR	1991	949479	106.0	79.0	137.0	1000.0	750.0	1300.0	29
1738	Gambia	270	AFR	1992	979666	107.0	80.0	139.0	1100.0	780.0	1400.0	27
1739	Gambia	270	AFR	1993	1008242	110.0	82.0	142.0	1100.0	830.0	1400.0	24
1740	Gambia	270	AFR	1994	1036580	114.0	85.0	147.0	1200.0	880.0	1500.0	23
1741	Gambia	270	AFR	1995	1065746	118.0	88.0	153.0	1300.0	940.0	1600.0	22
1742	Gambia	270	AFR	1996	1095930	124.0	93.0	160.0	1400.0	1000.0	1800.0	22
1743	Gambia	270	AFR	1997	1126986	131.0	98.0	167.0	1500.0	1100.0	1900.0	22
1744	Gambia	270	AFR	1998	1159271	137.0	103.0	175.0	1600.0	1200.0	2000.0	22
1745	Gambia	270	AFR	1999	1193143	141.0	106.0	181.0	1700.0	1300.0	2200.0	23
1746	Gambia	270	AFR	2000	1228863	143.0	108.0	183.0	1800.0	1300.0	2300.0	24

	1747	Gambia	270	AFR	2001	1266691	144.0	109.0	185.0	1800.0	1400.0	2300.0	24
	1748	Gambia	270	AFR	2002	1306667	145.0	109.0	185.0	1900.0	1400.0	2400.0	24
	1749	Gambia	270	AFR	2003	1348548	144.0	109.0	184.0	1900.0	1500.0	2500.0	24
	1750	Gambia	270	AFR	2004	1391934	143.0	108.0	182.0	2000.0	1500.0	2500.0	24
	1751	Gambia	270	AFR	2005	1436549	141.0	107.0	179.0	2000.0	1500.0	2600.0	24
	1752	Gambia	270	AFR	2006	1482324	139.0	106.0	177.0	2100.0	1600.0	2600.0	23
	1753	Gambia	270	AFR	2007	1529406	136.0	103.0	172.0	2100.0	1600.0	2600.0	23
	1754	Gambia	270	AFR	2008	1577984	133.0	101.0	169.0	2100.0	1600.0	2700.0	22
	1755	Gambia	270	AFR	2009	1628332	130.0	99.0	166.0	2100.0	1600.0	2700.0	22
	1756	Gambia	270	AFR	2010	1680640	128.0	97.0	163.0	2200.0	1600.0	2700.0	21
	1757	Gambia	270	AFR	2011	1734966	128.0	97.0	163.0	2200.0	1700.0	2800.0	21
	1758	Gambia	270	AFR	2012	1791225	128.0	97.0	163.0	2300.0	1700.0	2900.0	21
	1759	Gambia	270	AFR	2013	1849285	127.0	96.0	162.0	2300.0	1800.0	3000.0	20
	1808	Ghana	288	AFR	1990	14628693	307.0	136.0	547.0	45000.0	20000.0	80000.0	45
	1809	Ghana	288	AFR	1991	15043053	299.0	140.0	519.0	45000.0	21000.0	78000.0	43
	1810	Ghana	288	AFR	1992	15471695	295.0	143.0	500.0	46000.0	22000.0	77000.0	42
	1811	Ghana	288	AFR	1993	15907265	291.0	145.0	486.0	46000.0	23000.0	77000.0	41
	1812	Ghana	288	AFR	1994	16339278	286.0	142.0	478.0	47000.0	23000.0	78000.0	39
	1813	Ghana	288	AFR	1995	16760926	279.0	139.0	466.0	47000.0	23000.0	78000.0	38
	1814	Ghana	288	AFR	1996	17169151	270.0	136.0	447.0	46000.0	23000.0	77000.0	37
	1815	Ghana	288	AFR	1997	17568461	260.0	133.0	428.0	46000.0	23000.0	75000.0	35
	1816	Ghana	288	AFR	1998	17968830	248.0	129.0	406.0	45000.0	23000.0	73000.0	33
	1817	Ghana	288	AFR	1999	18384302	237.0	123.0	387.0	44000.0	23000.0	71000.0	32
	1818	Ghana	288	AFR	2000	18825034	226.0	118.0	367.0	42000.0	22000.0	69000.0	30
	1819	Ghana	288	AFR	2001	19293392	214.0	113.0	346.0	41000.0	22000.0	67000.0	28
	1820	Ghana	288	AFR	2002	19786307	201.0	107.0	324.0	40000.0	21000.0	64000.0	26
	1821	Ghana	288	AFR	2003	20301686	189.0	101.0	303.0	38000.0	21000.0	61000.0	24
	1822	Ghana	288	AFR	2004	20835514	177.0	96.0	283.0	37000.0	20000.0	59000.0	22
	1823	Ghana	288	AFR	2005	21384034	166.0	90.0	264.0	35000.0	19000.0	56000.0	20
	1824	Ghana	288	AFR	2006	21947779	154.0	84.0	244.0	34000.0	18000.0	54000.0	18
	1825	Ghana	288	AFR	2007	22525659	142.0	78.0	226.0	32000.0	18000.0	51000.0	16
	1826	Ghana	288	AFR	2008	23110139	131.0	72.0	207.0	30000.0	17000.0	48000.0	14
	1827	Ghana	288	AFR	2009	23691533	119.0	65.0	190.0	28000.0	15000.0	45000.0	12
	1828	Ghana	288	AFR	2010	24262901	107.0	57.0	172.0	26000.0	14000.0	42000.0	9
	1829	Ghana	288	AFR	2011	24820706	95.0	49.0	156.0	24000.0	12000.0	39000.0	7
	1830	Ghana	288	AFR	2012	25366462	83.0	40.0	142.0	21000.0	10000.0	36000.0	6
	1831	Ghana	288	AFR	2013	25904598	71.0	30.0	129.0	18000.0	7900.0	33000.0	4
	1952	Guinea	324	AFR	1990	6020113	565.0	261.0	984.0	34000.0	16000.0	59000.0	91
	1953	Guinea	324	AFR	1991	6351760	563.0	263.0	973.0	36000.0	17000.0	62000.0	90
	1954	Guinea	324	AFR	1992	6734242	558.0	263.0	961.0	38000.0	18000.0	65000.0	89
	1955	Guinea	324	AFR	1993	7136110	548.0	259.0	943.0	39000.0	18000.0	67000.0	87
	1956	Guinea	324	AFR	1994	7514053	538.0	255.0	925.0	40000.0	19000.0	69000.0	85
	1957	Guinea	324	AFR	1995	7837173	523.0	249.0	897.0	41000.0	20000.0	70000.0	83
	1958	Guinea	324	AFR	1996	8094751	505.0	242.0	862.0	41000.0	20000.0	70000.0	79
	1959	Guinea	324	AFR	1997	8296478	484.0	235.0	821.0	40000.0	20000.0	68000.0	75
	1960	Guinea	324	AFR	1998	8457221	463.0	227.0	780.0	39000.0	19000.0	66000.0	71
	1961	Guinea	324	AFR	1999	8600911	441.0	218.0	740.0	38000.0	19000.0	64000.0	67
	1962	Guinea	324	AFR	2000	8746128	420.0	209.0	703.0	37000.0	18000.0	61000.0	63
	1963	Guinea	324	AFR	2001	8895353	402.0	203.0	668.0	36000.0	18000.0	59000.0	59
	1964	Guinea	324	AFR	2002	9045748	386.0	197.0	637.0	35000.0	18000.0	58000.0	56
	1965	Guinea	324	AFR	2003	9204581	371.0	191.0	609.0	34000.0	18000.0	56000.0	53
	1966	Guinea	324	AFR	2004	9379621	357.0	186.0	583.0	33000.0	17000.0	55000.0	50
	1967	Guinea	324	AFR	2005	9576331	343.0	180.0	557.0	33000.0	17000.0	53000.0	47
	1968	Guinea	324	AFR	2006	9798963	327.0	173.0	529.0	32000.0	17000.0	52000.0	44
	1969	Guinea	324	AFR	2007	10046967	313.0	167.0	504.0	31000.0	17000.0	51000.0	41

1970	Guinea	324	AFR	2008	10314678	296.0	159.0	474.0	31000.0	16000.0	49000.0	37
1971	Guinea	324	AFR	2009	10593248	284.0	155.0	452.0	30000.0	16000.0	48000.0	35
1972	Guinea	324	AFR	2010	10876033	272.0	148.0	433.0	30000.0	16000.0	47000.0	33
1973	Guinea	324	AFR	2011	11161530	261.0	142.0	416.0	29000.0	16000.0	46000.0	31
1974	Guinea	324	AFR	2012	11451273	251.0	137.0	400.0	29000.0	16000.0	46000.0	29
1975	Guinea	324	AFR	2013	11745189	244.0	133.0	387.0	29000.0	16000.0	45000.0	27
1976	Guinea-Bissau	624	AFR	1990	1017385	452.0	224.0	758.0	4600.0	2300.0	7700.0	60
1977	Guinea-Bissau	624	AFR	1991	1040717	445.0	227.0	735.0	4600.0	2400.0	7600.0	57
1978	Guinea-Bissau	624	AFR	1992	1064691	442.0	227.0	725.0	4700.0	2400.0	7700.0	56
1979	Guinea-Bissau	624	AFR	1993	1089235	442.0	228.0	723.0	4800.0	2500.0	7900.0	55
1980	Guinea-Bissau	624	AFR	1994	1114249	442.0	227.0	726.0	4900.0	2500.0	8100.0	55
1981	Guinea-Bissau	624	AFR	1995	1139667	441.0	227.0	726.0	5000.0	2600.0	8300.0	56
1982	Guinea-Bissau	624	AFR	1996	1165465	441.0	225.0	727.0	5100.0	2600.0	8500.0	57
1983	Guinea-Bissau	624	AFR	1997	1191672	441.0	227.0	726.0	5300.0	2700.0	8600.0	58
1984	Guinea-Bissau	624	AFR	1998	1218336	441.0	226.0	726.0	5400.0	2700.0	8800.0	59
1985	Guinea-Bissau	624	AFR	1999	1245530	444.0	226.0	734.0	5500.0	2800.0	9100.0	61
1986	Guinea-Bissau	624	AFR	2000	1273312	450.0	230.0	743.0	5700.0	2900.0	9500.0	62
1987	Guinea-Bissau	624	AFR	2001	1301748	458.0	236.0	752.0	6000.0	3100.0	9800.0	63
1988	Guinea-Bissau	624	AFR	2002	1330849	465.0	242.0	760.0	6200.0	3200.0	10000.0	63
1989	Guinea-Bissau	624	AFR	2003	1360559	468.0	246.0	761.0	6400.0	3300.0	10000.0	63
1990	Guinea-Bissau	624	AFR	2004	1390791	474.0	250.0	770.0	6600.0	3500.0	11000.0	63
1991	Guinea-Bissau	624	AFR	2005	1421515	477.0	253.0	770.0	6800.0	3600.0	11000.0	63
1992	Guinea-Bissau	624	AFR	2006	1452659	476.0	252.0	769.0	6900.0	3700.0	11000.0	63
1993	Guinea-Bissau	624	AFR	2007	1484337	479.0	255.0	773.0	7100.0	3800.0	11000.0	63
1994	Guinea-Bissau	624	AFR	2008	1516920	481.0	255.0	777.0	7300.0	3900.0	12000.0	63
1995	Guinea-Bissau	624	AFR	2009	1550905	483.0	255.0	782.0	7500.0	4000.0	12000.0	64
1996	Guinea-Bissau	624	AFR	2010	1586624	482.0	253.0	782.0	7600.0	4000.0	12000.0	64
1997	Guinea-Bissau	624	AFR	2011	1624228	488.0	251.0	802.0	7900.0	4100.0	13000.0	65
1998	Guinea-Bissau	624	AFR	2012	1663558	503.0	253.0	838.0	8400.0	4200.0	14000.0	68
1999	Guinea-Bissau	624	AFR	2013	1704255	515.0	251.0	872.0	8800.0	4300.0	15000.0	71
2384	Kenya	404	AFR	1990	23446439	259.0	130.0	431.0	61000.0	31000.0	100000.0	37
2385	Kenya	404	AFR	1991	24237056	232.0	121.0	379.0	56000.0	29000.0	92000.0	32
2386	Kenya	404	AFR	1992	25036941	206.0	112.0	329.0	52000.0	28000.0	82000.0	27
2387	Kenya	404	AFR	1993	25839132	184.0	103.0	288.0	48000.0	27000.0	74000.0	22
2388	Kenya	404	AFR	1994	26634659	170.0	96.0	264.0	45000.0	26000.0	70000.0	18
2389	Kenya	404	AFR	1995	27418077	167.0	95.0	258.0	46000.0	26000.0	71000.0	16
2390	Kenya	404	AFR	1996	28186224	174.0	98.0	270.0	49000.0	28000.0	76000.0	15
2391	Kenya	404	AFR	1997	28943647	189.0	107.0	295.0	55000.0	31000.0	85000.0	15
2392	Kenya	404	AFR	1998	29702246	210.0	118.0	327.0	62000.0	35000.0	97000.0	15
2393	Kenya	404	AFR	1999	30478597	232.0	130.0	363.0	71000.0	40000.0	110000.0	16
2394	Kenya	404	AFR	2000	31285050	254.0	140.0	400.0	79000.0	44000.0	130000.0	18

	2395	Kenya	404	AFR	2001	32126351	275.0	151.0	435.0	88000.0	49000.0	140000.0	19
	2396	Kenya	404	AFR	2002	33000524	295.0	162.0	468.0	97000.0	53000.0	150000.0	20
	2397	Kenya	404	AFR	2003	33905011	312.0	169.0	498.0	110000.0	57000.0	170000.0	21
	2398	Kenya	404	AFR	2004	34834606	326.0	175.0	522.0	110000.0	61000.0	180000.0	21
	2399	Kenya	404	AFR	2005	35785718	335.0	179.0	540.0	120000.0	64000.0	190000.0	22
	2400	Kenya	404	AFR	2006	36757498	335.0	176.0	544.0	120000.0	65000.0	200000.0	21
	2401	Kenya	404	AFR	2007	37752304	327.0	169.0	535.0	120000.0	64000.0	200000.0	20
	2402	Kenya	404	AFR	2008	38773277	310.0	157.0	513.0	120000.0	61000.0	200000.0	19
	2403	Kenya	404	AFR	2009	39824734	296.0	148.0	493.0	120000.0	59000.0	200000.0	18
	2404	Kenya	404	AFR	2010	40909194	285.0	143.0	474.0	120000.0	58000.0	190000.0	18
	2405	Kenya	404	AFR	2011	42027891	279.0	143.0	459.0	120000.0	60000.0	190000.0	18
	2406	Kenya	404	AFR	2012	43178141	280.0	148.0	452.0	120000.0	64000.0	200000.0	19
	2407	Kenya	404	AFR	2013	44353691	283.0	156.0	447.0	130000.0	69000.0	200000.0	20
	2552	Lesotho	426	AFR	1990	1597534	548.0	270.0	922.0	8800.0	4300.0	15000.0	68
	2553	Lesotho	426	AFR	1991	1627900	524.0	270.0	861.0	8500.0	4400.0	14000.0	62
	2554	Lesotho	426	AFR	1992	1660360	505.0	262.0	825.0	8400.0	4400.0	14000.0	56
	2555	Lesotho	426	AFR	1993	1693459	497.0	258.0	814.0	8400.0	4400.0	14000.0	53
	2556	Lesotho	426	AFR	1994	1725118	508.0	266.0	827.0	8800.0	4600.0	14000.0	51
	2557	Lesotho	426	AFR	1995	1753824	536.0	290.0	856.0	9400.0	5100.0	15000.0	53
	2558	Lesotho	426	AFR	1996	1779197	581.0	321.0	917.0	10000.0	5700.0	16000.0	57
	2559	Lesotho	426	AFR	1997	1801679	630.0	350.0	990.0	11000.0	6300.0	18000.0	62
	2560	Lesotho	426	AFR	1998	1821609	678.0	379.0	1061.0	12000.0	6900.0	19000.0	66
	2561	Lesotho	426	AFR	1999	1839611	716.0	406.0	1113.0	13000.0	7500.0	20000.0	68
	2562	Lesotho	426	AFR	2000	1856225	757.0	435.0	1165.0	14000.0	8100.0	22000.0	71
	2563	Lesotho	426	AFR	2001	1871500	791.0	452.0	1221.0	15000.0	8500.0	23000.0	72
	2564	Lesotho	426	AFR	2002	1885487	822.0	471.0	1268.0	15000.0	8900.0	24000.0	74
	2565	Lesotho	426	AFR	2003	1898757	851.0	489.0	1312.0	16000.0	9300.0	25000.0	76
	2566	Lesotho	426	AFR	2004	1912022	873.0	497.0	1351.0	17000.0	9500.0	26000.0	77
	2567	Lesotho	426	AFR	2005	1925844	876.0	494.0	1363.0	17000.0	9500.0	26000.0	76
	2568	Lesotho	426	AFR	2006	1940413	874.0	491.0	1363.0	17000.0	9500.0	26000.0	75
	2569	Lesotho	426	AFR	2007	1955784	841.0	473.0	1311.0	16000.0	9200.0	26000.0	69
	2570	Lesotho	426	AFR	2008	1972199	830.0	470.0	1290.0	16000.0	9300.0	25000.0	69
	2571	Lesotho	426	AFR	2009	1989873	786.0	443.0	1224.0	16000.0	8800.0	24000.0	63
	2572	Lesotho	426	AFR	2010	2008921	776.0	437.0	1209.0	16000.0	8800.0	24000.0	63
	2573	Lesotho	426	AFR	2011	2029516	744.0	417.0	1164.0	15000.0	8500.0	24000.0	61
	2574	Lesotho	426	AFR	2012	2051545	678.0	373.0	1073.0	14000.0	7700.0	22000.0	53
	2575	Lesotho	426	AFR	2013	2074465	613.0	327.0	987.0	13000.0	6800.0	20000.0	46
	2576	Liberia	430	AFR	1990	2102877	332.0	171.0	545.0	7000.0	3600.0	11000.0	38
	2577	Liberia	430	AFR	1991	2066060	346.0	179.0	568.0	7200.0	3700.0	12000.0	42
	2578	Liberia	430	AFR	1992	2028672	359.0	185.0	590.0	7300.0	3800.0	12000.0	46
	2579	Liberia	430	AFR	1993	2006349	370.0	189.0	610.0	7400.0	3800.0	12000.0	49
	2580	Liberia	430	AFR	1994	2019148	378.0	192.0	627.0	7600.0	3900.0	13000.0	52
	2581	Liberia	430	AFR	1995	2079921	385.0	194.0	641.0	8000.0	4000.0	13000.0	55
	2582	Liberia	430	AFR	1996	2197801	388.0	194.0	649.0	8500.0	4300.0	14000.0	57
	2583	Liberia	430	AFR	1997	2365290	388.0	192.0	652.0	9200.0	4500.0	15000.0	57
	2584	Liberia	430	AFR	1998	2558085	384.0	192.0	642.0	9800.0	4900.0	16000.0	57
	2585	Liberia	430	AFR	1999	2741755	379.0	190.0	631.0	10000.0	5200.0	17000.0	56
	2586	Liberia	430	AFR	2000	2891968	373.0	190.0	617.0	11000.0	5500.0	18000.0	55
	2587	Liberia	430	AFR	2001	2998770	371.0	191.0	609.0	11000.0	5700.0	18000.0	53
	2588	Liberia	430	AFR	2002	3070673	372.0	196.0	605.0	11000.0	6000.0	19000.0	52
	2589	Liberia	430	AFR	2003	3124222	375.0	199.0	607.0	12000.0	6200.0	19000.0	51
	2590	Liberia	430	AFR	2004	3184643	380.0	204.0	611.0	12000.0	6500.0	19000.0	50
	2591	Liberia	430	AFR	2005	3269786	387.0	209.0	619.0	13000.0	6800.0	20000.0	48
	2592	Liberia	430	AFR	2006	3384791	393.0	214.0	626.0	13000.0	7300.0	21000.0	48
	2593	Liberia	430	AFR	2007	3522294	400.0	217.0	638.0	14000.0	7700.0	22000.0	48

2594	Liberia	430	AFR	2008	3672714	408.0	222.0	649.0	15000.0	8200.0	24000.0	47
2595	Liberia	430	AFR	2009	3821440	415.0	226.0	658.0	16000.0	8700.0	25000.0	47
2596	Liberia	430	AFR	2010	3957990	423.0	230.0	675.0	17000.0	9100.0	27000.0	48
2597	Liberia	430	AFR	2011	4079697	433.0	234.0	692.0	18000.0	9500.0	28000.0	48
2598	Liberia	430	AFR	2012	4190435	441.0	238.0	706.0	18000.0	10000.0	30000.0	49
2599	Liberia	430	AFR	2013	4294077	446.0	238.0	717.0	19000.0	10000.0	31000.0	49
2672	Madagascar	450	AFR	1990	11545782	909.0	415.0	1591.0	100000.0	48000.0	180000.0	148
2673	Madagascar	450	AFR	1991	11898267	861.0	401.0	1490.0	100000.0	48000.0	180000.0	138
2674	Madagascar	450	AFR	1992	12263899	814.0	387.0	1395.0	100000.0	47000.0	170000.0	128
2675	Madagascar	450	AFR	1993	12643864	769.0	372.0	1305.0	97000.0	47000.0	160000.0	118
2676	Madagascar	450	AFR	1994	13039754	727.0	355.0	1227.0	95000.0	46000.0	160000.0	109
2677	Madagascar	450	AFR	1995	13452526	691.0	341.0	1160.0	93000.0	46000.0	160000.0	101
2678	Madagascar	450	AFR	1996	13882646	657.0	328.0	1098.0	91000.0	46000.0	150000.0	95
2679	Madagascar	450	AFR	1997	14329239	630.0	316.0	1050.0	90000.0	45000.0	150000.0	91
2680	Madagascar	450	AFR	1998	14790245	606.0	307.0	1006.0	90000.0	45000.0	150000.0	87
2681	Madagascar	450	AFR	1999	15262817	589.0	300.0	973.0	90000.0	46000.0	150000.0	84
2682	Madagascar	450	AFR	2000	15744811	575.0	292.0	950.0	90000.0	46000.0	150000.0	81
2683	Madagascar	450	AFR	2001	16235767	558.0	283.0	923.0	91000.0	46000.0	150000.0	78
2684	Madagascar	450	AFR	2002	16736029	541.0	276.0	892.0	90000.0	46000.0	150000.0	75
2685	Madagascar	450	AFR	2003	17245275	522.0	269.0	856.0	90000.0	46000.0	150000.0	72
2686	Madagascar	450	AFR	2004	17763367	505.0	262.0	826.0	90000.0	46000.0	150000.0	70
2687	Madagascar	450	AFR	2005	18290394	489.0	254.0	799.0	89000.0	46000.0	150000.0	67
2688	Madagascar	450	AFR	2006	18826126	476.0	248.0	776.0	90000.0	47000.0	150000.0	64
2689	Madagascar	450	AFR	2007	19371023	462.0	242.0	753.0	90000.0	47000.0	150000.0	62
2690	Madagascar	450	AFR	2008	19926785	451.0	237.0	733.0	90000.0	47000.0	150000.0	60
2691	Madagascar	450	AFR	2009	20495695	442.0	232.0	717.0	90000.0	48000.0	150000.0	58
2692	Madagascar	450	AFR	2010	21079532	432.0	227.0	703.0	91000.0	48000.0	150000.0	56
2693	Madagascar	450	AFR	2011	21678934	426.0	224.0	692.0	92000.0	48000.0	150000.0	55
2694	Madagascar	450	AFR	2012	22293914	419.0	219.0	682.0	93000.0	49000.0	150000.0	54
2695	Madagascar	450	AFR	2013	22924851	413.0	216.0	671.0	95000.0	50000.0	150000.0	52
2696	Malawi	454	AFR	1990	9447123	339.0	171.0	562.0	32000.0	16000.0	53000.0	40
2697	Malawi	454	AFR	1991	9657518	335.0	179.0	538.0	32000.0	17000.0	52000.0	38
2698	Malawi	454	AFR	1992	9759434	342.0	188.0	541.0	33000.0	18000.0	53000.0	38
2699	Malawi	454	AFR	1993	9800635	356.0	199.0	557.0	35000.0	20000.0	55000.0	39
2700	Malawi	454	AFR	1994	9851737	370.0	206.0	581.0	36000.0	20000.0	57000.0	40
2701	Malawi	454	AFR	1995	9964065	380.0	211.0	597.0	38000.0	21000.0	59000.0	40
2702	Malawi	454	AFR	1996	10153315	382.0	213.0	599.0	39000.0	22000.0	61000.0	40
2703	Malawi	454	AFR	1997	10404259	378.0	214.0	588.0	39000.0	22000.0	61000.0	38
2704	Malawi	454	AFR	1998	10700180	368.0	210.0	569.0	39000.0	22000.0	61000.0	37
2705	Malawi	454	AFR	1999	11012707	355.0	201.0	552.0	39000.0	22000.0	61000.0	34
2706	Malawi	454	AFR	2000	11321496	341.0	193.0	530.0	39000.0	22000.0	60000.0	32
2707	Malawi	454	AFR	2001	11623166	328.0	186.0	508.0	38000.0	22000.0	59000.0	30
2708	Malawi	454	AFR	2002	11926778	314.0	179.0	485.0	37000.0	21000.0	58000.0	28
2709	Malawi	454	AFR	2003	12238739	299.0	171.0	462.0	37000.0	21000.0	57000.0	26
2710	Malawi	454	AFR	2004	12569091	283.0	160.0	439.0	36000.0	20000.0	55000.0	24
2711	Malawi	454	AFR	2005	12924746	267.0	152.0	415.0	35000.0	20000.0	54000.0	22
2712	Malawi	454	AFR	2006	13307535	249.0	141.0	387.0	33000.0	19000.0	52000.0	20
2713	Malawi	454	AFR	2007	13713758	230.0	131.0	357.0	32000.0	18000.0	49000.0	18
2714	Malawi	454	AFR	2008	14138207	210.0	118.0	327.0	30000.0	17000.0	46000.0	16
2715	Malawi	454	AFR	2009	14573338	190.0	104.0	302.0	28000.0	15000.0	44000.0	14
2716	Malawi	454	AFR	2010	15013694	172.0	91.0	277.0	26000.0	14000.0	42000.0	13
2717	Malawi	454	AFR	2011	15457531	154.0	79.0	254.0	24000.0	12000.0	39000.0	11
2718	Malawi	454	AFR	2012	15906483	143.0	72.0	239.0	23000.0	11000.0	38000.0	10
2719	Malawi	454	AFR	2013	16362567	135.0	67.0	226.0	22000.0	11000.0	37000.0	9
2768	Mali	466	AFR	1990	7964066	143.0	75.0	233.0	11000.0	5900.0	19000.0	19

2769	Mali	466	AFR	1991	8130473	142.0	74.0	230.0	12000.0	6000.0	19000.0	19
2770	Mali	466	AFR	1992	8322743	141.0	74.0	229.0	12000.0	6200.0	19000.0	19
2771	Mali	466	AFR	1993	8535338	141.0	75.0	228.0	12000.0	6400.0	19000.0	18
2772	Mali	466	AFR	1994	8759442	140.0	74.0	227.0	12000.0	6500.0	20000.0	18
2773	Mali	466	AFR	1995	8988853	138.0	73.0	224.0	12000.0	6600.0	20000.0	18
2774	Mali	466	AFR	1996	9222157	136.0	72.0	220.0	13000.0	6700.0	20000.0	17
2775	Mali	466	AFR	1997	9462256	133.0	71.0	215.0	13000.0	6700.0	20000.0	17
2776	Mali	466	AFR	1998	9712365	129.0	69.0	208.0	13000.0	6700.0	20000.0	16
2777	Mali	466	AFR	1999	9977308	127.0	68.0	204.0	13000.0	6800.0	20000.0	15
2778	Mali	466	AFR	2000	10260577	124.0	67.0	200.0	13000.0	6800.0	20000.0	15
2779	Mali	466	AFR	2001	10562768	121.0	65.0	195.0	13000.0	6900.0	21000.0	14
2780	Mali	466	AFR	2002	10882662	118.0	63.0	190.0	13000.0	6900.0	21000.0	14
2781	Mali	466	AFR	2003	11219737	115.0	62.0	185.0	13000.0	6900.0	21000.0	13
2782	Mali	466	AFR	2004	11572936	112.0	60.0	180.0	13000.0	7000.0	21000.0	13
2783	Mali	466	AFR	2005	11941258	108.0	58.0	174.0	13000.0	6900.0	21000.0	12
2784	Mali	466	AFR	2006	12325545	105.0	56.0	168.0	13000.0	6900.0	21000.0	12
2785	Mali	466	AFR	2007	12725629	101.0	54.0	163.0	13000.0	6900.0	21000.0	11
2786	Mali	466	AFR	2008	13138299	98.0	52.0	159.0	13000.0	6900.0	21000.0	10
2787	Mali	466	AFR	2009	13559296	96.0	51.0	155.0	13000.0	6900.0	21000.0	10
2788	Mali	466	AFR	2010	13985961	94.0	50.0	153.0	13000.0	7000.0	21000.0	9
2789	Mali	466	AFR	2011	14416737	94.0	50.0	151.0	14000.0	7200.0	22000.0	9
2790	Mali	466	AFR	2012	14853572	93.0	49.0	150.0	14000.0	7300.0	22000.0	10
2791	Mali	466	AFR	2013	15301650	92.0	49.0	149.0	14000.0	7500.0	23000.0	10
2840	Mauritania	478	AFR	1990	2024163	777.0	384.0	1306.0	16000.0	7800.0	26000.0	99
2841	Mauritania	478	AFR	1991	2081380	739.0	376.0	1223.0	15000.0	7800.0	25000.0	95
2842	Mauritania	478	AFR	1992	2140957	700.0	358.0	1155.0	15000.0	7700.0	25000.0	90
2843	Mauritania	478	AFR	1993	2202966	663.0	341.0	1089.0	15000.0	7500.0	24000.0	85
2844	Mauritania	478	AFR	1994	2267433	624.0	318.0	1031.0	14000.0	7200.0	23000.0	80
2845	Mauritania	478	AFR	1995	2334388	591.0	299.0	982.0	14000.0	7000.0	23000.0	76
2846	Mauritania	478	AFR	1996	2403805	558.0	282.0	926.0	13000.0	6800.0	22000.0	71
2847	Mauritania	478	AFR	1997	2475726	525.0	267.0	868.0	13000.0	6600.0	21000.0	67
2848	Mauritania	478	AFR	1998	2550307	496.0	255.0	815.0	13000.0	6500.0	21000.0	64
2849	Mauritania	478	AFR	1999	2627739	470.0	243.0	770.0	12000.0	6400.0	20000.0	60
2850	Mauritania	478	AFR	2000	2708095	443.0	228.0	728.0	12000.0	6200.0	20000.0	57
2851	Mauritania	478	AFR	2001	2791403	416.0	216.0	680.0	12000.0	6000.0	19000.0	53
2852	Mauritania	478	AFR	2002	2877431	388.0	201.0	637.0	11000.0	5800.0	18000.0	50
2853	Mauritania	478	AFR	2003	2965667	364.0	190.0	594.0	11000.0	5600.0	18000.0	46
2854	Mauritania	478	AFR	2004	3055425	340.0	177.0	555.0	10000.0	5400.0	17000.0	43
2855	Mauritania	478	AFR	2005	3146164	318.0	165.0	521.0	10000.0	5200.0	16000.0	41
2856	Mauritania	478	AFR	2006	3237713	299.0	156.0	488.0	9700.0	5000.0	16000.0	38
2857	Mauritania	478	AFR	2007	3330037	281.0	146.0	459.0	9400.0	4900.0	15000.0	36
2858	Mauritania	478	AFR	2008	3422901	266.0	138.0	435.0	9100.0	4700.0	15000.0	34
2859	Mauritania	478	AFR	2009	3516077	252.0	130.0	413.0	8900.0	4600.0	15000.0	32
2860	Mauritania	478	AFR	2010	3609420	239.0	123.0	391.0	8600.0	4400.0	14000.0	30
2861	Mauritania	478	AFR	2011	3702763	226.0	116.0	372.0	8400.0	4300.0	14000.0	29
2862	Mauritania	478	AFR	2012	3796141	214.0	108.0	354.0	8100.0	4100.0	13000.0	27
2863	Mauritania	478	AFR	2013	3889880	203.0	100.0	341.0	7900.0	3900.0	13000.0	26
2864	Mauritius	480	AFR	1990	1055865	52.0	26.0	86.0	540.0	270.0	910.0	2
2865	Mauritius	480	AFR	1991	1068409	51.0	26.0	84.0	540.0	280.0	900.0	2
2866	Mauritius	480	AFR	1992	1082877	50.0	26.0	82.0	540.0	280.0	890.0	2
2867	Mauritius	480	AFR	1993	1098471	49.0	25.0	80.0	540.0	280.0	880.0	1
2868	Mauritius	480	AFR	1994	1114033	48.0	25.0	79.0	540.0	280.0	880.0	1
2869	Mauritius	480	AFR	1995	1128676	47.0	25.0	77.0	530.0	280.0	870.0	1
2870	Mauritius	480	AFR	1996	1142191	47.0	24.0	76.0	530.0	280.0	870.0	0

2871	Mauritius	480	AFR	1997	1154701	46.0	24.0	74.0	530.0	280.0	860.0	2
2872	Mauritius	480	AFR	1998	1166070	45.0	23.0	72.0	520.0	270.0	840.0	0
2873	Mauritius	480	AFR	1999	1176227	43.0	23.0	70.0	510.0	270.0	830.0	1
2874	Mauritius	480	AFR	2000	1185143	42.0	22.0	68.0	490.0	260.0	800.0	0
2875	Mauritius	480	AFR	2001	1192719	40.0	21.0	65.0	480.0	260.0	780.0	0
2876	Mauritius	480	AFR	2002	1198972	40.0	21.0	64.0	480.0	250.0	770.0	0
2877	Mauritius	480	AFR	2003	1204161	39.0	21.0	62.0	470.0	250.0	750.0	0
2878	Mauritius	480	AFR	2004	1208653	38.0	20.0	62.0	460.0	250.0	740.0	1
2879	Mauritius	480	AFR	2005	1212752	37.0	20.0	60.0	450.0	240.0	730.0	1
2880	Mauritius	480	AFR	2006	1216518	37.0	19.0	59.0	450.0	240.0	720.0	0
2881	Mauritius	480	AFR	2007	1219976	36.0	19.0	58.0	440.0	230.0	710.0	1
2882	Mauritius	480	AFR	2008	1223336	35.0	19.0	57.0	430.0	230.0	700.0	1
2883	Mauritius	480	AFR	2009	1226841	35.0	18.0	56.0	420.0	230.0	690.0	1
2884	Mauritius	480	AFR	2010	1230659	34.0	18.0	54.0	410.0	220.0	670.0	1
2885	Mauritius	480	AFR	2011	1234910	33.0	18.0	53.0	410.0	220.0	660.0	1
2886	Mauritius	480	AFR	2012	1239557	32.0	17.0	52.0	400.0	210.0	650.0	1
2887	Mauritius	480	AFR	2013	1244403	32.0	17.0	51.0	390.0	210.0	630.0	1
3041	Mozambique	508	AFR	1990	13567959	791.0	272.0	1580.0	110000.0	37000.0	210000.0	118
3042	Mozambique	508	AFR	1991	13893546	815.0	313.0	1550.0	110000.0	43000.0	220000.0	122
3043	Mozambique	508	AFR	1992	14350459	826.0	346.0	1510.0	120000.0	50000.0	220000.0	124
3044	Mozambique	508	AFR	1993	14893218	830.0	361.0	1490.0	120000.0	54000.0	220000.0	125
3045	Mozambique	508	AFR	1994	15453464	823.0	353.0	1485.0	130000.0	55000.0	230000.0	124
3046	Mozambique	508	AFR	1995	15981571	809.0	344.0	1468.0	130000.0	55000.0	230000.0	122
3047	Mozambique	508	AFR	1996	16463426	787.0	349.0	1398.0	130000.0	57000.0	230000.0	118
3048	Mozambique	508	AFR	1997	16914628	753.0	344.0	1318.0	130000.0	58000.0	220000.0	112
3049	Mozambique	508	AFR	1998	17350739	719.0	341.0	1234.0	120000.0	59000.0	210000.0	106
3050	Mozambique	508	AFR	1999	17798102	680.0	324.0	1165.0	120000.0	58000.0	210000.0	99
3051	Mozambique	508	AFR	2000	18275618	642.0	316.0	1082.0	120000.0	58000.0	200000.0	92
3052	Mozambique	508	AFR	2001	18785719	610.0	309.0	1010.0	110000.0	58000.0	190000.0	85
3053	Mozambique	508	AFR	2002	19319894	578.0	298.0	949.0	110000.0	58000.0	180000.0	79
3054	Mozambique	508	AFR	2003	19873460	556.0	290.0	906.0	110000.0	58000.0	180000.0	75
3055	Mozambique	508	AFR	2004	20438827	543.0	287.0	877.0	110000.0	59000.0	180000.0	71
3056	Mozambique	508	AFR	2005	21010376	530.0	282.0	855.0	110000.0	59000.0	180000.0	69
3057	Mozambique	508	AFR	2006	21587317	524.0	283.0	838.0	110000.0	61000.0	180000.0	67
3058	Mozambique	508	AFR	2007	22171404	523.0	284.0	834.0	120000.0	63000.0	180000.0	66
3059	Mozambique	508	AFR	2008	22762525	526.0	288.0	835.0	120000.0	65000.0	190000.0	66
3060	Mozambique	508	AFR	2009	23361025	520.0	285.0	823.0	120000.0	67000.0	190000.0	65
3061	Mozambique	508	AFR	2010	23967265	518.0	285.0	819.0	120000.0	68000.0	200000.0	64
3062	Mozambique	508	AFR	2011	24581367	528.0	290.0	835.0	130000.0	71000.0	210000.0	65
3063	Mozambique	508	AFR	2012	25203395	537.0	293.0	853.0	140000.0	74000.0	210000.0	66
3064	Mozambique	508	AFR	2013	25833752	559.0	303.0	893.0	140000.0	78000.0	230000.0	69
3089	Namibia	516	AFR	1990	1415447	818.0	401.0	1380.0	12000.0	5700.0	20000.0	116
3090	Namibia	516	AFR	1991	1466152	701.0	362.0	1148.0	10000.0	5300.0	17000.0	92
3091	Namibia	516	AFR	1992	1513689	592.0	314.0	956.0	9000.0	4800.0	14000.0	68
3092	Namibia	516	AFR	1993	1559480	539.0	283.0	875.0	8400.0	4400.0	14000.0	53
3093	Namibia	516	AFR	1994	1605828	571.0	299.0	928.0	9200.0	4800.0	15000.0	52
3094	Namibia	516	AFR	1995	1654214	704.0	379.0	1126.0	12000.0	6300.0	19000.0	67
3095	Namibia	516	AFR	1996	1705309	923.0	508.0	1459.0	16000.0	8700.0	25000.0	98
3096	Namibia	516	AFR	1997	1757969	1166.0	644.0	1838.0	20000.0	11000.0	32000.0	132
3097	Namibia	516	AFR	1998	1809719	1371.0	698.0	2264.0	25000.0	13000.0	41000.0	161
3098	Namibia	516	AFR	1999	1857149	1510.0	732.0	2558.0	28000.0	14000.0	48000.0	180
3099	Namibia	516	AFR	2000	1897953	1578.0	720.0	2759.0	30000.0	14000.0	52000.0	187
3100	Namibia	516	AFR	2001	1931282	1589.0	692.0	2844.0	31000.0	13000.0	55000.0	185
3101	Namibia	516	AFR	2002	1958303	1565.0	659.0	2848.0	31000.0	13000.0	56000.0	178
3102	Namibia	516	AFR	2003	1981237	1521.0	628.0	2796.0	30000.0	12000.0	55000.0	169

3103	Namibia	516	AFR	2004	2003320	1463.0	613.0	2671.0	29000.0	12000.0	54000.0	159
3104	Namibia	516	AFR	2005	2027026	1389.0	609.0	2481.0	28000.0	12000.0	50000.0	147
3105	Namibia	516	AFR	2006	2052931	1292.0	612.0	2217.0	27000.0	13000.0	46000.0	133
3106	Namibia	516	AFR	2007	2080700	1166.0	591.0	1931.0	24000.0	12000.0	40000.0	116
3107	Namibia	516	AFR	2008	2110791	994.0	522.0	1614.0	21000.0	11000.0	34000.0	93
3108	Namibia	516	AFR	2009	2143498	841.0	473.0	1312.0	18000.0	10000.0	28000.0	73
3109	Namibia	516	AFR	2010	2178967	719.0	398.0	1133.0	16000.0	8700.0	25000.0	58
3110	Namibia	516	AFR	2011	2217618	658.0	361.0	1040.0	15000.0	8000.0	23000.0	53
3111	Namibia	516	AFR	2012	2259393	653.0	361.0	1030.0	15000.0	8100.0	23000.0	55
3112	Namibia	516	AFR	2013	2303315	651.0	357.0	1031.0	15000.0	8200.0	24000.0	57
3277	Niger	562	AFR	1990	7753907	834.0	382.0	1458.0	65000.0	30000.0	110000.0	132
3278	Niger	562	AFR	1991	8004058	799.0	366.0	1396.0	64000.0	29000.0	110000.0	129
3279	Niger	562	AFR	1992	8270248	756.0	347.0	1321.0	63000.0	29000.0	110000.0	123
3280	Niger	562	AFR	1993	8552812	710.0	326.0	1241.0	61000.0	28000.0	110000.0	116
3281	Niger	562	AFR	1994	8851763	660.0	303.0	1152.0	58000.0	27000.0	100000.0	108
3282	Niger	562	AFR	1995	9167078	608.0	279.0	1063.0	56000.0	26000.0	97000.0	99
3283	Niger	562	AFR	1996	9499605	557.0	257.0	969.0	53000.0	24000.0	92000.0	91
3284	Niger	562	AFR	1997	9849621	506.0	237.0	875.0	50000.0	23000.0	86000.0	82
3285	Niger	562	AFR	1998	10215806	460.0	219.0	788.0	47000.0	22000.0	81000.0	74
3286	Niger	562	AFR	1999	10596258	419.0	201.0	714.0	44000.0	21000.0	76000.0	66
3287	Niger	562	AFR	2000	10989815	381.0	185.0	646.0	42000.0	20000.0	71000.0	59
3288	Niger	562	AFR	2001	11396434	348.0	172.0	586.0	40000.0	20000.0	67000.0	52
3289	Niger	562	AFR	2002	11817297	319.0	160.0	532.0	38000.0	19000.0	63000.0	47
3290	Niger	562	AFR	2003	12254040	294.0	150.0	486.0	36000.0	18000.0	60000.0	42
3291	Niger	562	AFR	2004	12708897	270.0	139.0	444.0	34000.0	18000.0	56000.0	38
3292	Niger	562	AFR	2005	13183798	250.0	130.0	409.0	33000.0	17000.0	54000.0	34
3293	Niger	562	AFR	2006	13679705	232.0	122.0	376.0	32000.0	17000.0	51000.0	30
3294	Niger	562	AFR	2007	14197289	215.0	114.0	347.0	31000.0	16000.0	49000.0	27
3295	Niger	562	AFR	2008	14737895	201.0	108.0	323.0	30000.0	16000.0	48000.0	25
3296	Niger	562	AFR	2009	15302948	189.0	101.0	304.0	29000.0	15000.0	47000.0	23
3297	Niger	562	AFR	2010	15893746	180.0	96.0	289.0	29000.0	15000.0	46000.0	21
3298	Niger	562	AFR	2011	16511462	171.0	91.0	276.0	28000.0	15000.0	46000.0	19
3299	Niger	562	AFR	2012	17157042	164.0	87.0	265.0	28000.0	15000.0	46000.0	18
3300	Niger	562	AFR	2013	17831270	159.0	83.0	257.0	28000.0	15000.0	46000.0	17
3301	Nigeria	566	AFR	1990	95617350	325.0	241.0	420.0	310000.0	230000.0	400000.0	99
3302	Nigeria	566	AFR	1991	98085373	324.0	245.0	413.0	320000.0	240000.0	410000.0	100
3303	Nigeria	566	AFR	1992	100592242	326.0	248.0	414.0	330000.0	250000.0	420000.0	101
3304	Nigeria	566	AFR	1993	103144749	327.0	249.0	416.0	340000.0	260000.0	430000.0	101
3305	Nigeria	566	AFR	1994	105752796	329.0	248.0	420.0	350000.0	260000.0	440000.0	102
3306	Nigeria	566	AFR	1995	108424827	332.0	250.0	424.0	360000.0	270000.0	460000.0	103
3307	Nigeria	566	AFR	1996	111166210	334.0	252.0	428.0	370000.0	280000.0	480000.0	103
3308	Nigeria	566	AFR	1997	113979481	337.0	257.0	428.0	380000.0	290000.0	490000.0	104
3309	Nigeria	566	AFR	1998	116867371	338.0	259.0	428.0	400000.0	300000.0	500000.0	104
3310	Nigeria	566	AFR	1999	119831888	339.0	259.0	430.0	410000.0	310000.0	520000.0	103
3311	Nigeria	566	AFR	2000	122876727	340.0	261.0	429.0	420000.0	320000.0	530000.0	103
3312	Nigeria	566	AFR	2001	126004992	340.0	262.0	427.0	430000.0	330000.0	540000.0	102
3313	Nigeria	566	AFR	2002	129224641	338.0	262.0	422.0	440000.0	340000.0	550000.0	101
3314	Nigeria	566	AFR	2003	132550146	336.0	262.0	420.0	450000.0	350000.0	560000.0	100
3315	Nigeria	566	AFR	2004	135999250	334.0	260.0	417.0	450000.0	350000.0	570000.0	98
3316	Nigeria	566	AFR	2005	139585891	333.0	259.0	415.0	460000.0	360000.0	580000.0	97
3317	Nigeria	566	AFR	2006	143314909	329.0	258.0	410.0	470000.0	370000.0	590000.0	96
3318	Nigeria	566	AFR	2007	147187353	328.0	257.0	408.0	480000.0	380000.0	600000.0	95
3319	Nigeria	566	AFR	2008	151208080	325.0	254.0	405.0	490000.0	380000.0	610000.0	94
3320	Nigeria	566	AFR	2009	155381020	324.0	253.0	404.0	500000.0	390000.0	630000.0	94



3321	Nigeria	566	AFR	2010	159707780	323.0	251.0	403.0	520000.0	400000.0	640000.0	93
3322	Nigeria	566	AFR	2011	164192925	322.0	249.0	403.0	530000.0	410000.0	660000.0	93
3323	Nigeria	566	AFR	2012	168833776	323.0	246.0	410.0	550000.0	420000.0	690000.0	93
3324	Nigeria	566	AFR	2013	173615345	326.0	246.0	418.0	570000.0	430000.0	730000.0	94
3781	Rwanda	646	AFR	1990	7214696	96.0	69.0	126.0	6900.0	5000.0	9100.0	5
3782	Rwanda	646	AFR	1991	6973664	89.0	64.0	117.0	6200.0	4500.0	8200.0	5
3783	Rwanda	646	AFR	1992	6545100	86.0	62.0	113.0	5600.0	4100.0	7400.0	4
3784	Rwanda	646	AFR	1993	6066268	85.0	62.0	112.0	5200.0	3800.0	6800.0	4
3785	Rwanda	646	AFR	1994	5728464	87.0	64.0	114.0	5000.0	3700.0	6500.0	4
3786	Rwanda	646	AFR	1995	5663838	91.0	67.0	118.0	5100.0	3800.0	6700.0	4
3787	Rwanda	646	AFR	1996	5929575	94.0	69.0	123.0	5600.0	4100.0	7300.0	5
3788	Rwanda	646	AFR	1997	6470628	96.0	71.0	126.0	6200.0	4600.0	8200.0	6
3789	Rwanda	646	AFR	1998	7169658	98.0	71.0	129.0	7000.0	5100.0	9200.0	6
3790	Rwanda	646	AFR	1999	7853015	101.0	73.0	132.0	7900.0	5800.0	10000.0	7
3791	Rwanda	646	AFR	2000	8395577	104.0	76.0	137.0	8700.0	6400.0	11000.0	7
3792	Rwanda	646	AFR	2001	8760003	107.0	78.0	141.0	9400.0	6900.0	12000.0	7
3793	Rwanda	646	AFR	2002	8987523	110.0	80.0	144.0	9900.0	7200.0	13000.0	7
3794	Rwanda	646	AFR	2003	9126167	112.0	82.0	147.0	10000.0	7500.0	13000.0	7
3795	Rwanda	646	AFR	2004	9254379	114.0	83.0	149.0	11000.0	7700.0	14000.0	7
3796	Rwanda	646	AFR	2005	9429457	115.0	84.0	152.0	11000.0	7900.0	14000.0	7
3797	Rwanda	646	AFR	2006	9660946	119.0	86.0	157.0	11000.0	8300.0	15000.0	8
3798	Rwanda	646	AFR	2007	9928143	118.0	85.0	157.0	12000.0	8500.0	16000.0	8
3799	Rwanda	646	AFR	2008	10222961	115.0	83.0	152.0	12000.0	8500.0	16000.0	8
3800	Rwanda	646	AFR	2009	10529668	111.0	80.0	147.0	12000.0	8500.0	16000.0	8
3801	Rwanda	646	AFR	2010	10836732	107.0	78.0	142.0	12000.0	8400.0	15000.0	8
3802	Rwanda	646	AFR	2011	11144315	102.0	74.0	135.0	11000.0	8200.0	15000.0	7
3803	Rwanda	646	AFR	2012	11457801	95.0	69.0	125.0	11000.0	7900.0	14000.0	7
3804	Rwanda	646	AFR	2013	11776522	89.0	65.0	117.0	10000.0	7600.0	14000.0	6
3925	Sao Tome and Principe	678	AFR	1990	117395	255.0	128.0	426.0	300.0	150.0	500.0	37
3926	Sao Tome and Principe	678	AFR	1991	120154	248.0	126.0	411.0	300.0	150.0	490.0	36
3927	Sao Tome and Principe	678	AFR	1992	122929	242.0	125.0	397.0	300.0	150.0	490.0	34
3928	Sao Tome and Principe	678	AFR	1993	125628	235.0	122.0	384.0	300.0	150.0	480.0	33
3929	Sao Tome and Principe	678	AFR	1994	128135	227.0	118.0	369.0	290.0	150.0	470.0	31
3930	Sao Tome and Principe	678	AFR	1995	130378	220.0	115.0	357.0	290.0	150.0	470.0	29
3931	Sao Tome and Principe	678	AFR	1996	132323	213.0	112.0	346.0	280.0	150.0	460.0	25
3932	Sao Tome and Principe	678	AFR	1997	134029	206.0	109.0	333.0	280.0	150.0	450.0	22
3933	Sao Tome and Principe	678	AFR	1998	135650	198.0	106.0	320.0	270.0	140.0	430.0	18
3934	Sao Tome and Principe	678	AFR	1999	137396	185.0	99.0	298.0	250.0	140.0	410.0	14
3935	Sao Tome and Principe	678	AFR	2000	139428	171.0	92.0	274.0	240.0	130.0	380.0	10
3936	Sao Tome and Principe	678	AFR	2001	141783	158.0	83.0	256.0	220.0	120.0	360.0	7
3937	Sao Tome and Principe	678	AFR	2002	144447	150.0	79.0	243.0	220.0	110.0	350.0	5
3938	Sao Tome and Principe	678	AFR	2003	147455	143.0	75.0	233.0	210.0	110.0	340.0	4
3939	Sao Tome and Principe	678	AFR	2004	150842	139.0	73.0	225.0	210.0	110.0	340.0	4
3940	Sao Tome and Principe	678	AFR	2005	154615	136.0	72.0	221.0	210.0	110.0	340.0	5
3941	Sao Tome and Principe	678	AFR	2006	158806	135.0	72.0	218.0	210.0	110.0	350.0	7
	Sao Tome											

	3942	and Principe	678	AFR	2007	163390	134.0	71.0	215.0	220.0	120.0	350.0	9
	3943	Sao Tome and Principe	678	AFR	2008	168253	131.0	70.0	211.0	220.0	120.0	360.0	12
	3944	Sao Tome and Principe	678	AFR	2009	173240	128.0	69.0	207.0	220.0	120.0	360.0	13
	3945	Sao Tome and Principe	678	AFR	2010	178228	126.0	67.0	203.0	220.0	120.0	360.0	14
	3946	Sao Tome and Principe	678	AFR	2011	183177	121.0	64.0	196.0	220.0	120.0	360.0	13
	3947	Sao Tome and Principe	678	AFR	2012	188098	118.0	62.0	191.0	220.0	120.0	360.0	12
	3948	Sao Tome and Principe	678	AFR	2013	192993	114.0	59.0	187.0	220.0	110.0	360.0	9
	3973	Senegal	686	AFR	1990	7514110	221.0	117.0	358.0	17000.0	8800.0	27000.0	26
	3974	Senegal	686	AFR	1991	7749606	221.0	118.0	356.0	17000.0	9100.0	28000.0	25
	3975	Senegal	686	AFR	1992	7990968	225.0	120.0	363.0	18000.0	9600.0	29000.0	26
	3976	Senegal	686	AFR	1993	8234586	232.0	123.0	374.0	19000.0	10000.0	31000.0	26
	3977	Senegal	686	AFR	1994	8475766	240.0	128.0	387.0	20000.0	11000.0	33000.0	27
	3978	Senegal	686	AFR	1995	8711528	247.0	131.0	399.0	22000.0	11000.0	35000.0	29
	3979	Senegal	686	AFR	1996	8940298	253.0	135.0	408.0	23000.0	12000.0	36000.0	30
	3980	Senegal	686	AFR	1997	9164050	257.0	137.0	414.0	24000.0	13000.0	38000.0	30
	3981	Senegal	686	AFR	1998	9387783	257.0	137.0	415.0	24000.0	13000.0	39000.0	31
	3982	Senegal	686	AFR	1999	9618564	256.0	136.0	413.0	25000.0	13000.0	40000.0	31
	3983	Senegal	686	AFR	2000	9861679	253.0	135.0	408.0	25000.0	13000.0	40000.0	30
	3984	Senegal	686	AFR	2001	10119118	249.0	133.0	400.0	25000.0	13000.0	40000.0	29
	3985	Senegal	686	AFR	2002	10390050	241.0	129.0	389.0	25000.0	13000.0	40000.0	28
	3986	Senegal	686	AFR	2003	10673535	233.0	125.0	374.0	25000.0	13000.0	40000.0	27
	3987	Senegal	686	AFR	2004	10967568	225.0	120.0	363.0	25000.0	13000.0	40000.0	26
	3988	Senegal	686	AFR	2005	11270826	219.0	116.0	352.0	25000.0	13000.0	40000.0	24
	3989	Senegal	686	AFR	2006	11582925	214.0	114.0	345.0	25000.0	13000.0	40000.0	24
	3990	Senegal	686	AFR	2007	11904974	210.0	112.0	339.0	25000.0	13000.0	40000.0	23
	3991	Senegal	686	AFR	2008	12238791	206.0	109.0	333.0	25000.0	13000.0	41000.0	22
	3992	Senegal	686	AFR	2009	12586827	203.0	107.0	330.0	26000.0	13000.0	41000.0	22
	3993	Senegal	686	AFR	2010	12950564	202.0	107.0	327.0	26000.0	14000.0	42000.0	21
	3994	Senegal	686	AFR	2011	13330737	202.0	107.0	327.0	27000.0	14000.0	44000.0	21
	3995	Senegal	686	AFR	2012	13726021	202.0	106.0	328.0	28000.0	15000.0	45000.0	21
	3996	Senegal	686	AFR	2013	14133280	202.0	106.0	328.0	29000.0	15000.0	46000.0	21
	4021	Seychelles	690	AFR	1990	69474	114.0	54.0	197.0	79.0	37.0	140.0	1
	4022	Seychelles	690	AFR	1991	70307	38.0	13.0	77.0	27.0	8.9	54.0	1
	4023	Seychelles	690	AFR	1992	71489	28.0	8.5	60.0	20.0	6.1	43.0	1
	4024	Seychelles	690	AFR	1993	72873	23.0	7.0	49.0	17.0	5.1	36.0	1
	4025	Seychelles	690	AFR	1994	74239	20.0	5.9	42.0	15.0	4.4	31.0	1
	4026	Seychelles	690	AFR	1995	75433	18.0	5.3	38.0	13.0	4.0	28.0	1
	4027	Seychelles	690	AFR	1996	76391	34.0	16.0	58.0	26.0	12.0	44.0	1
	4028	Seychelles	690	AFR	1997	77173	41.0	20.0	70.0	32.0	15.0	54.0	1
	4029	Seychelles	690	AFR	1998	77891	23.0	6.8	48.0	18.0	5.3	37.0	1
	4030	Seychelles	690	AFR	1999	78720	46.0	21.0	79.0	36.0	17.0	62.0	1
	4031	Seychelles	690	AFR	2000	79774	39.0	17.0	69.0	31.0	13.0	55.0	1
	4032	Seychelles	690	AFR	2001	81093	33.0	13.0	63.0	27.0	10.0	51.0	2
	4033	Seychelles	690	AFR	2002	82611	69.0	32.0	120.0	57.0	27.0	99.0	5
	4034	Seychelles	690	AFR	2003	84218	22.0	6.6	47.0	19.0	5.6	39.0	0
	4035	Seychelles	690	AFR	2004	85751	35.0	16.0	61.0	30.0	14.0	52.0	0
	4036	Seychelles	690	AFR	2005	87094	23.0	9.6	43.0	20.0	8.3	38.0	2
	4037	Seychelles	690	AFR	2006	88210	16.0	4.7	34.0	14.0	4.2	30.0	1
	4038	Seychelles	690	AFR	2007	89134	15.0	4.5	32.0	13.0	4.1	28.0	1
	4039	Seychelles	690	AFR	2008	89902	16.0	4.6	33.0	14.0	4.2	29.0	2
	4040	Seychelles	690	AFR	2009	90577	27.0	12.0	47.0	24.0	11.0	42.0	2

4041	Seychelles	690	AFR	2010	91208	30.0	14.0	53.0	28.0	13.0	48.0	0
4042	Seychelles	690	AFR	2011	91799	39.0	18.0	67.0	36.0	17.0	62.0	1
4043	Seychelles	690	AFR	2012	92339	31.0	12.0	58.0	28.0	11.0	54.0	0
4044	Seychelles	690	AFR	2013	92838	37.0	15.0	70.0	34.0	14.0	65.0	1
4045	Sierra Leone	694	AFR	1990	4042678	595.0	258.0	1070.0	24000.0	10000.0	43000.0	97
4046	Sierra Leone	694	AFR	1991	4053257	590.0	265.0	1043.0	24000.0	11000.0	42000.0	95
4047	Sierra Leone	694	AFR	1992	4031730	591.0	273.0	1029.0	24000.0	11000.0	41000.0	95
4048	Sierra Leone	694	AFR	1993	3991434	594.0	277.0	1030.0	24000.0	11000.0	41000.0	94
4049	Sierra Leone	694	AFR	1994	3951544	599.0	280.0	1037.0	24000.0	11000.0	41000.0	94
4050	Sierra Leone	694	AFR	1995	3927105	606.0	285.0	1044.0	24000.0	11000.0	41000.0	93
4051	Sierra Leone	694	AFR	1996	3919708	606.0	287.0	1042.0	24000.0	11000.0	41000.0	93
4052	Sierra Leone	694	AFR	1997	3928313	608.0	292.0	1036.0	24000.0	11000.0	41000.0	93
4053	Sierra Leone	694	AFR	1998	3961869	608.0	295.0	1032.0	24000.0	12000.0	41000.0	92
4054	Sierra Leone	694	AFR	1999	4030443	609.0	297.0	1029.0	25000.0	12000.0	41000.0	91
4055	Sierra Leone	694	AFR	2000	4139757	609.0	300.0	1024.0	25000.0	12000.0	42000.0	90
4056	Sierra Leone	694	AFR	2001	4295667	605.0	301.0	1012.0	26000.0	13000.0	43000.0	88
4057	Sierra Leone	694	AFR	2002	4493047	595.0	300.0	989.0	27000.0	13000.0	44000.0	85
4058	Sierra Leone	694	AFR	2003	4712763	582.0	296.0	963.0	27000.0	14000.0	45000.0	81
4059	Sierra Leone	694	AFR	2004	4928175	568.0	292.0	934.0	28000.0	14000.0	46000.0	77
4060	Sierra Leone	694	AFR	2005	5119895	549.0	286.0	895.0	28000.0	15000.0	46000.0	72
4061	Sierra Leone	694	AFR	2006	5280909	528.0	277.0	857.0	28000.0	15000.0	45000.0	67
4062	Sierra Leone	694	AFR	2007	5416015	508.0	269.0	822.0	28000.0	15000.0	44000.0	61
4063	Sierra Leone	694	AFR	2008	5532139	495.0	263.0	799.0	27000.0	15000.0	44000.0	56
4064	Sierra Leone	694	AFR	2009	5641182	480.0	254.0	775.0	27000.0	14000.0	44000.0	51
4065	Sierra Leone	694	AFR	2010	5751976	466.0	244.0	757.0	27000.0	14000.0	44000.0	47
4066	Sierra Leone	694	AFR	2011	5865491	454.0	235.0	743.0	27000.0	14000.0	44000.0	45
4067	Sierra Leone	694	AFR	2012	5978727	442.0	225.0	731.0	26000.0	13000.0	44000.0	43
4068	Sierra Leone	694	AFR	2013	6092075	432.0	216.0	721.0	26000.0	13000.0	44000.0	43
4193	South Africa	710	AFR	1990	36793490	479.0	240.0	797.0	180000.0	88000.0	290000.0	51
4194	South Africa	710	AFR	1991	37693622	470.0	239.0	777.0	180000.0	90000.0	290000.0	48
4195	South Africa	710	AFR	1992	38649664	440.0	223.0	730.0	170000.0	86000.0	280000.0	42
4196	South Africa	710	AFR	1993	39623496	403.0	201.0	673.0	160000.0	80000.0	270000.0	36
4197	South Africa	710	AFR	1994	40561776	377.0	186.0	635.0	150000.0	76000.0	260000.0	31
4198	South Africa	710	AFR	1995	41426810	376.0	188.0	628.0	160000.0	78000.0	260000.0	30
4199	South Africa	710	AFR	1996	42204043	399.0	206.0	655.0	170000.0	87000.0	280000.0	33
4200	South Africa	710	AFR	1997	42906581	442.0	238.0	706.0	190000.0	100000.0	300000.0	39
4201	South Africa	710	AFR	1998	43558285	492.0	272.0	775.0	210000.0	120000.0	340000.0	45
4202	South Africa	710	AFR	1999	44195890	542.0	304.0	847.0	240000.0	130000.0	370000.0	51
4203	South Africa	710	AFR	2000	44846286	590.0	337.0	913.0	260000.0	150000.0	410000.0	55
4204	South Africa	710	AFR	2001	45513217	636.0	367.0	977.0	290000.0	170000.0	440000.0	58
4205	South Africa	710	AFR	2002	46187794	679.0	393.0	1042.0	310000.0	180000.0	480000.0	61
4206	South Africa	710	AFR	2003	46869028	717.0	414.0	1101.0	340000.0	190000.0	520000.0	62
4207	South Africa	710	AFR	2004	47553025	753.0	434.0	1158.0	360000.0	210000.0	550000.0	64
4208	South Africa	710	AFR	2005	48235291	786.0	453.0	1209.0	380000.0	220000.0	580000.0	64
4209	South Africa	710	AFR	2006	48919359	806.0	461.0	1246.0	390000.0	230000.0	610000.0	64
4210	South Africa	710	AFR	2007	49602778	817.0	465.0	1264.0	410000.0	230000.0	630000.0	63
4211	South Africa	710	AFR	2008	50267488	807.0	454.0	1257.0	410000.0	230000.0	630000.0	59
4212	South Africa	710	AFR	2009	50889543	775.0	432.0	1216.0	390000.0	220000.0	620000.0	53
4213	South Africa	710	AFR	2010	51452352	740.0	409.0	1165.0	380000.0	210000.0	600000.0	48
4214	South Africa	710	AFR	2011	51949041	723.0	397.0	1144.0	380000.0	210000.0	590000.0	46
4215	South Africa	710	AFR	2012	52385920	734.0	407.0	1156.0	380000.0	210000.0	610000.0	49
4216	South Africa	710	AFR	2013	52776130	715.0	396.0	1126.0	380000.0	210000.0	590000.0	48
4217	South Sudan	728	AFR	2011	10381110	268.0	120.0	474.0	28000.0	12000.0	49000.0	35
4218	South Sudan	728	AFR	2012	10837527	257.0	118.0	448.0	28000.0	13000.0	49000.0	32

4219	South Sudan	728	AFR	2013	11296173	286.0	122.0	518.0	32000.0	14000.0	58000.0	40
4316	Swaziland	748	AFR	1990	862728	437.0	223.0	720.0	3800.0	1900.0	6200.0	60
4317	Swaziland	748	AFR	1991	887248	407.0	213.0	662.0	3600.0	1900.0	5900.0	52
4318	Swaziland	748	AFR	1992	907947	362.0	192.0	586.0	3300.0	1700.0	5300.0	43
4319	Swaziland	748	AFR	1993	926224	324.0	174.0	519.0	3000.0	1600.0	4800.0	34
4320	Swaziland	748	AFR	1994	944223	308.0	168.0	490.0	2900.0	1600.0	4600.0	29
4321	Swaziland	748	AFR	1995	963428	324.0	181.0	508.0	3100.0	1700.0	4900.0	28
4322	Swaziland	748	AFR	1996	984506	370.0	209.0	576.0	3600.0	2100.0	5700.0	31
4323	Swaziland	748	AFR	1997	1006760	429.0	245.0	664.0	4300.0	2500.0	6700.0	35
4324	Swaziland	748	AFR	1998	1028694	485.0	277.0	751.0	5000.0	2800.0	7700.0	38
4325	Swaziland	748	AFR	1999	1048151	529.0	301.0	820.0	5500.0	3200.0	8600.0	40
4326	Swaziland	748	AFR	2000	1063715	561.0	312.0	881.0	6000.0	3300.0	9400.0	39
4327	Swaziland	748	AFR	2001	1074761	590.0	318.0	943.0	6300.0	3400.0	10000.0	38
4328	Swaziland	748	AFR	2002	1082183	619.0	327.0	1001.0	6700.0	3500.0	11000.0	37
4329	Swaziland	748	AFR	2003	1087929	644.0	332.0	1058.0	7000.0	3600.0	12000.0	35
4330	Swaziland	748	AFR	2004	1094758	670.0	341.0	1109.0	7300.0	3700.0	12000.0	35
4331	Swaziland	748	AFR	2005	1104642	701.0	355.0	1161.0	7700.0	3900.0	13000.0	36
4332	Swaziland	748	AFR	2006	1118253	737.0	378.0	1214.0	8200.0	4200.0	14000.0	39
4333	Swaziland	748	AFR	2007	1134977	760.0	394.0	1243.0	8600.0	4500.0	14000.0	42
4334	Swaziland	748	AFR	2008	1153929	751.0	389.0	1229.0	8700.0	4500.0	14000.0	41
4335	Swaziland	748	AFR	2009	1173678	738.0	382.0	1207.0	8700.0	4500.0	14000.0	42
4336	Swaziland	748	AFR	2010	1193148	724.0	377.0	1182.0	8600.0	4500.0	14000.0	43
4337	Swaziland	748	AFR	2011	1212159	825.0	463.0	1290.0	10000.0	5600.0	16000.0	62
4338	Swaziland	748	AFR	2012	1230985	911.0	525.0	1401.0	11000.0	6500.0	17000.0	80
4339	Swaziland	748	AFR	2013	1249514	945.0	545.0	1454.0	12000.0	6800.0	18000.0	91
4496	Togo	768	AFR	1990	3787602	71.0	36.0	117.0	2700.0	1400.0	4400.0	7
4497	Togo	768	AFR	1991	3887716	75.0	39.0	122.0	2900.0	1500.0	4700.0	7
4498	Togo	768	AFR	1992	3985364	78.0	42.0	127.0	3100.0	1700.0	5100.0	8
4499	Togo	768	AFR	1993	4082422	83.0	44.0	133.0	3400.0	1800.0	5400.0	9
4500	Togo	768	AFR	1994	4181481	87.0	47.0	140.0	3600.0	2000.0	5900.0	10
4501	Togo	768	AFR	1995	4284497	92.0	49.0	147.0	3900.0	2100.0	6300.0	11
4502	Togo	768	AFR	1996	4392177	96.0	51.0	154.0	4200.0	2300.0	6800.0	12
4503	Togo	768	AFR	1997	4504291	100.0	54.0	161.0	4500.0	2400.0	7200.0	13
4504	Togo	768	AFR	1998	4620710	103.0	55.0	167.0	4800.0	2600.0	7700.0	14
4505	Togo	768	AFR	1999	4740974	107.0	57.0	172.0	5100.0	2700.0	8100.0	14
4506	Togo	768	AFR	2000	4864753	109.0	58.0	176.0	5300.0	2800.0	8600.0	14
4507	Togo	768	AFR	2001	4992225	110.0	59.0	177.0	5500.0	3000.0	8800.0	14
4508	Togo	768	AFR	2002	5123674	109.0	59.0	174.0	5600.0	3000.0	8900.0	13
4509	Togo	768	AFR	2003	5258956	107.0	59.0	170.0	5600.0	3100.0	8900.0	13
4510	Togo	768	AFR	2004	5397851	105.0	58.0	166.0	5600.0	3100.0	8900.0	12
4511	Togo	768	AFR	2005	5540214	102.0	56.0	161.0	5600.0	3100.0	8900.0	11
4512	Togo	768	AFR	2006	5685845	99.0	54.0	156.0	5600.0	3100.0	8900.0	11
4513	Togo	768	AFR	2007	5834806	95.0	52.0	150.0	5500.0	3000.0	8800.0	9
4514	Togo	768	AFR	2008	5987491	92.0	51.0	146.0	5500.0	3000.0	8800.0	9
4515	Togo	768	AFR	2009	6144457	92.0	50.0	145.0	5600.0	3100.0	8900.0	9
4516	Togo	768	AFR	2010	6306014	93.0	51.0	148.0	5900.0	3200.0	9300.0	9
4517	Togo	768	AFR	2011	6472304	96.0	53.0	153.0	6200.0	3400.0	9900.0	10
4518	Togo	768	AFR	2012	6642928	100.0	55.0	159.0	6600.0	3600.0	11000.0	11
4519	Togo	768	AFR	2013	6816982	104.0	56.0	166.0	7100.0	3800.0	11000.0	12
4712	Uganda	800	AFR	1990	17534839	608.0	266.0	1088.0	110000.0	47000.0	190000.0	87
4713	Uganda	800	AFR	1991	18156095	552.0	268.0	937.0	100000.0	49000.0	170000.0	77
4714	Uganda	800	AFR	1992	18788440	511.0	254.0	856.0	96000.0	48000.0	160000.0	70
4715	Uganda	800	AFR	1993	19430461	487.0	249.0	804.0	95000.0	48000.0	160000.0	65
4716	Uganda	800	AFR	1994	20081152	470.0	243.0	772.0	94000.0	49000.0	160000.0	62



4825	Republic of Tanzania	834	AFR	2007	41119693	189.0	101.0	304.0	78000.0	42000.0	120000.0	14
4826	United Republic of Tanzania	834	AFR	2008	42353790	181.0	96.0	294.0	77000.0	41000.0	120000.0	13
4827	United Republic of Tanzania	834	AFR	2009	43639752	171.0	90.0	278.0	75000.0	39000.0	120000.0	12
4828	United Republic of Tanzania	834	AFR	2010	44973330	167.0	87.0	271.0	75000.0	39000.0	120000.0	11
4829	United Republic of Tanzania	834	AFR	2011	46354607	166.0	87.0	268.0	77000.0	41000.0	120000.0	11
4830	United Republic of Tanzania	834	AFR	2012	47783107	167.0	89.0	270.0	80000.0	42000.0	130000.0	12
4831	United Republic of Tanzania	834	AFR	2013	49253126	172.0	92.0	277.0	85000.0	45000.0	140000.0	12
5072	Zambia	894	AFR	1990	7844516	665.0	369.0	1046.0	52000.0	29000.0	82000.0	81
5073	Zambia	894	AFR	1991	8038236	639.0	363.0	993.0	51000.0	29000.0	80000.0	73
5074	Zambia	894	AFR	1992	8229480	632.0	365.0	971.0	52000.0	30000.0	80000.0	68
5075	Zambia	894	AFR	1993	8423058	630.0	366.0	963.0	53000.0	31000.0	81000.0	64
5076	Zambia	894	AFR	1994	8625477	627.0	366.0	956.0	54000.0	32000.0	83000.0	60
5077	Zambia	894	AFR	1995	8841338	623.0	364.0	950.0	55000.0	32000.0	84000.0	56
5078	Zambia	894	AFR	1996	9073311	614.0	356.0	940.0	56000.0	32000.0	85000.0	52
5079	Zambia	894	AFR	1997	9320089	600.0	346.0	922.0	56000.0	32000.0	86000.0	48
5080	Zambia	894	AFR	1998	9577483	579.0	332.0	893.0	55000.0	32000.0	86000.0	44
5081	Zambia	894	AFR	1999	9839179	557.0	315.0	867.0	55000.0	31000.0	85000.0	39
5082	Zambia	894	AFR	2000	10100981	531.0	294.0	836.0	54000.0	30000.0	84000.0	35
5083	Zambia	894	AFR	2001	10362137	504.0	274.0	803.0	52000.0	28000.0	83000.0	31
5084	Zambia	894	AFR	2002	10625423	478.0	255.0	769.0	51000.0	27000.0	82000.0	27
5085	Zambia	894	AFR	2003	10894519	456.0	240.0	739.0	50000.0	26000.0	81000.0	25
5086	Zambia	894	AFR	2004	11174650	437.0	228.0	714.0	49000.0	25000.0	80000.0	23
5087	Zambia	894	AFR	2005	11470022	414.0	213.0	681.0	48000.0	24000.0	78000.0	21
5088	Zambia	894	AFR	2006	11781612	396.0	206.0	647.0	47000.0	24000.0	76000.0	20
5089	Zambia	894	AFR	2007	12109620	383.0	202.0	622.0	46000.0	24000.0	75000.0	21
5090	Zambia	894	AFR	2008	12456527	389.0	209.0	623.0	48000.0	26000.0	78000.0	23
5091	Zambia	894	AFR	2009	12825031	373.0	202.0	595.0	48000.0	26000.0	76000.0	24
5092	Zambia	894	AFR	2010	13216985	352.0	192.0	559.0	47000.0	25000.0	74000.0	23
5093	Zambia	894	AFR	2011	13633796	343.0	189.0	541.0	47000.0	26000.0	74000.0	23
5094	Zambia	894	AFR	2012	14075099	347.0	196.0	540.0	49000.0	28000.0	76000.0	25
5095	Zambia	894	AFR	2013	14538640	338.0	193.0	524.0	49000.0	28000.0	76000.0	25
5096	Zimbabwe	716	AFR	1990	10461782	402.0	188.0	695.0	42000.0	20000.0	73000.0	52
5097	Zimbabwe	716	AFR	1991	10733048	354.0	185.0	577.0	38000.0	20000.0	62000.0	44
5098	Zimbabwe	716	AFR	1992	10981267	324.0	178.0	513.0	36000.0	20000.0	56000.0	36
5099	Zimbabwe	716	AFR	1993	11210802	308.0	173.0	481.0	35000.0	19000.0	54000.0	30
5100	Zimbabwe	716	AFR	1994	11428655	307.0	173.0	478.0	35000.0	20000.0	55000.0	26
5101	Zimbabwe	716	AFR	1995	11639364	316.0	174.0	501.0	37000.0	20000.0	58000.0	23
5102	Zimbabwe	716	AFR	1996	11846110	333.0	176.0	539.0	39000.0	21000.0	64000.0	22
5103	Zimbabwe	716	AFR	1997	12045813	352.0	183.0	576.0	42000.0	22000.0	69000.0	22
5104	Zimbabwe	716	AFR	1998	12229500	373.0	196.0	608.0	46000.0	24000.0	74000.0	22
5105	Zimbabwe	716	AFR	1999	12384727	396.0	207.0	645.0	49000.0	26000.0	80000.0	23
5106	Zimbabwe	716	AFR	2000	12503652	415.0	214.0	680.0	52000.0	27000.0	85000.0	24
5107	Zimbabwe	716	AFR	2001	12586763	433.0	223.0	710.0	54000.0	28000.0	89000.0	26
5108	Zimbabwe	716	AFR	2002	12640922	448.0	237.0	724.0	57000.0	30000.0	92000.0	28
5109	Zimbabwe	716	AFR	2003	12673103	462.0	250.0	738.0	59000.0	32000.0	93000.0	31
5110	Zimbabwe	716	AFR	2004	12693047	478.0	264.0	755.0	61000.0	34000.0	96000.0	35
5111	Zimbabwe	716	AFR	2005	12710589	495.0	279.0	771.0	63000.0	35000.0	98000.0	39
5112	Zimbabwe	716	AFR	2006	12724308	500.0	284.0	775.0	64000.0	36000.0	99000.0	41

5113	Zimbabwe	716	AFR	2007	12740160	497.0	286.0	765.0	63000.0	36000.0	97000.0	43
5114	Zimbabwe	716	AFR	2008	12784041	473.0	272.0	728.0	60000.0	35000.0	93000.0	41
5115	Zimbabwe	716	AFR	2009	12888918	449.0	258.0	692.0	58000.0	33000.0	89000.0	39
5116	Zimbabwe	716	AFR	2010	13076978	415.0	239.0	639.0	54000.0	31000.0	84000.0	36
5117	Zimbabwe	716	AFR	2011	13358738	417.0	241.0	639.0	56000.0	32000.0	85000.0	38
5118	Zimbabwe	716	AFR	2012	13724317	425.0	245.0	654.0	58000.0	34000.0	90000.0	41
5119	Zimbabwe	716	AFR	2013	14149648	409.0	235.0	630.0	58000.0	33000.0	89000.0	40

In [298...

```
pd.set_option('display.max_rows', None)
dataset_africa.sort_values(by = ['Estimated prevalence of TB (all forms) per 100 000 population'], ascending = T
```

Out[298...

	Country or territory name	ISO numeric country/territory code	Region	Year	Estimated total population number	Estimated prevalence of TB (all forms) per 100 000 population	Estimated prevalence of TB (all forms) per 100 000 population, low bound	Estimated prevalence of TB (all forms) per 100 000 population, high bound	Estimated prevalence of TB (all forms)	Estimated prevalence of TB (all forms), low bound	Estimated prevalence of TB (all forms), high bound	Estimated morta of cases forr exclud HIV)   100 (
4038	Seychelles	690	AFR	2007	89134	15.0	4.5	32.0	13.0	4.1	28.0	1
4039	Seychelles	690	AFR	2008	89902	16.0	4.6	33.0	14.0	4.2	29.0	2
4037	Seychelles	690	AFR	2006	88210	16.0	4.7	34.0	14.0	4.2	30.0	1
4026	Seychelles	690	AFR	1995	75433	18.0	5.3	38.0	13.0	4.0	28.0	1
4025	Seychelles	690	AFR	1994	74239	20.0	5.9	42.0	15.0	4.4	31.0	1
4034	Seychelles	690	AFR	2003	84218	22.0	6.6	47.0	19.0	5.6	39.0	0
4024	Seychelles	690	AFR	1993	72873	23.0	7.0	49.0	17.0	5.1	36.0	1
4036	Seychelles	690	AFR	2005	87094	23.0	9.6	43.0	20.0	8.3	38.0	2
4029	Seychelles	690	AFR	1998	77891	23.0	6.8	48.0	18.0	5.3	37.0	1
4040	Seychelles	690	AFR	2009	90577	27.0	12.0	47.0	24.0	11.0	42.0	2
4023	Seychelles	690	AFR	1992	71489	28.0	8.5	60.0	20.0	6.1	43.0	1
4041	Seychelles	690	AFR	2010	91208	30.0	14.0	53.0	28.0	13.0	48.0	0
4043	Seychelles	690	AFR	2012	92339	31.0	12.0	58.0	28.0	11.0	54.0	0
2886	Mauritius	480	AFR	2012	1239557	32.0	17.0	52.0	400.0	210.0	650.0	1
2887	Mauritius	480	AFR	2013	1244403	32.0	17.0	51.0	390.0	210.0	630.0	1
4032	Seychelles	690	AFR	2001	81093	33.0	13.0	63.0	27.0	10.0	51.0	2
2885	Mauritius	480	AFR	2011	1234910	33.0	18.0	53.0	410.0	220.0	660.0	1
4027	Seychelles	690	AFR	1996	76391	34.0	16.0	58.0	26.0	12.0	44.0	1
2884	Mauritius	480	AFR	2010	1230659	34.0	18.0	54.0	410.0	220.0	670.0	1
2883	Mauritius	480	AFR	2009	1226841	35.0	18.0	56.0	420.0	230.0	690.0	1
2882	Mauritius	480	AFR	2008	1223336	35.0	19.0	57.0	430.0	230.0	700.0	1
4035	Seychelles	690	AFR	2004	85751	35.0	16.0	61.0	30.0	14.0	52.0	0
2881	Mauritius	480	AFR	2007	1219976	36.0	19.0	58.0	440.0	230.0	710.0	1
2879	Mauritius	480	AFR	2005	1212752	37.0	20.0	60.0	450.0	240.0	730.0	1
2880	Mauritius	480	AFR	2006	1216518	37.0	19.0	59.0	450.0	240.0	720.0	0
4044	Seychelles	690	AFR	2013	92838	37.0	15.0	70.0	34.0	14.0	65.0	1
2878	Mauritius	480	AFR	2004	1208653	38.0	20.0	62.0	460.0	250.0	740.0	1
4022	Seychelles	690	AFR	1991	70307	38.0	13.0	77.0	27.0	8.9	54.0	1
2877	Mauritius	480	AFR	2003	1204161	39.0	21.0	62.0	470.0	250.0	750.0	0
4042	Seychelles	690	AFR	2011	91799	39.0	18.0	67.0	36.0	17.0	62.0	1
4031	Seychelles	690	AFR	2000	79774	39.0	17.0	69.0	31.0	13.0	55.0	1
2875	Mauritius	480	AFR	2001	1192719	40.0	21.0	65.0	480.0	260.0	780.0	0
2876	Mauritius	480	AFR	2002	1198972	40.0	21.0	64.0	480.0	250.0	770.0	0
4028	Seychelles	690	AFR	1997	77173	41.0	20.0	70.0	32.0	15.0	54.0	1

2874	Mauritius	480	AFR	2000	1185143	42.0	22.0	68.0	490.0	260.0	800.0	0
2873	Mauritius	480	AFR	1999	1176227	43.0	23.0	70.0	510.0	270.0	830.0	1
2872	Mauritius	480	AFR	1998	1166070	45.0	23.0	72.0	520.0	270.0	840.0	0
2871	Mauritius	480	AFR	1997	1154701	46.0	24.0	74.0	530.0	280.0	860.0	2
4030	Seychelles	690	AFR	1999	78720	46.0	21.0	79.0	36.0	17.0	62.0	1
2870	Mauritius	480	AFR	1996	1142191	47.0	24.0	76.0	530.0	280.0	870.0	0
2869	Mauritius	480	AFR	1995	1128676	47.0	25.0	77.0	530.0	280.0	870.0	1
2868	Mauritius	480	AFR	1994	1114033	48.0	25.0	79.0	540.0	280.0	880.0	1
2867	Mauritius	480	AFR	1993	1098471	49.0	25.0	80.0	540.0	280.0	880.0	1
2866	Mauritius	480	AFR	1992	1082877	50.0	26.0	82.0	540.0	280.0	890.0	2
2865	Mauritius	480	AFR	1991	1068409	51.0	26.0	84.0	540.0	280.0	900.0	2
2864	Mauritius	480	AFR	1990	1055865	52.0	26.0	86.0	540.0	270.0	910.0	2
1104	Comoros	174	AFR	2010	683081	59.0	27.0	104.0	410.0	190.0	710.0	7
1103	Comoros	174	AFR	2009	666097	59.0	27.0	104.0	400.0	180.0	690.0	7
1102	Comoros	174	AFR	2008	649291	61.0	28.0	107.0	400.0	180.0	700.0	7
1106	Comoros	174	AFR	2012	717503	62.0	28.0	108.0	440.0	200.0	770.0	7
1105	Comoros	174	AFR	2011	700216	62.0	28.0	108.0	430.0	200.0	760.0	7
1101	Comoros	174	AFR	2007	632736	62.0	28.0	109.0	390.0	180.0	690.0	7
1107	Comoros	174	AFR	2013	734917	62.0	28.0	108.0	450.0	210.0	800.0	7
1100	Comoros	174	AFR	2006	616526	64.0	29.0	113.0	400.0	180.0	700.0	8
1094	Comoros	174	AFR	2000	528312	64.0	30.0	111.0	340.0	160.0	590.0	7
1092	Comoros	174	AFR	1998	502128	65.0	31.0	113.0	330.0	160.0	570.0	6
1093	Comoros	174	AFR	1999	515028	65.0	31.0	111.0	330.0	160.0	570.0	7
1095	Comoros	174	AFR	2001	541976	65.0	30.0	112.0	350.0	160.0	610.0	7
1096	Comoros	174	AFR	2002	556028	65.0	30.0	113.0	360.0	170.0	630.0	7
1097	Comoros	174	AFR	2003	570491	66.0	30.0	115.0	370.0	170.0	660.0	8
1098	Comoros	174	AFR	2004	585389	66.0	30.0	116.0	380.0	170.0	680.0	8
1099	Comoros	174	AFR	2005	600733	66.0	30.0	117.0	400.0	180.0	700.0	8
1091	Comoros	174	AFR	1997	489627	68.0	32.0	117.0	330.0	160.0	570.0	7
4033	Seychelles	690	AFR	2002	82611	69.0	32.0	120.0	57.0	27.0	99.0	5
4496	Togo	768	AFR	1990	3787602	71.0	36.0	117.0	2700.0	1400.0	4400.0	7
1831	Ghana	288	AFR	2013	25904598	71.0	30.0	129.0	18000.0	7900.0	33000.0	4
1090	Comoros	174	AFR	1996	477548	72.0	34.0	124.0	340.0	160.0	590.0	7
1089	Comoros	174	AFR	1995	465895	75.0	36.0	129.0	350.0	170.0	600.0	8
4497	Togo	768	AFR	1991	3887716	75.0	39.0	122.0	2900.0	1500.0	4700.0	7
4498	Togo	768	AFR	1992	3985364	78.0	42.0	127.0	3100.0	1700.0	5100.0	8
1088	Comoros	174	AFR	1994	454665	79.0	37.0	135.0	360.0	170.0	620.0	8
771	Burkina Faso	854	AFR	2013	16934839	80.0	43.0	128.0	14000.0	7200.0	22000.0	8
1087	Comoros	174	AFR	1993	443820	82.0	38.0	141.0	360.0	170.0	630.0	9
1830	Ghana	288	AFR	2012	25366462	83.0	40.0	142.0	21000.0	10000.0	36000.0	6
4499	Togo	768	AFR	1993	4082422	83.0	44.0	133.0	3400.0	1800.0	5400.0	9
770	Burkina Faso	854	AFR	2012	16460141	84.0	45.0	134.0	14000.0	7400.0	22000.0	9
1086	Comoros	174	AFR	1992	433286	85.0	40.0	147.0	370.0	170.0	640.0	10
3784	Rwanda	646	AFR	1993	6066268	85.0	62.0	112.0	5200.0	3800.0	6800.0	4
3783	Rwanda	646	AFR	1992	6545100	86.0	62.0	113.0	5600.0	4100.0	7400.0	4
769	Burkina Faso	854	AFR	2011	15995313	87.0	47.0	140.0	14000.0	7500.0	22000.0	10
4500	Togo	768	AFR	1994	4181481	87.0	47.0	140.0	3600.0	2000.0	5900.0	10
3785	Rwanda	646	AFR	1994	5728464	87.0	64.0	114.0	5000.0	3700.0	6500.0	4
3782	Rwanda	646	AFR	1991	6973664	89.0	64.0	117.0	6200.0	4500.0	8200.0	5
3804	Rwanda	646	AFR	2013	11776522	89.0	65.0	117.0	10000.0	7600.0	14000.0	6
1085	Comoros	174	AFR	1991	422969	89.0	41.0	155.0	380.0	180.0	660.0	11
768	Burkina Faso	854	AFR	2010	15540284	91.0	49.0	146.0	14000.0	7600.0	23000.0	11



3786	Rwanda	646	AFR	1995	5663838	91.0	67.0	118.0	5100.0	3800.0	6700.0	4
4501	Togo	768	AFR	1995	4284497	92.0	49.0	147.0	3900.0	2100.0	6300.0	11
4515	Togo	768	AFR	2009	6144457	92.0	50.0	145.0	5600.0	3100.0	8900.0	9
2791	Mali	466	AFR	2013	15301650	92.0	49.0	149.0	14000.0	7500.0	23000.0	10
4514	Togo	768	AFR	2008	5987491	92.0	51.0	146.0	5500.0	3000.0	8800.0	9
4516	Togo	768	AFR	2010	6306014	93.0	51.0	148.0	5900.0	3200.0	9300.0	9
2790	Mali	466	AFR	2012	14853572	93.0	49.0	150.0	14000.0	7300.0	22000.0	10
3787	Rwanda	646	AFR	1996	5929575	94.0	69.0	123.0	5600.0	4100.0	7300.0	5
767	Burkina Faso	854	AFR	2009	15094967	94.0	51.0	151.0	14000.0	7600.0	23000.0	12
1084	Comoros	174	AFR	1990	412790	94.0	44.0	163.0	390.0	180.0	670.0	11
2789	Mali	466	AFR	2011	14416737	94.0	50.0	151.0	14000.0	7200.0	22000.0	9
2788	Mali	466	AFR	2010	13985961	94.0	50.0	153.0	13000.0	7000.0	21000.0	9
4513	Togo	768	AFR	2007	5834806	95.0	52.0	150.0	5500.0	3000.0	8800.0	9
1829	Ghana	288	AFR	2011	24820706	95.0	49.0	156.0	24000.0	12000.0	39000.0	7
3803	Rwanda	646	AFR	2012	11457801	95.0	69.0	125.0	11000.0	7900.0	14000.0	7
3781	Rwanda	646	AFR	1990	7214696	96.0	69.0	126.0	6900.0	5000.0	9100.0	5
4517	Togo	768	AFR	2011	6472304	96.0	53.0	153.0	6200.0	3400.0	9900.0	10
4502	Togo	768	AFR	1996	4392177	96.0	51.0	154.0	4200.0	2300.0	6800.0	12
3788	Rwanda	646	AFR	1997	6470628	96.0	71.0	126.0	6200.0	4600.0	8200.0	6
2787	Mali	466	AFR	2009	13559296	96.0	51.0	155.0	13000.0	6900.0	21000.0	10
766	Burkina Faso	854	AFR	2008	14659646	97.0	52.0	157.0	14000.0	7600.0	23000.0	12
3789	Rwanda	646	AFR	1998	7169658	98.0	71.0	129.0	7000.0	5100.0	9200.0	6
2786	Mali	466	AFR	2008	13138299	98.0	52.0	159.0	13000.0	6900.0	21000.0	10
4512	Togo	768	AFR	2006	5685845	99.0	54.0	156.0	5600.0	3100.0	8900.0	11
49	Algeria	12	AFR	1991	26893663	99.0	51.0	164.0	27000.0	14000.0	44000.0	10
765	Burkina Faso	854	AFR	2007	14235075	100.0	53.0	162.0	14000.0	7600.0	23000.0	13
48	Algeria	12	AFR	1990	26239708	100.0	51.0	166.0	26000.0	13000.0	44000.0	11
4503	Togo	768	AFR	1997	4504291	100.0	54.0	161.0	4500.0	2400.0	7200.0	13
4518	Togo	768	AFR	2012	6642928	100.0	55.0	159.0	6600.0	3600.0	11000.0	11
50	Algeria	12	AFR	1992	27535151	100.0	51.0	165.0	27000.0	14000.0	45000.0	10
2785	Mali	466	AFR	2007	12725629	101.0	54.0	163.0	13000.0	6900.0	21000.0	11
524	Benin	204	AFR	2010	9509798	101.0	55.0	162.0	9600.0	5200.0	15000.0	11
523	Benin	204	AFR	2009	9240783	101.0	55.0	161.0	9300.0	5100.0	15000.0	11
3790	Rwanda	646	AFR	1999	7853015	101.0	73.0	132.0	7900.0	5800.0	10000.0	7
51	Algeria	12	AFR	1993	28157560	102.0	52.0	170.0	29000.0	15000.0	48000.0	10
4511	Togo	768	AFR	2005	5540214	102.0	56.0	161.0	5600.0	3100.0	8900.0	11
522	Benin	204	AFR	2008	8973293	102.0	55.0	163.0	9100.0	4900.0	15000.0	11
525	Benin	204	AFR	2011	9779795	102.0	55.0	163.0	10000.0	5400.0	16000.0	11
3802	Rwanda	646	AFR	2011	11144315	102.0	74.0	135.0	11000.0	8200.0	15000.0	7
4504	Togo	768	AFR	1998	4620710	103.0	55.0	167.0	4800.0	2600.0	7700.0	14
764	Burkina Faso	854	AFR	2006	13822257	103.0	55.0	167.0	14000.0	7600.0	23000.0	14
526	Benin	204	AFR	2012	10050702	103.0	56.0	165.0	10000.0	5600.0	17000.0	12
1525	Equatorial Guinea	226	AFR	1995	441829	103.0	42.0	191.0	450.0	180.0	850.0	6
1524	Equatorial Guinea	226	AFR	1994	427503	103.0	42.0	191.0	440.0	180.0	820.0	6
521	Benin	204	AFR	2007	8707490	103.0	56.0	165.0	9000.0	4800.0	14000.0	11
4519	Togo	768	AFR	2013	6816982	104.0	56.0	166.0	7100.0	3800.0	11000.0	12
3791	Rwanda	646	AFR	2000	8395577	104.0	76.0	137.0	8700.0	6400.0	11000.0	7
520	Benin	204	AFR	2006	8443671	105.0	57.0	168.0	8900.0	4800.0	14000.0	12
2784	Mali	466	AFR	2006	12325545	105.0	56.0	168.0	13000.0	6900.0	21000.0	12
1736	Gambia	270	AFR	1990	916811	105.0	78.0	137.0	970.0	720.0	1300.0	33
4510	Togo	768	AFR	2004	5397851	105.0	58.0	166.0	5600.0	3100.0	8900.0	12
527	Benin	204	AFR	2013	10323474	105.0	56.0	168.0	11000.0	5800.0	17000.0	12

	1737	Gambia	270	AFR	1991	949479	106.0	79.0	137.0	1000.0	750.0	1300.0	29
	763	Burkina Faso	854	AFR	2005	13421929	106.0	55.0	172.0	14000.0	7400.0	23000.0	14
	1523	Equatorial Guinea	226	AFR	1993	413387	106.0	44.0	194.0	440.0	180.0	800.0	6
	52	Algeria	12	AFR	1994	28752749	106.0	54.0	176.0	31000.0	16000.0	51000.0	11
	1526	Equatorial Guinea	226	AFR	1996	456389	106.0	44.0	195.0	480.0	200.0	890.0	6
	4505	Togo	768	AFR	1999	4740974	107.0	57.0	172.0	5100.0	2700.0	8100.0	14
	4509	Togo	768	AFR	2003	5258956	107.0	59.0	170.0	5600.0	3100.0	8900.0	13
	1738	Gambia	270	AFR	1992	979666	107.0	80.0	139.0	1100.0	780.0	1400.0	27
	3801	Rwanda	646	AFR	2010	10836732	107.0	78.0	142.0	12000.0	8400.0	15000.0	8
	1828	Ghana	288	AFR	2010	24262901	107.0	57.0	172.0	26000.0	14000.0	42000.0	9
	3792	Rwanda	646	AFR	2001	8760003	107.0	78.0	141.0	9400.0	6900.0	12000.0	7
	2783	Mali	466	AFR	2005	11941258	108.0	58.0	174.0	13000.0	6900.0	21000.0	12
	519	Benin	204	AFR	2005	8182362	108.0	58.0	173.0	8800.0	4800.0	14000.0	13
	762	Burkina Faso	854	AFR	2004	13034258	108.0	56.0	176.0	14000.0	7300.0	23000.0	15
	1522	Equatorial Guinea	226	AFR	1992	399625	108.0	46.0	197.0	430.0	180.0	790.0	7
	761	Burkina Faso	854	AFR	2003	12659086	109.0	57.0	179.0	14000.0	7200.0	23000.0	15
	4508	Togo	768	AFR	2002	5123674	109.0	59.0	174.0	5600.0	3000.0	8900.0	13
	4506	Togo	768	AFR	2000	4864753	109.0	58.0	176.0	5300.0	2800.0	8600.0	14
	4507	Togo	768	AFR	2001	4992225	110.0	59.0	177.0	5500.0	3000.0	8800.0	14
	1739	Gambia	270	AFR	1993	1008242	110.0	82.0	142.0	1100.0	830.0	1400.0	24
	53	Algeria	12	AFR	1995	29315463	110.0	56.0	182.0	32000.0	16000.0	53000.0	11
	3793	Rwanda	646	AFR	2002	8987523	110.0	80.0	144.0	9900.0	7200.0	13000.0	7
	1527	Equatorial Guinea	226	AFR	1997	471288	110.0	47.0	200.0	520.0	220.0	940.0	7
	760	Burkina Faso	854	AFR	2002	12296399	111.0	57.0	183.0	14000.0	7000.0	23000.0	16
	1520	Equatorial Guinea	226	AFR	1990	373851	111.0	48.0	201.0	420.0	180.0	750.0	7
	3800	Rwanda	646	AFR	2009	10529668	111.0	80.0	147.0	12000.0	8500.0	16000.0	8
	1521	Equatorial Guinea	226	AFR	1991	386418	111.0	48.0	200.0	430.0	190.0	770.0	7
	3794	Rwanda	646	AFR	2003	9126167	112.0	82.0	147.0	10000.0	7500.0	13000.0	7
	2782	Mali	466	AFR	2004	11572936	112.0	60.0	180.0	13000.0	7000.0	21000.0	13
	759	Burkina Faso	854	AFR	2001	11946080	113.0	58.0	188.0	14000.0	6900.0	22000.0	16
	518	Benin	204	AFR	2004	7922796	113.0	62.0	180.0	9000.0	4900.0	14000.0	13
	1740	Gambia	270	AFR	1994	1036580	114.0	85.0	147.0	1200.0	880.0	1500.0	23
	3795	Rwanda	646	AFR	2004	9254379	114.0	83.0	149.0	11000.0	7700.0	14000.0	7
	4021	Seychelles	690	AFR	1990	69474	114.0	54.0	197.0	79.0	37.0	140.0	1
	54	Algeria	12	AFR	1996	29845208	114.0	59.0	189.0	34000.0	17000.0	56000.0	12
	3948	Sao Tome and Principe	678	AFR	2013	192993	114.0	59.0	187.0	220.0	110.0	360.0	9
	2781	Mali	466	AFR	2003	11219737	115.0	62.0	185.0	13000.0	6900.0	21000.0	13
	3796	Rwanda	646	AFR	2005	9429457	115.0	84.0	152.0	11000.0	7900.0	14000.0	7
	3799	Rwanda	646	AFR	2008	10222961	115.0	83.0	152.0	12000.0	8500.0	16000.0	8
	1528	Equatorial Guinea	226	AFR	1998	486542	115.0	50.0	206.0	560.0	240.0	1000.0	8
	758	Burkina Faso	854	AFR	2000	11607944	116.0	58.0	192.0	13000.0	6800.0	22000.0	17
	1741	Gambia	270	AFR	1995	1065746	118.0	88.0	153.0	1300.0	940.0	1600.0	22
	3947	Sao Tome and Principe	678	AFR	2012	188098	118.0	62.0	191.0	220.0	120.0	360.0	12
	3798	Rwanda	646	AFR	2007	9928143	118.0	85.0	157.0	12000.0	8500.0	16000.0	8
	2780	Mali	466	AFR	2002	10882662	118.0	63.0	190.0	13000.0	6900.0	21000.0	14
	517	Benin	204	AFR	2003	7665681	119.0	65.0	191.0	9200.0	5000.0	15000.0	15

1827	Ghana	288	AFR	2009	23691533	119.0	65.0	190.0	28000.0	15000.0	45000.0	12
757	Burkina Faso	854	AFR	1999	11281942	119.0	60.0	197.0	13000.0	6800.0	22000.0	18
1529	Equatorial Guinea	226	AFR	1999	502169	119.0	53.0	211.0	600.0	270.0	1100.0	8
3797	Rwanda	646	AFR	2006	9660946	119.0	86.0	157.0	11000.0	8300.0	15000.0	8
55	Algeria	12	AFR	1997	30345466	119.0	61.0	195.0	36000.0	18000.0	59000.0	12
1530	Equatorial Guinea	226	AFR	2000	518179	120.0	54.0	212.0	620.0	280.0	1100.0	8
1531	Equatorial Guinea	226	AFR	2001	534592	120.0	54.0	213.0	640.0	290.0	1100.0	8
1532	Equatorial Guinea	226	AFR	2002	551399	120.0	53.0	213.0	660.0	290.0	1200.0	8
1533	Equatorial Guinea	226	AFR	2003	568552	120.0	53.0	212.0	680.0	300.0	1200.0	7
1534	Equatorial Guinea	226	AFR	2004	585983	120.0	54.0	213.0	700.0	310.0	1200.0	7
2779	Mali	466	AFR	2001	10562768	121.0	65.0	195.0	13000.0	6900.0	21000.0	14
3946	Sao Tome and Principe	678	AFR	2011	183177	121.0	64.0	196.0	220.0	120.0	360.0	13
756	Burkina Faso	854	AFR	1998	10967836	122.0	61.0	203.0	13000.0	6700.0	22000.0	18
1535	Equatorial Guinea	226	AFR	2005	603648	122.0	54.0	216.0	730.0	330.0	1300.0	7
56	Algeria	12	AFR	1998	30820435	122.0	62.0	201.0	38000.0	19000.0	62000.0	13
1742	Gambia	270	AFR	1996	1095930	124.0	93.0	160.0	1400.0	1000.0	1800.0	22
2778	Mali	466	AFR	2000	10260577	124.0	67.0	200.0	13000.0	6800.0	20000.0	15
1536	Equatorial Guinea	226	AFR	2006	621517	125.0	56.0	221.0	780.0	350.0	1400.0	7
755	Burkina Faso	854	AFR	1997	10664982	126.0	63.0	211.0	13000.0	6700.0	23000.0	19
71	Algeria	12	AFR	2013	39208194	126.0	64.0	209.0	49000.0	25000.0	82000.0	13
3945	Sao Tome and Principe	678	AFR	2010	178228	126.0	67.0	203.0	220.0	120.0	360.0	14
57	Algeria	12	AFR	1999	31276295	126.0	64.0	207.0	39000.0	20000.0	65000.0	13
516	Benin	204	AFR	2002	7414744	126.0	68.0	203.0	9400.0	5000.0	15000.0	16
2777	Mali	466	AFR	1999	9977308	127.0	68.0	204.0	13000.0	6800.0	20000.0	15
1759	Gambia	270	AFR	2013	1849285	127.0	96.0	162.0	2300.0	1800.0	3000.0	20
1756	Gambia	270	AFR	2010	1680640	128.0	97.0	163.0	2200.0	1600.0	2700.0	21
3944	Sao Tome and Principe	678	AFR	2009	173240	128.0	69.0	207.0	220.0	120.0	360.0	13
1757	Gambia	270	AFR	2011	1734966	128.0	97.0	163.0	2200.0	1700.0	2800.0	21
1758	Gambia	270	AFR	2012	1791225	128.0	97.0	163.0	2300.0	1700.0	2900.0	21
58	Algeria	12	AFR	2000	31719449	129.0	66.0	213.0	41000.0	21000.0	67000.0	13
70	Algeria	12	AFR	2012	38481705	129.0	66.0	214.0	50000.0	25000.0	82000.0	13
2776	Mali	466	AFR	1998	9712365	129.0	69.0	208.0	13000.0	6700.0	20000.0	16
1537	Equatorial Guinea	226	AFR	2007	639618	130.0	59.0	228.0	830.0	380.0	1500.0	7
1755	Gambia	270	AFR	2009	1628332	130.0	99.0	166.0	2100.0	1600.0	2700.0	22
1743	Gambia	270	AFR	1997	1126986	131.0	98.0	167.0	1500.0	1100.0	1900.0	22
3943	Sao Tome and Principe	678	AFR	2008	168253	131.0	70.0	211.0	220.0	120.0	360.0	12
754	Burkina Faso	854	AFR	1996	10372562	131.0	65.0	220.0	14000.0	6700.0	23000.0	20
1826	Ghana	288	AFR	2008	23110139	131.0	72.0	207.0	30000.0	17000.0	48000.0	14
59	Algeria	12	AFR	2001	32150198	132.0	67.0	217.0	42000.0	22000.0	70000.0	14
69	Algeria	12	AFR	2011	37762962	132.0	68.0	219.0	50000.0	26000.0	83000.0	14
1754	Gambia	270	AFR	2008	1577984	133.0	101.0	169.0	2100.0	1600.0	2700.0	22
2775	Mali	466	AFR	1997	9462256	133.0	71.0	215.0	13000.0	6700.0	20000.0	17
3942	Sao Tome and Principe	678	AFR	2007	163390	134.0	71.0	215.0	220.0	120.0	350.0	9
515	Benin	204	AFR	2001	7174911	134.0	71.0	216.0	9600.0	5100.0	15000.0	17
60	Algeria	12	AFR	2002	32572977	134.0	69.0	221.0	44000.0	22000.0	72000.0	14

	3941	Sao Tome and Principe	678	AFR	2006	158806	135.0	72.0	218.0	210.0	110.0	350.0	7
	2719	Malawi	454	AFR	2013	16362567	135.0	67.0	226.0	22000.0	11000.0	37000.0	9
	1538	Equatorial Guinea	226	AFR	2008	658025	135.0	63.0	235.0	890.0	410.0	1500.0	7
	3940	Sao Tome and Principe	678	AFR	2005	154615	136.0	72.0	221.0	210.0	110.0	340.0	5
	2774	Mali	466	AFR	1996	9222157	136.0	72.0	220.0	13000.0	6700.0	20000.0	17
	68	Algeria	12	AFR	2010	37062820	136.0	70.0	224.0	50000.0	26000.0	83000.0	14
	1753	Gambia	270	AFR	2007	1529406	136.0	103.0	172.0	2100.0	1600.0	2600.0	23
	61	Algeria	12	AFR	2003	33003442	136.0	70.0	224.0	45000.0	23000.0	74000.0	14
	753	Burkina Faso	854	AFR	1995	10089876	136.0	67.0	229.0	14000.0	6800.0	23000.0	21
	1744	Gambia	270	AFR	1998	1159271	137.0	103.0	175.0	1600.0	1200.0	2000.0	22
	67	Algeria	12	AFR	2009	36383302	138.0	71.0	227.0	50000.0	26000.0	83000.0	14
	62	Algeria	12	AFR	2004	33461345	138.0	71.0	227.0	46000.0	24000.0	76000.0	14
	2773	Mali	466	AFR	1995	8988853	138.0	73.0	224.0	12000.0	6600.0	20000.0	18
	66	Algeria	12	AFR	2008	35725377	139.0	71.0	229.0	50000.0	25000.0	82000.0	14
	3939	Sao Tome and Principe	678	AFR	2004	150842	139.0	73.0	225.0	210.0	110.0	340.0	4
	1752	Gambia	270	AFR	2006	1482324	139.0	106.0	177.0	2100.0	1600.0	2600.0	23
	63	Algeria	12	AFR	2005	33960903	139.0	71.0	229.0	47000.0	24000.0	78000.0	14
	64	Algeria	12	AFR	2006	34507214	139.0	71.0	230.0	48000.0	25000.0	79000.0	14
	2772	Mali	466	AFR	1994	8759442	140.0	74.0	227.0	12000.0	6500.0	20000.0	18
	65	Algeria	12	AFR	2007	35097043	140.0	71.0	231.0	49000.0	25000.0	81000.0	14
	1539	Equatorial Guinea	226	AFR	2009	676851	140.0	65.0	243.0	950.0	440.0	1600.0	8
	752	Burkina Faso	854	AFR	1994	9816586	141.0	69.0	238.0	14000.0	6800.0	23000.0	21
	2771	Mali	466	AFR	1993	8535338	141.0	75.0	228.0	12000.0	6400.0	19000.0	18
	1745	Gambia	270	AFR	1999	1193143	141.0	106.0	181.0	1700.0	1300.0	2200.0	23
	2770	Mali	466	AFR	1992	8322743	141.0	74.0	229.0	12000.0	6200.0	19000.0	19
	1751	Gambia	270	AFR	2005	1436549	141.0	107.0	179.0	2000.0	1500.0	2600.0	24
	2769	Mali	466	AFR	1991	8130473	142.0	74.0	230.0	12000.0	6000.0	19000.0	19
	514	Benin	204	AFR	2000	6949366	142.0	75.0	229.0	9800.0	5200.0	16000.0	19
	1825	Ghana	288	AFR	2007	22525659	142.0	78.0	226.0	32000.0	18000.0	51000.0	16
	3938	Sao Tome and Principe	678	AFR	2003	147455	143.0	75.0	233.0	210.0	110.0	340.0	4
	1750	Gambia	270	AFR	2004	1391934	143.0	108.0	182.0	2000.0	1500.0	2500.0	24
	2768	Mali	466	AFR	1990	7964066	143.0	75.0	233.0	11000.0	5900.0	19000.0	19
	2718	Malawi	454	AFR	2012	15906483	143.0	72.0	239.0	23000.0	11000.0	38000.0	10
	1746	Gambia	270	AFR	2000	1228863	143.0	108.0	183.0	1800.0	1300.0	2300.0	24
	1749	Gambia	270	AFR	2003	1348548	144.0	109.0	184.0	1900.0	1500.0	2500.0	24
	1747	Gambia	270	AFR	2001	1266691	144.0	109.0	185.0	1800.0	1400.0	2300.0	24
	1748	Gambia	270	AFR	2002	1306667	145.0	109.0	185.0	1900.0	1400.0	2400.0	24
	1540	Equatorial Guinea	226	AFR	2010	696167	145.0	68.0	250.0	1000.0	470.0	1700.0	8
	751	Burkina Faso	854	AFR	1993	9552473	146.0	71.0	247.0	14000.0	6800.0	24000.0	22
	1541	Equatorial Guinea	226	AFR	2011	715996	147.0	69.0	255.0	1100.0	490.0	1800.0	8
	513	Benin	204	AFR	1999	6740491	149.0	79.0	242.0	10000.0	5300.0	16000.0	20
	3937	Sao Tome and Principe	678	AFR	2002	144447	150.0	79.0	243.0	220.0	110.0	350.0	5
	750	Burkina Faso	854	AFR	1992	9297116	152.0	74.0	257.0	14000.0	6800.0	24000.0	23
	1542	Equatorial Guinea	226	AFR	2012	736296	152.0	70.0	265.0	1100.0	510.0	1900.0	8
	1543	Equatorial Guinea	226	AFR	2013	757014	153.0	68.0	270.0	1200.0	520.0	2000.0	8
	1567	Eritrea	232	AFR	2013	6333135	153.0	78.0	252.0	9700.0	5000.0	16000.0	20
	4735	Uganda	800	AFR	2013	37578876	154.0	85.0	243.0	58000.0	32000.0	91000.0	11

2717	Malawi	454	AFR	2011	15457531	154.0	79.0	254.0	24000.0	12000.0	39000.0	11
1824	Ghana	288	AFR	2006	21947779	154.0	84.0	244.0	34000.0	18000.0	54000.0	18
512	Benin	204	AFR	1998	6546493	157.0	82.0	255.0	10000.0	5400.0	17000.0	21
749	Burkina Faso	854	AFR	1991	9050090	157.0	75.0	267.0	14000.0	6800.0	24000.0	24
3936	Sao Tome and Principe	678	AFR	2001	141783	158.0	83.0	256.0	220.0	120.0	360.0	7
3300	Niger	562	AFR	2013	17831270	159.0	83.0	257.0	28000.0	15000.0	46000.0	17
1566	Eritrea	232	AFR	2012	6130922	159.0	83.0	260.0	9700.0	5100.0	16000.0	20
940	Chad	148	AFR	1990	5951574	161.0	85.0	261.0	9600.0	5000.0	16000.0	20
748	Burkina Faso	854	AFR	1990	8811033	163.0	78.0	279.0	14000.0	6900.0	25000.0	26
4734	Uganda	800	AFR	2012	36345860	163.0	92.0	255.0	59000.0	33000.0	93000.0	13
3299	Niger	562	AFR	2012	17157042	164.0	87.0	265.0	28000.0	15000.0	46000.0	18
511	Benin	204	AFR	1997	6361301	164.0	85.0	268.0	10000.0	5400.0	17000.0	22
1565	Eritrea	232	AFR	2011	5932852	165.0	86.0	268.0	9800.0	5100.0	16000.0	20
1823	Ghana	288	AFR	2005	21384034	166.0	90.0	264.0	35000.0	19000.0	56000.0	20
4829	United Republic of Tanzania	834	AFR	2011	46354607	166.0	87.0	268.0	77000.0	41000.0	120000.0	11
4830	United Republic of Tanzania	834	AFR	2012	47783107	167.0	89.0	270.0	80000.0	42000.0	130000.0	12
4828	United Republic of Tanzania	834	AFR	2010	44973330	167.0	87.0	271.0	75000.0	39000.0	120000.0	11
2389	Kenya	404	AFR	1995	27418077	167.0	95.0	258.0	46000.0	26000.0	71000.0	16
1564	Eritrea	232	AFR	2010	5741159	169.0	89.0	275.0	9700.0	5100.0	16000.0	21
2388	Kenya	404	AFR	1994	26634659	170.0	96.0	264.0	45000.0	26000.0	70000.0	18
4827	United Republic of Tanzania	834	AFR	2009	43639752	171.0	90.0	278.0	75000.0	39000.0	120000.0	12
3298	Niger	562	AFR	2011	16511462	171.0	91.0	276.0	28000.0	15000.0	46000.0	19
3935	Sao Tome and Principe	678	AFR	2000	139428	171.0	92.0	274.0	240.0	130.0	380.0	10
2716	Malawi	454	AFR	2010	15013694	172.0	91.0	277.0	26000.0	14000.0	42000.0	13
510	Benin	204	AFR	1996	6176318	172.0	89.0	281.0	11000.0	5500.0	17000.0	24
4831	United Republic of Tanzania	834	AFR	2013	49253126	172.0	92.0	277.0	85000.0	45000.0	140000.0	12
2390	Kenya	404	AFR	1996	28186224	174.0	98.0	270.0	49000.0	28000.0	76000.0	15
1563	Eritrea	232	AFR	2009	5557889	174.0	92.0	282.0	9700.0	5100.0	16000.0	21
844	Cameroon	120	AFR	1990	12070359	175.0	93.0	283.0	21000.0	11000.0	34000.0	22
4733	Uganda	800	AFR	2011	35148064	176.0	100.0	273.0	62000.0	35000.0	96000.0	15
941	Chad	148	AFR	1991	6142558	176.0	93.0	285.0	11000.0	5700.0	17000.0	23
1822	Ghana	288	AFR	2004	20835514	177.0	96.0	283.0	37000.0	20000.0	59000.0	22
1562	Eritrea	232	AFR	2008	5382163	178.0	94.0	288.0	9600.0	5100.0	16000.0	21
1554	Eritrea	232	AFR	2000	3939348	179.0	72.0	333.0	7000.0	2800.0	13000.0	14
3297	Niger	562	AFR	2010	15893746	180.0	96.0	289.0	29000.0	15000.0	46000.0	21
4826	United Republic of Tanzania	834	AFR	2008	42353790	181.0	96.0	294.0	77000.0	41000.0	120000.0	13
1561	Eritrea	232	AFR	2007	5209846	181.0	96.0	292.0	9400.0	5000.0	15000.0	21
509	Benin	204	AFR	1995	5985658	182.0	94.0	299.0	11000.0	5600.0	18000.0	25
2387	Kenya	404	AFR	1993	25839132	184.0	103.0	288.0	48000.0	27000.0	74000.0	22
1560	Eritrea	232	AFR	2006	5035036	185.0	98.0	298.0	9300.0	4900.0	15000.0	21
3934	Sao Tome and Principe	678	AFR	1999	137396	185.0	99.0	298.0	250.0	140.0	410.0	14
2391	Kenya	404	AFR	1997	28943647	189.0	107.0	295.0	55000.0	31000.0	85000.0	15
3296	Niger	562	AFR	2009	15302948	189.0	101.0	304.0	29000.0	15000.0	47000.0	23
4825	United Republic of Tanzania	834	AFR	2007	41119693	189.0	101.0	304.0	78000.0	42000.0	120000.0	14

	1559	Eritrea	232	AFR	2005	4854066	189.0	100.0	305.0	9200.0	4900.0	15000.0	20
	1821	Ghana	288	AFR	2003	20301686	189.0	101.0	303.0	38000.0	21000.0	61000.0	24
	2715	Malawi	454	AFR	2009	14573338	190.0	104.0	302.0	28000.0	15000.0	44000.0	14
	942	Chad	148	AFR	1992	6338934	190.0	98.0	310.0	12000.0	6200.0	20000.0	26
	1553	Eritrea	232	AFR	1999	3795384	191.0	56.0	407.0	7200.0	2100.0	15000.0	12
	1558	Eritrea	232	AFR	2004	4665522	192.0	102.0	311.0	9000.0	4700.0	14000.0	20
	795	Burundi	108	AFR	2013	10162532	193.0	104.0	309.0	20000.0	11000.0	31000.0	22
	508	Benin	204	AFR	1994	5786794	193.0	99.0	318.0	11000.0	5700.0	18000.0	27
	4732	Uganda	800	AFR	2010	33987213	194.0	110.0	300.0	66000.0	38000.0	100000.0	17
	4824	United Republic of Tanzania	834	AFR	2006	39942347	195.0	106.0	312.0	78000.0	42000.0	120000.0	14
	3933	Sao Tome and Principe	678	AFR	1998	135650	198.0	106.0	320.0	270.0	140.0	430.0	18
	1557	Eritrea	232	AFR	2003	4472533	199.0	105.0	321.0	8900.0	4700.0	14000.0	19
	963	Chad	148	AFR	2013	12825314	200.0	108.0	321.0	26000.0	14000.0	41000.0	22
	794	Burundi	108	AFR	2012	9849569	201.0	108.0	321.0	20000.0	11000.0	32000.0	24
	1820	Ghana	288	AFR	2002	19786307	201.0	107.0	324.0	40000.0	21000.0	64000.0	26
	3295	Niger	562	AFR	2008	14737895	201.0	108.0	323.0	30000.0	16000.0	48000.0	25
	3995	Senegal	686	AFR	2012	13726021	202.0	106.0	328.0	28000.0	15000.0	45000.0	21
	3994	Senegal	686	AFR	2011	13330737	202.0	107.0	327.0	27000.0	14000.0	44000.0	21
	3993	Senegal	686	AFR	2010	12950564	202.0	107.0	327.0	26000.0	14000.0	42000.0	21
	3996	Senegal	686	AFR	2013	14133280	202.0	106.0	328.0	29000.0	15000.0	46000.0	21
	4823	United Republic of Tanzania	834	AFR	2005	38824384	202.0	110.0	321.0	78000.0	43000.0	120000.0	15
	2863	Mauritania	478	AFR	2013	3889880	203.0	100.0	341.0	7900.0	3900.0	13000.0	26
	3992	Senegal	686	AFR	2009	12586827	203.0	107.0	330.0	26000.0	13000.0	41000.0	22
	943	Chad	148	AFR	1993	6542419	204.0	105.0	336.0	13000.0	6800.0	22000.0	29
	2386	Kenya	404	AFR	1992	25036941	206.0	112.0	329.0	52000.0	28000.0	82000.0	27
	962	Chad	148	AFR	2012	12448175	206.0	111.0	328.0	26000.0	14000.0	41000.0	23
	3932	Sao Tome and Principe	678	AFR	1997	134029	206.0	109.0	333.0	280.0	150.0	450.0	22
	1555	Eritrea	232	AFR	2001	4101609	206.0	107.0	338.0	8500.0	4400.0	14000.0	16
	507	Benin	204	AFR	1993	5582420	206.0	105.0	340.0	12000.0	5900.0	19000.0	29
	3991	Senegal	686	AFR	2008	12238791	206.0	109.0	333.0	25000.0	13000.0	41000.0	22
	1556	Eritrea	232	AFR	2002	4281576	208.0	111.0	335.0	8900.0	4700.0	14000.0	17
	793	Burundi	108	AFR	2011	9540362	209.0	114.0	334.0	20000.0	11000.0	32000.0	25
	4822	United Republic of Tanzania	834	AFR	2004	37765139	209.0	115.0	330.0	79000.0	43000.0	120000.0	15
	2714	Malawi	454	AFR	2008	14138207	210.0	118.0	327.0	30000.0	17000.0	46000.0	16
	845	Cameroon	120	AFR	1991	12430339	210.0	110.0	341.0	26000.0	14000.0	42000.0	28
	2392	Kenya	404	AFR	1998	29702246	210.0	118.0	327.0	62000.0	35000.0	97000.0	15
	3990	Senegal	686	AFR	2007	11904974	210.0	112.0	339.0	25000.0	13000.0	40000.0	23
	1615	Ethiopia	231	AFR	2013	94100756	211.0	170.0	257.0	200000.0	160000.0	240000.0	32
	961	Chad	148	AFR	2011	12080037	211.0	114.0	337.0	25000.0	14000.0	41000.0	24
	3931	Sao Tome and Principe	678	AFR	1996	132323	213.0	112.0	346.0	280.0	150.0	460.0	25
	4821	United Republic of Tanzania	834	AFR	2003	36760831	213.0	117.0	338.0	78000.0	43000.0	120000.0	16
	3989	Senegal	686	AFR	2006	11582925	214.0	114.0	345.0	25000.0	13000.0	40000.0	24
	1819	Ghana	288	AFR	2001	19293392	214.0	113.0	346.0	41000.0	22000.0	67000.0	28
	2862	Mauritania	478	AFR	2012	3796141	214.0	108.0	354.0	8100.0	4100.0	13000.0	27
	960	Chad	148	AFR	2010	11720781	215.0	116.0	345.0	25000.0	14000.0	40000.0	25
	3294	Niger	562	AFR	2007	14197289	215.0	114.0	347.0	31000.0	16000.0	49000.0	27
	4731	Uganda	800	AFR	2009	32864328	215.0	123.0	332.0	71000.0	40000.0	110000.0	20
	1203	Côte d'Ivoire	384	AFR	2013	20316086	215.0	115.0	346.0	44000.0	23000.0	70000.0	20
	944	Chad	148	AFR	1994	6755540	217.0	110.0	358.0	15000.0	7400.0	24000.0	31

4820	United Republic of Tanzania	834	AFR	2002	35806497	217.0	119.0	344.0	78000.0	43000.0	120000.0	16
792	Burundi	108	AFR	2010	9232753	218.0	118.0	349.0	20000.0	11000.0	32000.0	26
959	Chad	148	AFR	2009	11371325	219.0	117.0	353.0	25000.0	13000.0	40000.0	27
3988	Senegal	686	AFR	2005	11270826	219.0	116.0	352.0	25000.0	13000.0	40000.0	24
3930	Sao Tome and Principe	678	AFR	1995	130378	220.0	115.0	357.0	290.0	150.0	470.0	29
4819	United Republic of Tanzania	834	AFR	2001	34895398	220.0	122.0	346.0	77000.0	43000.0	120000.0	17
958	Chad	148	AFR	2008	11030628	221.0	118.0	356.0	24000.0	13000.0	39000.0	28
4818	United Republic of Tanzania	834	AFR	2000	34020512	221.0	123.0	348.0	75000.0	42000.0	120000.0	17
3973	Senegal	686	AFR	1990	7514110	221.0	117.0	358.0	17000.0	8800.0	27000.0	26
3974	Senegal	686	AFR	1991	7749606	221.0	118.0	356.0	17000.0	9100.0	28000.0	25
4816	United Republic of Tanzania	834	AFR	1998	32378333	222.0	124.0	347.0	72000.0	40000.0	110000.0	18
4817	United Republic of Tanzania	834	AFR	1999	33183093	222.0	124.0	348.0	74000.0	41000.0	120000.0	18
506	Benin	204	AFR	1992	5378226	222.0	113.0	366.0	12000.0	6100.0	20000.0	32
4815	United Republic of Tanzania	834	AFR	1997	31586039	222.0	125.0	347.0	70000.0	39000.0	110000.0	19
957	Chad	148	AFR	2007	10694366	223.0	118.0	361.0	24000.0	13000.0	39000.0	29
1614	Ethiopia	231	AFR	2012	91728849	224.0	180.0	272.0	210000.0	170000.0	250000.0	35
1202	Côte d'Ivoire	384	AFR	2012	19839750	224.0	121.0	359.0	45000.0	24000.0	71000.0	21
4814	United Republic of Tanzania	834	AFR	1996	30780453	225.0	126.0	352.0	69000.0	39000.0	110000.0	21
3987	Senegal	686	AFR	2004	10967568	225.0	120.0	363.0	25000.0	13000.0	40000.0	26
3975	Senegal	686	AFR	1992	7990968	225.0	120.0	363.0	18000.0	9600.0	29000.0	26
956	Chad	148	AFR	2006	10356822	226.0	119.0	366.0	23000.0	12000.0	38000.0	30
2861	Mauritania	478	AFR	2011	3702763	226.0	116.0	372.0	8400.0	4300.0	14000.0	29
1818	Ghana	288	AFR	2000	18825034	226.0	118.0	367.0	42000.0	22000.0	69000.0	30
955	Chad	148	AFR	2005	10014413	227.0	119.0	369.0	23000.0	12000.0	37000.0	31
3929	Sao Tome and Principe	678	AFR	1994	128135	227.0	118.0	369.0	290.0	150.0	470.0	31
4730	Uganda	800	AFR	2008	31778799	228.0	130.0	354.0	72000.0	41000.0	110000.0	22
945	Chad	148	AFR	1995	6980351	228.0	115.0	379.0	16000.0	8100.0	26000.0	33
791	Burundi	108	AFR	2009	8926687	230.0	125.0	365.0	21000.0	11000.0	33000.0	28
2713	Malawi	454	AFR	2007	13713758	230.0	131.0	357.0	32000.0	18000.0	49000.0	18
4813	United Republic of Tanzania	834	AFR	1995	29944302	231.0	129.0	361.0	69000.0	39000.0	110000.0	23
954	Chad	148	AFR	2004	9665024	231.0	121.0	376.0	22000.0	12000.0	36000.0	32
2393	Kenya	404	AFR	1999	30478597	232.0	130.0	363.0	71000.0	40000.0	110000.0	16
3293	Niger	562	AFR	2006	13679705	232.0	122.0	376.0	32000.0	17000.0	51000.0	30
3976	Senegal	686	AFR	1993	8234586	232.0	123.0	374.0	19000.0	10000.0	31000.0	26
2385	Kenya	404	AFR	1991	24237056	232.0	121.0	379.0	56000.0	29000.0	92000.0	32
3986	Senegal	686	AFR	2003	10673535	233.0	125.0	374.0	25000.0	13000.0	40000.0	27
1552	Eritrea	232	AFR	1998	3668350	233.0	68.0	498.0	8600.0	2500.0	18000.0	11
1201	Côte d'Ivoire	384	AFR	2011	19389954	235.0	129.0	374.0	46000.0	25000.0	72000.0	23
953	Chad	148	AFR	2003	9311234	235.0	122.0	382.0	22000.0	11000.0	36000.0	33
3928	Sao Tome and Principe	678	AFR	1993	125628	235.0	122.0	384.0	300.0	150.0	480.0	33
505	Benin	204	AFR	1991	5182525	237.0	120.0	393.0	12000.0	6200.0	20000.0	34
1613	Ethiopia	231	AFR	2011	89393063	237.0	191.0	288.0	210000.0	170000.0	260000.0	39
1817	Ghana	288	AFR	1999	18384302	237.0	123.0	387.0	44000.0	23000.0	71000.0	32
946	Chad	148	AFR	1996	7216321	238.0	121.0	395.0	17000.0	8700.0	29000.0	35

	819	Cabo Verde	132	AFR	2013	498897	238.0	125.0	386.0	1200.0	630.0	1900.0	30
	952	Chad	148	AFR	2002	8959964	239.0	124.0	390.0	21000.0	11000.0	35000.0	34
	2860	Mauritania	478	AFR	2010	3609420	239.0	123.0	391.0	8600.0	4400.0	14000.0	30
	3977	Senegal	686	AFR	1994	8475766	240.0	128.0	387.0	20000.0	11000.0	33000.0	27
	3985	Senegal	686	AFR	2002	10390050	241.0	129.0	389.0	25000.0	13000.0	40000.0	28
	3927	Sao Tome and Principe	678	AFR	1992	122929	242.0	125.0	397.0	300.0	150.0	490.0	34
	790	Burundi	108	AFR	2008	8624280	242.0	131.0	387.0	21000.0	11000.0	33000.0	30
	951	Chad	148	AFR	2001	8620917	242.0	125.0	397.0	21000.0	11000.0	34000.0	35
	818	Cabo Verde	132	AFR	2012	4944401	243.0	128.0	393.0	1200.0	630.0	1900.0	30
	4812	United Republic of Tanzania	834	AFR	1994	29067333	243.0	137.0	379.0	71000.0	40000.0	110000.0	26
	1975	Guinea	324	AFR	2013	11745189	244.0	133.0	387.0	29000.0	16000.0	45000.0	27
	947	Chad	148	AFR	1997	7463347	245.0	124.0	406.0	18000.0	9200.0	30000.0	36
	817	Cabo Verde	132	AFR	2011	490556	247.0	131.0	401.0	1200.0	640.0	2000.0	31
	950	Chad	148	AFR	2000	8301151	247.0	127.0	407.0	21000.0	11000.0	34000.0	36
	4729	Uganda	800	AFR	2007	30728747	247.0	139.0	387.0	76000.0	43000.0	120000.0	25
	3978	Senegal	686	AFR	1995	8711528	247.0	131.0	399.0	22000.0	11000.0	35000.0	29
	3926	Sao Tome and Principe	678	AFR	1991	120154	248.0	126.0	411.0	300.0	150.0	490.0	36
	1816	Ghana	288	AFR	1998	17968830	248.0	129.0	406.0	45000.0	23000.0	73000.0	33
	948	Chad	148	AFR	1998	7724316	249.0	126.0	412.0	19000.0	9700.0	32000.0	36
	2712	Malawi	454	AFR	2006	13307535	249.0	141.0	387.0	33000.0	19000.0	52000.0	20
	3984	Senegal	686	AFR	2001	10119118	249.0	133.0	400.0	25000.0	13000.0	40000.0	29
	1612	Ethiopia	231	AFR	2010	87095281	250.0	199.0	307.0	220000.0	170000.0	270000.0	42
	949	Chad	148	AFR	1999	8002899	250.0	127.0	413.0	20000.0	10000.0	33000.0	36
	3292	Niger	562	AFR	2005	13183798	250.0	130.0	409.0	33000.0	17000.0	54000.0	34
	1200	Côte d'Ivoire	384	AFR	2010	18976588	250.0	137.0	395.0	47000.0	26000.0	75000.0	25
	846	Cameroon	120	AFR	1992	12796831	250.0	127.0	413.0	32000.0	16000.0	53000.0	36
	1974	Guinea	324	AFR	2012	11451273	251.0	137.0	400.0	29000.0	16000.0	46000.0	29
	2859	Mauritania	478	AFR	2009	3516077	252.0	130.0	413.0	8900.0	4600.0	15000.0	32
	3983	Senegal	686	AFR	2000	9861679	253.0	135.0	408.0	25000.0	13000.0	40000.0	30
	3979	Senegal	686	AFR	1996	8940298	253.0	135.0	408.0	23000.0	12000.0	36000.0	30
	504	Benin	204	AFR	1990	5001271	254.0	128.0	423.0	13000.0	6400.0	21000.0	37
	2394	Kenya	404	AFR	2000	31285050	254.0	140.0	400.0	79000.0	44000.0	130000.0	18
	816	Cabo Verde	132	AFR	2010	487601	254.0	135.0	411.0	1200.0	660.0	2000.0	32
	3925	Sao Tome and Principe	678	AFR	1990	117395	255.0	128.0	426.0	300.0	150.0	500.0	37
	3982	Senegal	686	AFR	1999	9618564	256.0	136.0	413.0	25000.0	13000.0	40000.0	31
	3980	Senegal	686	AFR	1997	9164050	257.0	137.0	414.0	24000.0	13000.0	38000.0	30
	3981	Senegal	686	AFR	1998	9387783	257.0	137.0	415.0	24000.0	13000.0	39000.0	31
	4218	South Sudan	728	AFR	2012	10837527	257.0	118.0	448.0	28000.0	13000.0	49000.0	32
	789	Burundi	108	AFR	2007	8328312	258.0	139.0	413.0	22000.0	12000.0	34000.0	32
	1546	Eritrea	232	AFR	1992	3331918	258.0	75.0	551.0	8600.0	2500.0	18000.0	20
	2384	Kenya	404	AFR	1990	23446439	259.0	130.0	431.0	61000.0	31000.0	100000.0	37
	1815	Ghana	288	AFR	1997	17568461	260.0	133.0	428.0	46000.0	23000.0	75000.0	35
	4811	United Republic of Tanzania	834	AFR	1993	28157055	260.0	145.0	409.0	73000.0	41000.0	120000.0	29
	1111	Congo	178	AFR	1993	2578424	260.0	131.0	431.0	6700.0	3400.0	11000.0	35
	815	Cabo Verde	132	AFR	2009	485714	261.0	137.0	423.0	1300.0	670.0	2100.0	34
	1112	Congo	178	AFR	1994	2647817	261.0	137.0	424.0	6900.0	3600.0	11000.0	33
	1973	Guinea	324	AFR	2011	11161530	261.0	142.0	416.0	29000.0	16000.0	46000.0	31
	1611	Ethiopia	231	AFR	2009	84838032	264.0	208.0	326.0	220000.0	180000.0	280000.0	46
	1199	Côte d'Ivoire	384	AFR	2009	18601342	265.0	147.0	418.0	49000.0	27000.0	78000.0	28
	2858	Mauritania	478	AFR	2008	3422901	266.0	138.0	435.0	9100.0	4700.0	15000.0	34
	1110	Congo	178	AFR	1992	2511819	266.0	128.0	453.0	6700.0	3200.0	11000.0	38



814	Cabo Verde	132	AFR	2008	484651	267.0	139.0	434.0	1300.0	680.0	2100.0	35
2711	Malawi	454	AFR	2005	12924746	267.0	152.0	415.0	35000.0	20000.0	54000.0	22
1113	Congo	178	AFR	1995	2720633	268.0	144.0	429.0	7300.0	3900.0	12000.0	31
4217	South Sudan	728	AFR	2011	10381110	268.0	120.0	474.0	28000.0	12000.0	49000.0	35
1551	Eritrea	232	AFR	1997	3560353	269.0	78.0	575.0	9600.0	2800.0	20000.0	9
1814	Ghana	288	AFR	1996	17169151	270.0	136.0	447.0	46000.0	23000.0	77000.0	37
3291	Niger	562	AFR	2004	12708897	270.0	139.0	444.0	34000.0	18000.0	56000.0	38
813	Cabo Verde	132	AFR	2007	483713	272.0	142.0	443.0	1300.0	690.0	2100.0	37
1972	Guinea	324	AFR	2010	10876033	272.0	148.0	433.0	30000.0	16000.0	47000.0	33
2395	Kenya	404	AFR	2001	32126351	275.0	151.0	435.0	88000.0	49000.0	140000.0	19
1109	Congo	178	AFR	1991	2447020	277.0	126.0	487.0	6800.0	3100.0	12000.0	41
812	Cabo Verde	132	AFR	2006	481940	278.0	144.0	455.0	1300.0	700.0	2200.0	38
1813	Ghana	288	AFR	1995	16760926	279.0	139.0	466.0	47000.0	23000.0	78000.0	38
2405	Kenya	404	AFR	2011	42027891	279.0	143.0	459.0	120000.0	60000.0	190000.0	18
788	Burundi	108	AFR	2006	8042579	279.0	150.0	448.0	22000.0	12000.0	36000.0	36
1610	Ethiopia	231	AFR	2008	82621190	280.0	218.0	350.0	230000.0	180000.0	290000.0	50
2406	Kenya	404	AFR	2012	43178141	280.0	148.0	452.0	120000.0	64000.0	200000.0	19
1114	Congo	178	AFR	1996	2797572	280.0	151.0	447.0	7800.0	4200.0	13000.0	30
2857	Mauritania	478	AFR	2007	3330037	281.0	146.0	459.0	9400.0	4900.0	15000.0	36
811	Cabo Verde	132	AFR	2005	478651	282.0	146.0	463.0	1400.0	700.0	2200.0	39
4728	Uganda	800	AFR	2006	29711397	282.0	157.0	443.0	84000.0	47000.0	130000.0	30
2710	Malawi	454	AFR	2004	12569091	283.0	160.0	439.0	36000.0	20000.0	55000.0	24
2407	Kenya	404	AFR	2013	44353691	283.0	156.0	447.0	130000.0	69000.0	200000.0	20
4810	United Republic of Tanzania	834	AFR	1992	27236099	284.0	158.0	448.0	77000.0	43000.0	120000.0	34
1971	Guinea	324	AFR	2009	10593248	284.0	155.0	452.0	30000.0	16000.0	48000.0	35
2404	Kenya	404	AFR	2010	40909194	285.0	143.0	474.0	120000.0	58000.0	190000.0	18
1198	Côte d'Ivoire	384	AFR	2008	18260044	285.0	158.0	447.0	52000.0	29000.0	82000.0	32
1812	Ghana	288	AFR	1994	16339278	286.0	142.0	478.0	47000.0	23000.0	78000.0	39
4219	South Sudan	728	AFR	2013	11296173	286.0	122.0	518.0	32000.0	14000.0	58000.0	40
810	Cabo Verde	132	AFR	2004	473577	287.0	148.0	472.0	1400.0	700.0	2200.0	41
1108	Congo	178	AFR	1990	2383283	290.0	121.0	533.0	6900.0	2900.0	13000.0	44
1811	Ghana	288	AFR	1993	15907265	291.0	145.0	486.0	46000.0	23000.0	77000.0	41
847	Cameroon	120	AFR	1993	13169247	292.0	144.0	490.0	38000.0	19000.0	64000.0	43
809	Cabo Verde	132	AFR	2003	466939	293.0	150.0	482.0	1400.0	700.0	2300.0	42
772	Burundi	108	AFR	1990	5605873	294.0	154.0	477.0	16000.0	8700.0	27000.0	37
3290	Niger	562	AFR	2003	12254040	294.0	150.0	486.0	36000.0	18000.0	60000.0	42
1547	Eritrea	232	AFR	1993	3344626	294.0	86.0	625.0	9800.0	2900.0	21000.0	15
2396	Kenya	404	AFR	2002	33000524	295.0	162.0	468.0	97000.0	53000.0	150000.0	20
1810	Ghana	288	AFR	1992	15471695	295.0	143.0	500.0	46000.0	22000.0	77000.0	42
1609	Ethiopia	231	AFR	2007	80440708	296.0	227.0	374.0	240000.0	180000.0	300000.0	55
1970	Guinea	324	AFR	2008	10314678	296.0	159.0	474.0	31000.0	16000.0	49000.0	37
1115	Congo	178	AFR	1997	2878333	296.0	161.0	471.0	8500.0	4600.0	14000.0	29
2403	Kenya	404	AFR	2009	39824734	296.0	148.0	493.0	120000.0	59000.0	200000.0	18
808	Cabo Verde	132	AFR	2002	459140	298.0	152.0	491.0	1400.0	700.0	2300.0	43
2856	Mauritania	478	AFR	2006	3237713	299.0	156.0	488.0	9700.0	5000.0	16000.0	38
2709	Malawi	454	AFR	2003	12238739	299.0	171.0	462.0	37000.0	21000.0	57000.0	26
1809	Ghana	288	AFR	1991	15043053	299.0	140.0	519.0	45000.0	21000.0	78000.0	43
867	Cameroon	120	AFR	2013	22253959	299.0	164.0	472.0	66000.0	37000.0	110000.0	35
1550	Eritrea	232	AFR	1996	3473399	301.0	86.0	647.0	10000.0	3000.0	22000.0	8
866	Cameroon	120	AFR	2012	21699631	304.0	168.0	480.0	66000.0	36000.0	100000.0	36
807	Cabo Verde	132	AFR	2001	450812	304.0	154.0	502.0	1400.0	700.0	2300.0	44
787	Burundi	108	AFR	2005	7770392	305.0	163.0	490.0	24000.0	13000.0	38000.0	40

1197	Côte d'Ivoire	384	AFR	2007	17949061	306.0	169.0	481.0	55000.0	30000.0	86000.0	36
5100	Zimbabwe	716	AFR	1994	11428655	307.0	173.0	478.0	35000.0	20000.0	55000.0	26
1808	Ghana	288	AFR	1990	14628693	307.0	136.0	547.0	45000.0	20000.0	80000.0	45
806	Cabo Verde	132	AFR	2000	442426	308.0	156.0	510.0	1400.0	690.0	2300.0	45
4320	Swaziland	748	AFR	1994	944223	308.0	168.0	490.0	2900.0	1600.0	4600.0	29
5099	Zimbabwe	716	AFR	1993	11210802	308.0	173.0	481.0	35000.0	19000.0	54000.0	30
4727	Uganda	800	AFR	2005	28724869	308.0	170.0	486.0	88000.0	49000.0	140000.0	34
2402	Kenya	404	AFR	2008	38773277	310.0	157.0	513.0	120000.0	61000.0	200000.0	19
1548	Eritrea	232	AFR	1994	3365933	310.0	90.0	664.0	10000.0	3000.0	22000.0	11
2397	Kenya	404	AFR	2003	33905011	312.0	169.0	498.0	110000.0	57000.0	170000.0	21
1545	Eritrea	232	AFR	1991	3311719	313.0	142.0	550.0	10000.0	4700.0	18000.0	28
865	Cameroon	120	AFR	2011	21156272	313.0	174.0	492.0	66000.0	37000.0	100000.0	37
4809	United Republic of Tanzania	834	AFR	1991	26337403	313.0	170.0	499.0	82000.0	45000.0	130000.0	40
1969	Guinea	324	AFR	2007	10046967	313.0	167.0	504.0	31000.0	17000.0	51000.0	41
1608	Ethiopia	231	AFR	2006	78290649	314.0	237.0	401.0	250000.0	190000.0	310000.0	60
2708	Malawi	454	AFR	2002	11926778	314.0	179.0	485.0	37000.0	21000.0	58000.0	28
1116	Congo	178	AFR	1998	2961357	314.0	172.0	498.0	9300.0	5100.0	15000.0	28
805	Cabo Verde	132	AFR	1999	434168	314.0	158.0	521.0	1400.0	690.0	2300.0	45
5101	Zimbabwe	716	AFR	1995	11639364	316.0	174.0	501.0	37000.0	20000.0	58000.0	23
804	Cabo Verde	132	AFR	1998	425932	317.0	160.0	528.0	1400.0	680.0	2200.0	46
1549	Eritrea	232	AFR	1995	3407812	317.0	92.0	679.0	11000.0	3100.0	23000.0	9
2855	Mauritania	478	AFR	2005	3146164	318.0	165.0	521.0	10000.0	5200.0	16000.0	41
3289	Niger	562	AFR	2002	11817297	319.0	160.0	532.0	38000.0	19000.0	63000.0	47
803	Cabo Verde	132	AFR	1997	417562	320.0	162.0	530.0	1300.0	680.0	2200.0	47
802	Cabo Verde	132	AFR	1996	408790	321.0	163.0	532.0	1300.0	660.0	2200.0	47
3322	Nigeria	566	AFR	2011	164192925	322.0	249.0	403.0	530000.0	410000.0	660000.0	93
3321	Nigeria	566	AFR	2010	159707780	323.0	251.0	403.0	520000.0	400000.0	640000.0	93
3323	Nigeria	566	AFR	2012	168833776	323.0	246.0	410.0	550000.0	420000.0	690000.0	93
5098	Zimbabwe	716	AFR	1992	10981267	324.0	178.0	513.0	36000.0	20000.0	56000.0	36
4321	Swaziland	748	AFR	1995	963428	324.0	181.0	508.0	3100.0	1700.0	4900.0	28
4319	Swaziland	748	AFR	1993	926224	324.0	174.0	519.0	3000.0	1600.0	4800.0	34
801	Cabo Verde	132	AFR	1995	399477	324.0	164.0	536.0	1300.0	660.0	2100.0	48
3320	Nigeria	566	AFR	2009	155381020	324.0	253.0	404.0	500000.0	390000.0	630000.0	94
3302	Nigeria	566	AFR	1991	98085373	324.0	245.0	413.0	320000.0	240000.0	410000.0	100
4726	Uganda	800	AFR	2004	27766986	324.0	179.0	511.0	90000.0	50000.0	140000.0	36
3301	Nigeria	566	AFR	1990	95617350	325.0	241.0	420.0	310000.0	230000.0	400000.0	99
3319	Nigeria	566	AFR	2008	151208080	325.0	254.0	405.0	490000.0	380000.0	610000.0	94
2398	Kenya	404	AFR	2004	34834606	326.0	175.0	522.0	110000.0	61000.0	180000.0	21
3303	Nigeria	566	AFR	1992	100592242	326.0	248.0	414.0	330000.0	250000.0	420000.0	101
3324	Nigeria	566	AFR	2013	173615345	326.0	246.0	418.0	570000.0	430000.0	730000.0	94
800	Cabo Verde	132	AFR	1994	389504	326.0	166.0	540.0	1300.0	650.0	2100.0	48
864	Cameroon	120	AFR	2010	20624343	326.0	181.0	514.0	67000.0	37000.0	110000.0	39
1968	Guinea	324	AFR	2006	9798963	327.0	173.0	529.0	32000.0	17000.0	52000.0	44
2401	Kenya	404	AFR	2007	37752304	327.0	169.0	535.0	120000.0	64000.0	200000.0	20
3304	Nigeria	566	AFR	1993	103144749	327.0	249.0	416.0	340000.0	260000.0	430000.0	101
3318	Nigeria	566	AFR	2007	147187353	328.0	257.0	408.0	480000.0	380000.0	600000.0	95
799	Cabo Verde	132	AFR	1993	379100	328.0	167.0	542.0	1200.0	630.0	2100.0	48
2707	Malawi	454	AFR	2001	11623166	328.0	186.0	508.0	38000.0	22000.0	59000.0	30
3305	Nigeria	566	AFR	1994	105752796	329.0	248.0	420.0	350000.0	260000.0	440000.0	102
3317	Nigeria	566	AFR	2006	143314909	329.0	258.0	410.0	470000.0	370000.0	590000.0	96
1607	Ethiopia	231	AFR	2005	76167240	331.0	250.0	422.0	250000.0	190000.0	320000.0	66
798	Cabo Verde	132	AFR	1992	368873	331.0	168.0	549.0	1200.0	620.0	2000.0	48
1196	Côte d'Ivoire	384	AFR	2006	17662417	331.0	182.0	523.0	58000.0	32000.0	92000.0	40

848	Cameroon	120	AFR	1994	13546948	331.0	160.0	564.0	45000.0	22000.0	76000.0	51
3306	Nigeria	566	AFR	1995	108424827	332.0	250.0	424.0	360000.0	270000.0	460000.0	103
2576	Liberia	430	AFR	1990	2102877	332.0	171.0	545.0	7000.0	3600.0	11000.0	38
3316	Nigeria	566	AFR	2005	139585891	333.0	259.0	415.0	460000.0	360000.0	580000.0	97
5102	Zimbabwe	716	AFR	1996	11846110	333.0	176.0	539.0	39000.0	21000.0	64000.0	22
797	Cabo Verde	132	AFR	1991	359642	333.0	168.0	554.0	1200.0	600.0	2000.0	48
3307	Nigeria	566	AFR	1996	111166210	334.0	252.0	428.0	370000.0	280000.0	480000.0	103
786	Burundi	108	AFR	2004	7510771	334.0	177.0	539.0	25000.0	13000.0	40000.0	44
3315	Nigeria	566	AFR	2004	135999250	334.0	260.0	417.0	450000.0	350000.0	570000.0	98
134	Angola	24	AFR	2004	15976715	335.0	152.0	588.0	54000.0	24000.0	94000.0	24
2399	Kenya	404	AFR	2005	35785718	335.0	179.0	540.0	120000.0	64000.0	190000.0	22
2400	Kenya	404	AFR	2006	36757498	335.0	176.0	544.0	120000.0	65000.0	200000.0	21
796	Cabo Verde	132	AFR	1990	351960	335.0	165.0	562.0	1200.0	580.0	2000.0	49
2697	Malawi	454	AFR	1991	9657518	335.0	179.0	538.0	32000.0	17000.0	52000.0	38
1117	Congo	178	AFR	1999	3044444	335.0	184.0	530.0	10000.0	5600.0	16000.0	29
135	Angola	24	AFR	2005	16544376	336.0	149.0	599.0	56000.0	25000.0	99000.0	22
3314	Nigeria	566	AFR	2003	132550146	336.0	262.0	420.0	450000.0	350000.0	560000.0	100
3308	Nigeria	566	AFR	1997	113979481	337.0	257.0	428.0	380000.0	290000.0	490000.0	104
5095	Zambia	894	AFR	2013	14538640	338.0	193.0	524.0	49000.0	28000.0	76000.0	25
3309	Nigeria	566	AFR	1998	116867371	338.0	259.0	428.0	400000.0	300000.0	500000.0	104
3313	Nigeria	566	AFR	2002	129224641	338.0	262.0	422.0	440000.0	340000.0	550000.0	101
2696	Malawi	454	AFR	1990	9447123	339.0	171.0	562.0	32000.0	16000.0	53000.0	40
3310	Nigeria	566	AFR	1999	119831888	339.0	259.0	430.0	410000.0	310000.0	520000.0	103
3312	Nigeria	566	AFR	2001	126004992	340.0	262.0	427.0	430000.0	330000.0	540000.0	102
2854	Mauritania	478	AFR	2004	3055425	340.0	177.0	555.0	10000.0	5400.0	17000.0	43
3311	Nigeria	566	AFR	2000	122876727	340.0	261.0	429.0	420000.0	320000.0	530000.0	103
136	Angola	24	AFR	2006	17122409	341.0	150.0	608.0	58000.0	26000.0	100000.0	22
2706	Malawi	454	AFR	2000	11321496	341.0	193.0	530.0	39000.0	22000.0	60000.0	32
863	Cameroon	120	AFR	2009	20103945	341.0	189.0	537.0	69000.0	38000.0	110000.0	42
2698	Malawi	454	AFR	1992	9759434	342.0	188.0	541.0	33000.0	18000.0	53000.0	38
1967	Guinea	324	AFR	2005	9576331	343.0	180.0	557.0	33000.0	17000.0	53000.0	47
5093	Zambia	894	AFR	2011	13633796	343.0	189.0	541.0	47000.0	26000.0	74000.0	23
4808	United Republic of Tanzania	834	AFR	1990	25484814	344.0	180.0	559.0	88000.0	46000.0	140000.0	46
4725	Uganda	800	AFR	2003	26838428	344.0	189.0	545.0	92000.0	51000.0	150000.0	40
133	Angola	24	AFR	2003	15421075	346.0	167.0	588.0	53000.0	26000.0	91000.0	28
2577	Liberia	430	AFR	1991	2066060	346.0	179.0	568.0	7200.0	3700.0	12000.0	42
5094	Zambia	894	AFR	2012	14075099	347.0	196.0	540.0	49000.0	28000.0	76000.0	25
3288	Niger	562	AFR	2001	11396434	348.0	172.0	586.0	40000.0	20000.0	67000.0	52
137	Angola	24	AFR	2007	17712824	348.0	154.0	618.0	62000.0	27000.0	110000.0	24
651	Botswana	72	AFR	2013	2021144	348.0	194.0	545.0	7000.0	3900.0	11000.0	22
1606	Ethiopia	231	AFR	2004	74066147	350.0	264.0	448.0	260000.0	200000.0	330000.0	72
5092	Zambia	894	AFR	2010	13216985	352.0	192.0	559.0	47000.0	25000.0	74000.0	23
5103	Zimbabwe	716	AFR	1997	12045813	352.0	183.0	576.0	42000.0	22000.0	69000.0	22
1118	Congo	178	AFR	2000	3126204	353.0	192.0	561.0	11000.0	6000.0	18000.0	30
5097	Zimbabwe	716	AFR	1991	10733048	354.0	185.0	577.0	38000.0	20000.0	62000.0	44
138	Angola	24	AFR	2008	18314441	355.0	158.0	631.0	65000.0	29000.0	120000.0	26
2705	Malawi	454	AFR	1999	11012707	355.0	201.0	552.0	39000.0	22000.0	61000.0	34
2699	Malawi	454	AFR	1993	9800635	356.0	199.0	557.0	35000.0	20000.0	55000.0	39
1195	Côte d'Ivoire	384	AFR	2005	17393994	356.0	194.0	566.0	62000.0	34000.0	99000.0	45
1966	Guinea	324	AFR	2004	9379621	357.0	186.0	583.0	33000.0	17000.0	55000.0	50
862	Cameroon	120	AFR	2008	19595026	357.0	197.0	563.0	70000.0	39000.0	110000.0	44
2578	Liberia	430	AFR	1992	2028672	359.0	185.0	590.0	7300.0	3800.0	12000.0	46
650	Botswana	72	AFR	2012	2003910	360.0	197.0	572.0	7200.0	4000.0	11000.0	23
4318	Swaziland	748	AFR	1992	907947	362.0	192.0	586.0	3300.0	1700.0	5300.0	43

	2853	Mauritania	478	AFR	2003	2965667	364.0	190.0	594.0	11000.0	5600.0	18000.0	46
	132	Angola	24	AFR	2002	14886574	364.0	186.0	599.0	54000.0	28000.0	89000.0	33
	120	Angola	24	AFR	1990	10333844	365.0	185.0	606.0	38000.0	19000.0	63000.0	47
	4724	Uganda	800	AFR	2002	25943441	366.0	200.0	580.0	95000.0	52000.0	150000.0	43
	139	Angola	24	AFR	2009	18926650	368.0	167.0	646.0	70000.0	32000.0	120000.0	28
	2704	Malawi	454	AFR	1998	10700180	368.0	210.0	569.0	39000.0	22000.0	61000.0	37
	849	Cameroon	120	AFR	1995	13929575	369.0	176.0	632.0	51000.0	25000.0	88000.0	58
	2579	Liberia	430	AFR	1993	2006349	370.0	189.0	610.0	7400.0	3800.0	12000.0	49
	861	Cameroon	120	AFR	2007	19097676	370.0	203.0	587.0	71000.0	39000.0	110000.0	47
	4322	Swaziland	748	AFR	1996	984506	370.0	209.0	576.0	3600.0	2100.0	5700.0	31
	2700	Malawi	454	AFR	1994	9851737	370.0	206.0	581.0	36000.0	20000.0	57000.0	40
	1605	Ethiopia	231	AFR	2003	71989666	370.0	278.0	474.0	270000.0	200000.0	340000.0	79
	785	Burundi	108	AFR	2003	7264340	370.0	196.0	598.0	27000.0	14000.0	43000.0	50
	1965	Guinea	324	AFR	2003	9204581	371.0	191.0	609.0	34000.0	18000.0	56000.0	53
	773	Burundi	108	AFR	1991	5749774	371.0	191.0	608.0	21000.0	11000.0	35000.0	51
	2587	Liberia	430	AFR	2001	2998770	371.0	191.0	609.0	11000.0	5700.0	18000.0	53
	2588	Liberia	430	AFR	2002	3070673	372.0	196.0	605.0	11000.0	6000.0	19000.0	52
	2586	Liberia	430	AFR	2000	2891968	373.0	190.0	617.0	11000.0	5500.0	18000.0	55
	5091	Zambia	894	AFR	2009	12825031	373.0	202.0	595.0	48000.0	26000.0	76000.0	24
	5104	Zimbabwe	716	AFR	1998	12229500	373.0	196.0	608.0	46000.0	24000.0	74000.0	22
	1119	Congo	178	AFR	2001	3205636	374.0	204.0	593.0	12000.0	6500.0	19000.0	33
	2589	Liberia	430	AFR	2003	3124222	375.0	199.0	607.0	12000.0	6200.0	19000.0	51
	4198	South Africa	710	AFR	1995	41426810	376.0	188.0	628.0	160000.0	78000.0	260000.0	30
	649	Botswana	72	AFR	2011	1986701	377.0	205.0	601.0	7500.0	4100.0	12000.0	24
	4197	South Africa	710	AFR	1994	40561776	377.0	186.0	635.0	150000.0	76000.0	260000.0	31
	2703	Malawi	454	AFR	1997	10404259	378.0	214.0	588.0	39000.0	22000.0	61000.0	38
	2580	Liberia	430	AFR	1994	2019148	378.0	192.0	627.0	7600.0	3900.0	13000.0	52
	131	Angola	24	AFR	2001	14385283	379.0	200.0	615.0	55000.0	29000.0	88000.0	39
	2585	Liberia	430	AFR	1999	2741755	379.0	190.0	631.0	10000.0	5200.0	17000.0	56
	2701	Malawi	454	AFR	1995	9964065	380.0	211.0	597.0	38000.0	21000.0	59000.0	40
	2590	Liberia	430	AFR	2004	3184643	380.0	204.0	611.0	12000.0	6500.0	19000.0	50
	3287	Niger	562	AFR	2000	10989815	381.0	185.0	646.0	42000.0	20000.0	71000.0	59
	2702	Malawi	454	AFR	1996	10153315	382.0	213.0	599.0	39000.0	22000.0	61000.0	40
	140	Angola	24	AFR	2010	19549124	382.0	178.0	662.0	75000.0	35000.0	130000.0	30
	4723	Uganda	800	AFR	2001	25088033	383.0	208.0	609.0	96000.0	52000.0	150000.0	46
	5089	Zambia	894	AFR	2007	12109620	383.0	202.0	622.0	46000.0	24000.0	75000.0	21
	2584	Liberia	430	AFR	1998	2558085	384.0	192.0	642.0	9800.0	4900.0	16000.0	57
	2581	Liberia	430	AFR	1995	2079921	385.0	194.0	641.0	8000.0	4000.0	13000.0	55
	1194	Côte d'Ivoire	384	AFR	2004	17144325	385.0	208.0	616.0	66000.0	36000.0	110000.0	50
	1964	Guinea	324	AFR	2002	9045748	386.0	197.0	637.0	35000.0	18000.0	58000.0	56
	2591	Liberia	430	AFR	2005	3269786	387.0	209.0	619.0	13000.0	6800.0	20000.0	48
	121	Angola	24	AFR	1991	10652727	387.0	198.0	639.0	41000.0	21000.0	68000.0	52
	2582	Liberia	430	AFR	1996	2197801	388.0	194.0	649.0	8500.0	4300.0	14000.0	57
	2852	Mauritania	478	AFR	2002	2877431	388.0	201.0	637.0	11000.0	5800.0	18000.0	50
	2583	Liberia	430	AFR	1997	2365290	388.0	192.0	652.0	9200.0	4500.0	15000.0	57
	5090	Zambia	894	AFR	2008	12456527	389.0	209.0	623.0	48000.0	26000.0	78000.0	23
	860	Cameroon	120	AFR	2006	18611937	389.0	210.0	621.0	72000.0	39000.0	120000.0	50
	1604	Ethiopia	231	AFR	2002	69948344	390.0	292.0	502.0	270000.0	200000.0	350000.0	87
	2592	Liberia	430	AFR	2006	3384791	393.0	214.0	626.0	13000.0	7300.0	21000.0	48
	130	Angola	24	AFR	2000	13924930	395.0	211.0	636.0	55000.0	29000.0	89000.0	45
	141	Angola	24	AFR	2011	20180490	395.0	187.0	678.0	80000.0	38000.0	140000.0	32
	5088	Zambia	894	AFR	2006	11781612	396.0	206.0	647.0	47000.0	24000.0	76000.0	20
	5105	Zimbabwe	716	AFR	1999	12384727	396.0	207.0	645.0	49000.0	26000.0	80000.0	23
	1120	Congo	178	AFR	2002	3283719	397.0	217.0	632.0	13000.0	7100.0	21000.0	35
	4199	South Africa	710	AFR	1996	42204043	399.0	206.0	655.0	170000.0	87000.0	280000.0	33

4722	Uganda	800	AFR	2000	24275641	399.0	216.0	636.0	97000.0	52000.0	150000.0	49
2593	Liberia	430	AFR	2007	3522294	400.0	217.0	638.0	14000.0	7700.0	22000.0	48
1963	Guinea	324	AFR	2001	8895353	402.0	203.0	668.0	36000.0	18000.0	59000.0	59
5096	Zimbabwe	716	AFR	1990	10461782	402.0	188.0	695.0	42000.0	20000.0	73000.0	52
850	Cameroon	120	AFR	1996	14316949	403.0	192.0	692.0	58000.0	27000.0	99000.0	64
4196	South Africa	710	AFR	1993	39623496	403.0	201.0	673.0	160000.0	80000.0	270000.0	36
648	Botswana	72	AFR	2010	1969341	405.0	220.0	646.0	8000.0	4300.0	13000.0	26
859	Cameroon	120	AFR	2005	18137734	405.0	217.0	652.0	74000.0	39000.0	120000.0	54
122	Angola	24	AFR	1992	11002758	406.0	207.0	671.0	45000.0	23000.0	74000.0	57
4317	Swaziland	748	AFR	1991	887248	407.0	213.0	662.0	3600.0	1900.0	5900.0	52
1603	Ethiopia	231	AFR	2001	67956866	408.0	304.0	526.0	280000.0	210000.0	360000.0	95
2594	Liberia	430	AFR	2008	3672714	408.0	222.0	649.0	15000.0	8200.0	24000.0	47
5119	Zimbabwe	716	AFR	2013	14149648	409.0	235.0	630.0	58000.0	33000.0	89000.0	40
784	Burundi	108	AFR	2002	7037727	409.0	215.0	664.0	29000.0	15000.0	47000.0	57
142	Angola	24	AFR	2012	20820525	409.0	199.0	694.0	85000.0	41000.0	140000.0	32
4721	Uganda	800	AFR	1999	23507800	413.0	220.0	666.0	97000.0	52000.0	160000.0	51
129	Angola	24	AFR	1999	13510616	413.0	220.0	667.0	56000.0	30000.0	90000.0	50
2695	Madagascar	450	AFR	2013	22924851	413.0	216.0	671.0	95000.0	50000.0	150000.0	52
5087	Zambia	894	AFR	2005	11470022	414.0	213.0	681.0	48000.0	24000.0	78000.0	21
5116	Zimbabwe	716	AFR	2010	13076978	415.0	239.0	639.0	54000.0	31000.0	84000.0	36
2595	Liberia	430	AFR	2009	3821440	415.0	226.0	658.0	16000.0	8700.0	25000.0	47
5106	Zimbabwe	716	AFR	2000	12503652	415.0	214.0	680.0	52000.0	27000.0	85000.0	24
2851	Mauritania	478	AFR	2001	2791403	416.0	216.0	680.0	12000.0	6000.0	19000.0	53
858	Cameroon	120	AFR	2004	17674960	417.0	221.0	674.0	74000.0	39000.0	120000.0	57
5117	Zimbabwe	716	AFR	2011	13358738	417.0	241.0	639.0	56000.0	32000.0	85000.0	38
1193	Côte d'Ivoire	384	AFR	2003	16909801	419.0	223.0	676.0	71000.0	38000.0	110000.0	56
3286	Niger	562	AFR	1999	10596258	419.0	201.0	714.0	44000.0	21000.0	76000.0	66
2694	Madagascar	450	AFR	2012	22293914	419.0	219.0	682.0	93000.0	49000.0	150000.0	54
1121	Congo	178	AFR	2003	3363418	420.0	229.0	666.0	14000.0	7700.0	22000.0	39
1962	Guinea	324	AFR	2000	8746128	420.0	209.0	703.0	37000.0	18000.0	61000.0	63
123	Angola	24	AFR	1993	11372156	420.0	214.0	694.0	48000.0	24000.0	79000.0	60
939	Central African Republic	140	AFR	2013	4616417	422.0	231.0	670.0	20000.0	11000.0	31000.0	49
143	Angola	24	AFR	2013	21471618	423.0	209.0	711.0	91000.0	45000.0	150000.0	32
2596	Liberia	430	AFR	2010	3957990	423.0	230.0	675.0	17000.0	9100.0	27000.0	48
4720	Uganda	800	AFR	1998	22780451	425.0	220.0	696.0	97000.0	50000.0	160000.0	53
5118	Zimbabwe	716	AFR	2012	13724317	425.0	245.0	654.0	58000.0	34000.0	90000.0	41
2693	Madagascar	450	AFR	2011	21678934	426.0	224.0	692.0	92000.0	48000.0	150000.0	55
1592	Ethiopia	231	AFR	1990	48042755	426.0	285.0	594.0	200000.0	140000.0	290000.0	89
128	Angola	24	AFR	1998	13137542	426.0	223.0	695.0	56000.0	29000.0	91000.0	55
4323	Swaziland	748	AFR	1997	1006760	429.0	245.0	664.0	4300.0	2500.0	6700.0	35
1602	Ethiopia	231	AFR	2000	66024199	429.0	318.0	556.0	280000.0	210000.0	370000.0	102
647	Botswana	72	AFR	2009	1951715	430.0	234.0	685.0	8400.0	4600.0	13000.0	27
124	Angola	24	AFR	1994	11743432	430.0	218.0	712.0	50000.0	26000.0	84000.0	62
127	Angola	24	AFR	1997	12791388	432.0	223.0	707.0	55000.0	29000.0	90000.0	59
4068	Sierra Leone	694	AFR	2013	6092075	432.0	216.0	721.0	26000.0	13000.0	44000.0	43
851	Cameroon	120	AFR	1997	14709426	432.0	205.0	742.0	64000.0	30000.0	110000.0	68
857	Cameroon	120	AFR	2003	17223277	432.0	224.0	706.0	74000.0	39000.0	120000.0	61
2692	Madagascar	450	AFR	2010	21079532	432.0	227.0	703.0	91000.0	48000.0	150000.0	56
2597	Liberia	430	AFR	2011	4079697	433.0	234.0	692.0	18000.0	9500.0	28000.0	48
5107	Zimbabwe	716	AFR	2001	12586763	433.0	223.0	710.0	54000.0	28000.0	89000.0	26
1544	Eritrea	232	AFR	1990	3272563	434.0	221.0	718.0	14000.0	7200.0	23000.0	38
125	Angola	24	AFR	1995	12104952	435.0	221.0	721.0	53000.0	27000.0	87000.0	63
4719	Uganda	800	AFR	1997	22084527	436.0	218.0	727.0	96000.0	48000.0	160000.0	55

	1712	Gabon	266	AFR	1990	946703	436.0	224.0	718.0	4100.0	2100.0	6800.0	60
	126	Angola	24	AFR	1996	12451945	436.0	222.0	720.0	54000.0	28000.0	90000.0	62
	5086	Zambia	894	AFR	2004	11174650	437.0	228.0	714.0	49000.0	25000.0	80000.0	23
	4316	Swaziland	748	AFR	1990	862728	437.0	223.0	720.0	3800.0	1900.0	6200.0	60
	1122	Congo	178	AFR	2004	3448868	438.0	240.0	695.0	15000.0	8300.0	24000.0	41
	4195	South Africa	710	AFR	1992	38649664	440.0	223.0	730.0	170000.0	86000.0	280000.0	42
	1984	Guinea-Bissau	624	AFR	1998	1218336	441.0	226.0	726.0	5400.0	2700.0	8800.0	59
	1981	Guinea-Bissau	624	AFR	1995	1139667	441.0	227.0	726.0	5000.0	2600.0	8300.0	56
	2598	Liberia	430	AFR	2012	4190435	441.0	238.0	706.0	18000.0	10000.0	30000.0	49
	1961	Guinea	324	AFR	1999	8600911	441.0	218.0	740.0	38000.0	19000.0	64000.0	67
	1983	Guinea-Bissau	624	AFR	1997	1191672	441.0	227.0	726.0	5300.0	2700.0	8600.0	58
	1982	Guinea-Bissau	624	AFR	1996	1165465	441.0	225.0	727.0	5100.0	2600.0	8500.0	57
	4067	Sierra Leone	694	AFR	2012	5978727	442.0	225.0	731.0	26000.0	13000.0	44000.0	43
	1979	Guinea-Bissau	624	AFR	1993	1089235	442.0	228.0	723.0	4800.0	2500.0	7900.0	55
	1978	Guinea-Bissau	624	AFR	1992	1064691	442.0	227.0	725.0	4700.0	2400.0	7700.0	56
	4200	South Africa	710	AFR	1997	42906581	442.0	238.0	706.0	190000.0	100000.0	300000.0	39
	2691	Madagascar	450	AFR	2009	20495695	442.0	232.0	717.0	90000.0	48000.0	150000.0	58
	1980	Guinea-Bissau	624	AFR	1994	1114249	442.0	227.0	726.0	4900.0	2500.0	8100.0	55
	938	Central African Republic	140	AFR	2012	4525209	443.0	240.0	705.0	20000.0	11000.0	32000.0	52
	2850	Mauritania	478	AFR	2000	2708095	443.0	228.0	728.0	12000.0	6200.0	20000.0	57
	646	Botswana	72	AFR	2008	1933719	443.0	238.0	712.0	8600.0	4600.0	14000.0	27
	1985	Guinea-Bissau	624	AFR	1999	1245530	444.0	226.0	734.0	5500.0	2800.0	9100.0	61
	1180	Côte d'Ivoire	384	AFR	1990	12115806	445.0	221.0	745.0	54000.0	27000.0	90000.0	67
	1977	Guinea-Bissau	624	AFR	1991	1040717	445.0	227.0	735.0	4600.0	2400.0	7600.0	57
	4718	Uganda	800	AFR	1996	21407693	446.0	221.0	748.0	95000.0	47000.0	160000.0	57
	2599	Liberia	430	AFR	2013	4294077	446.0	238.0	717.0	19000.0	10000.0	31000.0	49
	1601	Ethiopia	231	AFR	1999	64158887	446.0	328.0	583.0	290000.0	210000.0	370000.0	108
	1593	Ethiopia	231	AFR	1991	49743883	446.0	305.0	614.0	220000.0	150000.0	310000.0	99
	5108	Zimbabwe	716	AFR	2002	12640922	448.0	237.0	724.0	57000.0	30000.0	92000.0	28
	5115	Zimbabwe	716	AFR	2009	12888918	449.0	258.0	692.0	58000.0	33000.0	89000.0	39
	1986	Guinea-Bissau	624	AFR	2000	1273312	450.0	230.0	743.0	5700.0	2900.0	9500.0	62
	856	Cameroon	120	AFR	2002	16782044	451.0	229.0	745.0	76000.0	38000.0	130000.0	65
	2690	Madagascar	450	AFR	2008	19926785	451.0	237.0	733.0	90000.0	47000.0	150000.0	60
	1976	Guinea-Bissau	624	AFR	1990	1017385	452.0	224.0	758.0	4600.0	2300.0	7700.0	60
	1123	Congo	178	AFR	2005	3542867	453.0	247.0	720.0	16000.0	8800.0	25000.0	44
	1192	Côte d'Ivoire	384	AFR	2002	16674987	453.0	237.0	735.0	75000.0	40000.0	120000.0	63
	4066	Sierra Leone	694	AFR	2011	5865491	454.0	235.0	743.0	27000.0	14000.0	44000.0	45
	852	Cameroon	120	AFR	1998	15107909	454.0	215.0	780.0	69000.0	33000.0	120000.0	71
	5085	Zambia	894	AFR	2003	10894519	456.0	240.0	739.0	50000.0	26000.0	81000.0	25
	774	Burundi	108	AFR	1992	5882679	456.0	230.0	757.0	27000.0	14000.0	45000.0	67
	783	Burundi	108	AFR	2001	6839376	456.0	238.0	744.0	31000.0	16000.0	51000.0	64
	1713	Gabon	266	AFR	1991	972539	456.0	234.0	751.0	4400.0	2300.0	7300.0	64
	1129	Congo	178	AFR	2011	4225359	457.0	245.0	734.0	19000.0	10000.0	31000.0	45
	1128	Congo	178	AFR	2010	4111715	457.0	247.0	730.0	19000.0	10000.0	30000.0	45
	1126	Congo	178	AFR	2008	3876475	457.0	248.0	728.0	18000.0	9600.0	28000.0	45
	4717	Uganda	800	AFR	1995	20740726	457.0	229.0	761.0	95000.0	48000.0	160000.0	59
	1987	Guinea-Bissau	624	AFR	2001	1301748	458.0	236.0	752.0	6000.0	3100.0	9800.0	63

	1127	Congo	178	AFR	2009	3995146	459.0	248.0	733.0	18000.0	9900.0	29000.0	45
	3285	Niger	562	AFR	1998	10215806	460.0	219.0	788.0	47000.0	22000.0	81000.0	74
	1130	Congo	178	AFR	2012	4337051	461.0	246.0	742.0	20000.0	11000.0	32000.0	45
	1131	Congo	178	AFR	2013	4447632	462.0	247.0	744.0	21000.0	11000.0	33000.0	44
	5109	Zimbabwe	716	AFR	2003	12673103	462.0	250.0	738.0	59000.0	32000.0	93000.0	31
	2689	Madagascar	450	AFR	2007	19371023	462.0	242.0	753.0	90000.0	47000.0	150000.0	62
	1594	Ethiopia	231	AFR	1992	51525658	462.0	320.0	630.0	240000.0	160000.0	320000.0	108
	1125	Congo	178	AFR	2007	3758858	462.0	252.0	735.0	17000.0	9500.0	28000.0	45
	855	Cameroon	120	AFR	2001	16350440	462.0	229.0	774.0	76000.0	37000.0	130000.0	69
	1960	Guinea	324	AFR	1998	8457221	463.0	227.0	780.0	39000.0	19000.0	66000.0	71
	1600	Ethiopia	231	AFR	1998	62353942	464.0	338.0	608.0	290000.0	210000.0	380000.0	114
	853	Cameroon	120	AFR	1999	15513653	464.0	222.0	793.0	72000.0	34000.0	120000.0	72
	1988	Guinea-Bissau	624	AFR	2002	1330849	465.0	242.0	760.0	6200.0	3200.0	10000.0	63
	1124	Congo	178	AFR	2006	3646653	465.0	255.0	736.0	17000.0	9300.0	27000.0	45
	4065	Sierra Leone	694	AFR	2010	5751976	466.0	244.0	757.0	27000.0	14000.0	44000.0	47
	854	Cameroon	120	AFR	2000	15927713	467.0	228.0	790.0	74000.0	36000.0	130000.0	72
	1989	Guinea-Bissau	624	AFR	2003	1360559	468.0	246.0	761.0	6400.0	3300.0	10000.0	63
	1595	Ethiopia	231	AFR	1993	53357867	470.0	329.0	637.0	250000.0	180000.0	340000.0	115
	2849	Mauritania	478	AFR	1999	2627739	470.0	243.0	770.0	12000.0	6400.0	20000.0	60
	4194	South Africa	710	AFR	1991	37693622	470.0	239.0	777.0	180000.0	90000.0	290000.0	48
	4716	Uganda	800	AFR	1994	20081152	470.0	243.0	772.0	94000.0	49000.0	160000.0	62
	1599	Ethiopia	231	AFR	1997	60584273	472.0	341.0	624.0	290000.0	210000.0	380000.0	118
	5114	Zimbabwe	716	AFR	2008	12784041	473.0	272.0	728.0	60000.0	35000.0	93000.0	41
	937	Central African Republic	140	AFR	2011	4436217	474.0	256.0	758.0	21000.0	11000.0	34000.0	58
	1990	Guinea-Bissau	624	AFR	2004	1390791	474.0	250.0	770.0	6600.0	3500.0	11000.0	63
	2688	Madagascar	450	AFR	2006	18826126	476.0	248.0	776.0	90000.0	47000.0	150000.0	64
	1992	Guinea-Bissau	624	AFR	2006	1452659	476.0	252.0	769.0	6900.0	3700.0	11000.0	63
	1714	Gabon	266	AFR	1992	998823	476.0	244.0	783.0	4800.0	2400.0	7800.0	67
	1598	Ethiopia	231	AFR	1996	58815116	477.0	342.0	633.0	280000.0	200000.0	370000.0	120
	1991	Guinea-Bissau	624	AFR	2005	1421515	477.0	253.0	770.0	6800.0	3600.0	11000.0	63
	5110	Zimbabwe	716	AFR	2004	12693047	478.0	264.0	755.0	61000.0	34000.0	96000.0	35
	5084	Zambia	894	AFR	2002	10625423	478.0	255.0	769.0	51000.0	27000.0	82000.0	27
	4193	South Africa	710	AFR	1990	36793490	479.0	240.0	797.0	180000.0	88000.0	290000.0	51
	1181	Côte d'Ivoire	384	AFR	1991	12530078	479.0	239.0	800.0	60000.0	30000.0	100000.0	72
	1993	Guinea-Bissau	624	AFR	2007	1484337	479.0	255.0	773.0	7100.0	3800.0	11000.0	63
	1596	Ethiopia	231	AFR	1994	55199953	479.0	338.0	645.0	260000.0	190000.0	360000.0	119
	645	Botswana	72	AFR	2007	1915187	479.0	261.0	763.0	9200.0	5000.0	15000.0	30
	4064	Sierra Leone	694	AFR	2009	5641182	480.0	254.0	775.0	27000.0	14000.0	44000.0	51
	1597	Ethiopia	231	AFR	1995	57023519	480.0	342.0	642.0	270000.0	200000.0	370000.0	121
	1994	Guinea-Bissau	624	AFR	2008	1516920	481.0	255.0	777.0	7300.0	3900.0	12000.0	63
	1996	Guinea-Bissau	624	AFR	2010	1586624	482.0	253.0	782.0	7600.0	4000.0	12000.0	64
	1995	Guinea-Bissau	624	AFR	2009	1550905	483.0	255.0	782.0	7500.0	4000.0	12000.0	64
	1959	Guinea	324	AFR	1997	8296478	484.0	235.0	821.0	40000.0	20000.0	68000.0	75
	4324	Swaziland	748	AFR	1998	1028694	485.0	277.0	751.0	5000.0	2800.0	7700.0	38
	4715	Uganda	800	AFR	1993	19430461	487.0	249.0	804.0	95000.0	48000.0	160000.0	65
	1191	Côte d'Ivoire	384	AFR	2001	16420173	487.0	252.0	796.0	80000.0	41000.0	130000.0	69
	1997	Guinea-Bissau	624	AFR	2011	1624228	488.0	251.0	802.0	7900.0	4100.0	13000.0	65
	2687	Madagascar	450	AFR	2005	18290394	489.0	254.0	799.0	89000.0	46000.0	150000.0	67

	4201	South Africa	710	AFR	1998	43558285	492.0	272.0	775.0	210000.0	120000.0	340000.0	45
	4063	Sierra Leone	694	AFR	2008	5532139	495.0	263.0	799.0	27000.0	15000.0	44000.0	56
	5111	Zimbabwe	716	AFR	2005	12710589	495.0	279.0	771.0	63000.0	35000.0	98000.0	39
	2848	Mauritania	478	AFR	1998	2550307	496.0	255.0	815.0	13000.0	6500.0	21000.0	64
	5113	Zimbabwe	716	AFR	2007	12740160	497.0	286.0	765.0	63000.0	36000.0	97000.0	43
	2555	Lesotho	426	AFR	1993	1693459	497.0	258.0	814.0	8400.0	4400.0	14000.0	53
	5112	Zimbabwe	716	AFR	2006	12724308	500.0	284.0	775.0	64000.0	36000.0	99000.0	41
	1715	Gabon	266	AFR	1993	1025559	502.0	256.0	829.0	5200.0	2600.0	8500.0	72
	1998	Guinea-Bissau	624	AFR	2012	1663558	503.0	253.0	838.0	8400.0	4200.0	14000.0	68
	5083	Zambia	894	AFR	2001	10362137	504.0	274.0	803.0	52000.0	28000.0	83000.0	31
	2554	Lesotho	426	AFR	1992	1660360	505.0	262.0	825.0	8400.0	4400.0	14000.0	56
	1958	Guinea	324	AFR	1996	8094751	505.0	242.0	862.0	41000.0	20000.0	70000.0	79
	2686	Madagascar	450	AFR	2004	17763367	505.0	262.0	826.0	90000.0	46000.0	150000.0	70
	3284	Niger	562	AFR	1997	9849621	506.0	237.0	875.0	50000.0	23000.0	86000.0	82
	782	Burundi	108	AFR	2000	6674286	508.0	260.0	838.0	34000.0	17000.0	56000.0	73
	2556	Lesotho	426	AFR	1994	1725118	508.0	266.0	827.0	8800.0	4600.0	14000.0	51
	4062	Sierra Leone	694	AFR	2007	5416015	508.0	269.0	822.0	28000.0	15000.0	44000.0	61
	644	Botswana	72	AFR	2006	1895944	511.0	278.0	812.0	9700.0	5300.0	15000.0	32
	4714	Uganda	800	AFR	1992	18788440	511.0	254.0	856.0	96000.0	48000.0	160000.0	70
	936	Central African Republic	140	AFR	2010	4349921	513.0	274.0	826.0	22000.0	12000.0	36000.0	65
	1999	Guinea-Bissau	624	AFR	2013	1704255	515.0	251.0	872.0	8800.0	4300.0	15000.0	71
	1190	Côte d'Ivoire	384	AFR	2000	16131332	517.0	266.0	850.0	83000.0	43000.0	140000.0	74
	3061	Mozambique	508	AFR	2010	23967265	518.0	285.0	819.0	120000.0	68000.0	200000.0	64
	1182	Côte d'Ivoire	384	AFR	1992	12950995	518.0	258.0	866.0	67000.0	33000.0	110000.0	77
	3060	Mozambique	508	AFR	2009	23361025	520.0	285.0	823.0	120000.0	67000.0	190000.0	65
	2685	Madagascar	450	AFR	2003	17245275	522.0	269.0	856.0	90000.0	46000.0	150000.0	72
	1957	Guinea	324	AFR	1995	7837173	523.0	249.0	897.0	41000.0	20000.0	70000.0	83
	3058	Mozambique	508	AFR	2007	22171404	523.0	284.0	834.0	120000.0	63000.0	180000.0	66
	2553	Lesotho	426	AFR	1991	1627900	524.0	270.0	861.0	8500.0	4400.0	14000.0	62
	3057	Mozambique	508	AFR	2006	21587317	524.0	283.0	838.0	110000.0	61000.0	180000.0	67
	2847	Mauritania	478	AFR	1997	2475726	525.0	267.0	868.0	13000.0	6600.0	21000.0	67
	1346	Democratic Republic of the Congo	180	AFR	2008	58819038	526.0	276.0	855.0	310000.0	160000.0	500000.0	63
	3059	Mozambique	508	AFR	2008	22762525	526.0	288.0	835.0	120000.0	65000.0	190000.0	66
	1345	Democratic Republic of the Congo	180	AFR	2007	57187942	527.0	276.0	859.0	300000.0	160000.0	490000.0	63
	4061	Sierra Leone	694	AFR	2006	5280909	528.0	277.0	857.0	28000.0	15000.0	45000.0	67
	1347	Democratic Republic of the Congo	180	AFR	2009	60486276	528.0	276.0	859.0	320000.0	170000.0	520000.0	63
	3062	Mozambique	508	AFR	2011	24581367	528.0	290.0	835.0	130000.0	71000.0	210000.0	65
	1344	Democratic Republic of the Congo	180	AFR	2006	55590838	529.0	276.0	863.0	290000.0	150000.0	480000.0	64
	4325	Swaziland	748	AFR	1999	1048151	529.0	301.0	820.0	5500.0	3200.0	8600.0	40
	1348	Democratic Republic of the Congo	180	AFR	2010	62191161	530.0	277.0	863.0	330000.0	170000.0	540000.0	64
	3056	Mozambique	508	AFR	2005	21010376	530.0	282.0	855.0	110000.0	59000.0	180000.0	69
	5082	Zambia	894	AFR	2000	10100981	531.0	294.0	836.0	54000.0	30000.0	84000.0	35
	1343	Democratic Republic of the Congo	180	AFR	2005	54028003	535.0	278.0	874.0	290000.0	150000.0	470000.0	65
	2557	Lesotho	426	AFR	1995	1753824	536.0	290.0	856.0	9400.0	5100.0	15000.0	53
	3063	Mozambique	508	AFR	2012	25203395	537.0	293.0	853.0	140000.0	74000.0	210000.0	66
	1349	Democratic Republic of	180	AFR	2011	63931512	537.0	281.0	874.0	340000.0	180000.0	560000.0	65





	641	Botswana	72	AFR	2003	1832602	588.0	325.0	927.0	11000.0	6000.0	17000.0	40
	2681	Madagascar	450	AFR	1999	15262817	589.0	300.0	973.0	90000.0	46000.0	150000.0	84
	4203	South Africa	710	AFR	2000	44846286	590.0	337.0	913.0	260000.0	150000.0	410000.0	55
	4327	Swaziland	748	AFR	2001	1074761	590.0	318.0	943.0	6300.0	3400.0	10000.0	38
	1337	Democratic Republic of the Congo	180	AFR	1999	45889100	590.0	298.0	979.0	270000.0	140000.0	450000.0	82
	4046	Sierra Leone	694	AFR	1991	4053257	590.0	265.0	1043.0	24000.0	11000.0	42000.0	95
	2845	Mauritania	478	AFR	1995	2334388	591.0	299.0	982.0	14000.0	7000.0	23000.0	76
	1717	Gabon	266	AFR	1995	1080477	591.0	298.0	980.0	6400.0	3200.0	11000.0	86
	4047	Sierra Leone	694	AFR	1992	4031730	591.0	273.0	1029.0	24000.0	11000.0	41000.0	95
	3091	Namibia	516	AFR	1992	1513689	592.0	314.0	956.0	9000.0	4800.0	14000.0	68
	4048	Sierra Leone	694	AFR	1993	3991434	594.0	277.0	1030.0	24000.0	11000.0	41000.0	94
	4057	Sierra Leone	694	AFR	2002	4493047	595.0	300.0	989.0	27000.0	13000.0	44000.0	85
	4045	Sierra Leone	694	AFR	1990	4042678	595.0	258.0	1070.0	24000.0	10000.0	43000.0	97
	1185	Côte d'Ivoire	384	AFR	1995	14217430	595.0	297.0	994.0	85000.0	42000.0	140000.0	89
	1186	Côte d'Ivoire	384	AFR	1996	14632391	596.0	298.0	995.0	87000.0	44000.0	150000.0	89
	4049	Sierra Leone	694	AFR	1994	3951544	599.0	280.0	1037.0	24000.0	11000.0	41000.0	94
	5079	Zambia	894	AFR	1997	9320089	600.0	346.0	922.0	56000.0	32000.0	86000.0	48
	1336	Democratic Republic of the Congo	180	AFR	1998	44960941	600.0	300.0	1001.0	270000.0	140000.0	450000.0	84
	776	Burundi	108	AFR	1994	6112449	604.0	296.0	1019.0	37000.0	18000.0	62000.0	94
	4056	Sierra Leone	694	AFR	2001	4295667	605.0	301.0	1012.0	26000.0	13000.0	43000.0	88
	780	Burundi	108	AFR	1998	6447672	606.0	302.0	1014.0	39000.0	19000.0	65000.0	91
	2680	Madagascar	450	AFR	1998	14790245	606.0	307.0	1006.0	90000.0	45000.0	150000.0	87
	4050	Sierra Leone	694	AFR	1995	3927105	606.0	285.0	1044.0	24000.0	11000.0	41000.0	93
	4051	Sierra Leone	694	AFR	1996	3919708	606.0	287.0	1042.0	24000.0	11000.0	41000.0	93
	1335	Democratic Republic of the Congo	180	AFR	1997	44078397	607.0	303.0	1013.0	270000.0	130000.0	450000.0	87
	3282	Niger	562	AFR	1995	9167078	608.0	279.0	1063.0	56000.0	26000.0	97000.0	99
	4712	Uganda	800	AFR	1990	17534839	608.0	266.0	1088.0	110000.0	47000.0	190000.0	87
	4052	Sierra Leone	694	AFR	1997	3928313	608.0	292.0	1036.0	24000.0	11000.0	41000.0	93
	4053	Sierra Leone	694	AFR	1998	3961869	608.0	295.0	1032.0	24000.0	12000.0	41000.0	92
	4054	Sierra Leone	694	AFR	1999	4030443	609.0	297.0	1029.0	25000.0	12000.0	41000.0	91
	4055	Sierra Leone	694	AFR	2000	4139757	609.0	300.0	1024.0	25000.0	12000.0	42000.0	90
	3052	Mozambique	508	AFR	2001	18785719	610.0	309.0	1010.0	110000.0	58000.0	190000.0	85
	1334	Democratic Republic of the Congo	180	AFR	1996	43122601	612.0	302.0	1029.0	260000.0	130000.0	440000.0	89
	2575	Lesotho	426	AFR	2013	2074465	613.0	327.0	987.0	13000.0	6800.0	20000.0	46
	5078	Zambia	894	AFR	1996	9073311	614.0	356.0	940.0	56000.0	32000.0	85000.0	52
	934	Central African Republic	140	AFR	2008	4185106	617.0	316.0	1016.0	26000.0	13000.0	43000.0	85
	1734	Gabon	266	AFR	2012	1632572	618.0	324.0	1004.0	10000.0	5300.0	16000.0	63
	1333	Democratic Republic of the Congo	180	AFR	1995	42012524	619.0	303.0	1045.0	260000.0	130000.0	440000.0	91
	4328	Swaziland	748	AFR	2002	1082183	619.0	327.0	1001.0	6700.0	3500.0	11000.0	37
	640	Botswana	72	AFR	2002	1808976	622.0	348.0	974.0	11000.0	6300.0	18000.0	44
	5077	Zambia	894	AFR	1995	8841338	623.0	364.0	950.0	55000.0	32000.0	84000.0	56
	2844	Mauritania	478	AFR	1994	2267433	624.0	318.0	1031.0	14000.0	7200.0	23000.0	80
	5076	Zambia	894	AFR	1994	8625477	627.0	366.0	956.0	54000.0	32000.0	83000.0	60
	1332	Democratic Republic of the Congo	180	AFR	1994	40711816	629.0	308.0	1062.0	260000.0	130000.0	430000.0	93
	2679	Madagascar	450	AFR	1997	14329239	630.0	316.0	1050.0	90000.0	45000.0	150000.0	91
	5075	Zambia	894	AFR	1993	8423058	630.0	366.0	963.0	53000.0	31000.0	81000.0	64
	2559	Lesotho	426	AFR	1997	1801679	630.0	350.0	990.0	11000.0	6300.0	18000.0	62

5074	Zambia	894	AFR	1992	8229480	632.0	365.0	971.0	52000.0	30000.0	80000.0	68
4204	South Africa	710	AFR	2001	45513217	636.0	367.0	977.0	290000.0	170000.0	440000.0	58
1331	Democratic Republic of the Congo	180	AFR	1993	39257294	636.0	309.0	1078.0	250000.0	120000.0	420000.0	95
5073	Zambia	894	AFR	1991	8038236	639.0	363.0	993.0	51000.0	29000.0	80000.0	73
779	Burundi	108	AFR	1997	6369573	640.0	314.0	1077.0	41000.0	20000.0	69000.0	98
3051	Mozambique	508	AFR	2000	18275618	642.0	316.0	1082.0	120000.0	58000.0	200000.0	92
1330	Democratic Republic of the Congo	180	AFR	1992	37731020	643.0	310.0	1096.0	240000.0	120000.0	410000.0	97
4329	Swaziland	748	AFR	2003	1087929	644.0	332.0	1058.0	7000.0	3600.0	12000.0	35
777	Burundi	108	AFR	1995	6209923	646.0	316.0	1092.0	40000.0	20000.0	68000.0	101
3112	Namibia	516	AFR	2013	2303315	651.0	357.0	1031.0	15000.0	8200.0	24000.0	57
3111	Namibia	516	AFR	2012	2259393	653.0	361.0	1030.0	15000.0	8100.0	23000.0	55
1329	Democratic Republic of the Congo	180	AFR	1991	36253025	654.0	313.0	1118.0	240000.0	110000.0	410000.0	99
2678	Madagascar	450	AFR	1996	13882646	657.0	328.0	1098.0	91000.0	46000.0	150000.0	95
778	Burundi	108	AFR	1996	6294482	657.0	322.0	1110.0	41000.0	20000.0	70000.0	102
3110	Namibia	516	AFR	2011	2217618	658.0	361.0	1040.0	15000.0	8000.0	23000.0	53
639	Botswana	72	AFR	2001	1783349	659.0	373.0	1025.0	12000.0	6600.0	18000.0	51
3281	Niger	562	AFR	1994	8851763	660.0	303.0	1152.0	58000.0	27000.0	100000.0	108
1718	Gabon	266	AFR	1996	1108698	660.0	333.0	1095.0	7300.0	3700.0	12000.0	97
2843	Mauritania	478	AFR	1993	2202966	663.0	341.0	1089.0	15000.0	7500.0	24000.0	85
1328	Democratic Republic of the Congo	180	AFR	1990	34910591	664.0	310.0	1148.0	230000.0	110000.0	400000.0	102
1733	Gabon	266	AFR	2011	1594034	664.0	355.0	1068.0	11000.0	5700.0	17000.0	72
933	Central African Republic	140	AFR	2007	4106897	665.0	332.0	1112.0	27000.0	14000.0	46000.0	94
5072	Zambia	894	AFR	1990	7844516	665.0	369.0	1046.0	52000.0	29000.0	82000.0	81
4330	Swaziland	748	AFR	2004	1094758	670.0	341.0	1109.0	7300.0	3700.0	12000.0	35
2574	Lesotho	426	AFR	2012	2051545	678.0	373.0	1073.0	14000.0	7700.0	22000.0	53
2560	Lesotho	426	AFR	1998	1821609	678.0	379.0	1061.0	12000.0	6900.0	19000.0	66
4205	South Africa	710	AFR	2002	46187794	679.0	393.0	1042.0	310000.0	180000.0	480000.0	61
3050	Mozambique	508	AFR	1999	17798102	680.0	324.0	1165.0	120000.0	58000.0	210000.0	99
2677	Madagascar	450	AFR	1995	13452526	691.0	341.0	1160.0	93000.0	46000.0	160000.0	101
638	Botswana	72	AFR	2000	1755375	696.0	399.0	1073.0	12000.0	7000.0	19000.0	57
2842	Mauritania	478	AFR	1992	2140957	700.0	358.0	1155.0	15000.0	7700.0	25000.0	90
4331	Swaziland	748	AFR	2005	1104642	701.0	355.0	1161.0	7700.0	3900.0	13000.0	36
3090	Namibia	516	AFR	1991	1466152	701.0	362.0	1148.0	10000.0	5300.0	17000.0	92
3094	Namibia	516	AFR	1995	1654214	704.0	379.0	1126.0	12000.0	6300.0	19000.0	67
3280	Niger	562	AFR	1993	8552812	710.0	326.0	1241.0	61000.0	28000.0	110000.0	116
4216	South Africa	710	AFR	2013	52776130	715.0	396.0	1126.0	380000.0	210000.0	590000.0	48
2561	Lesotho	426	AFR	1999	1839611	716.0	406.0	1113.0	13000.0	7500.0	20000.0	68
4206	South Africa	710	AFR	2003	46869028	717.0	414.0	1101.0	340000.0	190000.0	520000.0	62
3049	Mozambique	508	AFR	1998	17350739	719.0	341.0	1234.0	120000.0	59000.0	210000.0	106
3109	Namibia	516	AFR	2010	2178967	719.0	398.0	1133.0	16000.0	8700.0	25000.0	58
1732	Gabon	266	AFR	2010	1556222	720.0	389.0	1151.0	11000.0	6100.0	18000.0	83
4214	South Africa	710	AFR	2011	51949041	723.0	397.0	1144.0	380000.0	210000.0	590000.0	46
4336	Swaziland	748	AFR	2010	1193148	724.0	377.0	1182.0	8600.0	4500.0	14000.0	43
932	Central African Republic	140	AFR	2006	4032102	727.0	355.0	1229.0	29000.0	14000.0	50000.0	105
2676	Madagascar	450	AFR	1994	13039754	727.0	355.0	1227.0	95000.0	46000.0	160000.0	109
637	Botswana	72	AFR	1999	1724924	728.0	422.0	1115.0	13000.0	7300.0	19000.0	64
4215	South Africa	710	AFR	2012	52385920	734.0	407.0	1156.0	380000.0	210000.0	610000.0	49
4332	Swaziland	748	AFR	2006	1118253	737.0	378.0	1214.0	8200.0	4200.0	14000.0	39

	1719	Gabon	266	AFR	1997	1137412	738.0	371.0	1228.0	8400.0	4200.0	14000.0	110
	4335	Swaziland	748	AFR	2009	1173678	738.0	382.0	1207.0	8700.0	4500.0	14000.0	42
	2841	Mauritania	478	AFR	1991	2081380	739.0	376.0	1223.0	15000.0	7800.0	25000.0	95
	4213	South Africa	710	AFR	2010	51452352	740.0	409.0	1165.0	380000.0	210000.0	600000.0	48
	2573	Lesotho	426	AFR	2011	2029516	744.0	417.0	1164.0	15000.0	8500.0	24000.0	61
	4334	Swaziland	748	AFR	2008	1153929	751.0	389.0	1229.0	8700.0	4500.0	14000.0	41
	4207	South Africa	710	AFR	2004	47553025	753.0	434.0	1158.0	360000.0	210000.0	550000.0	64
	3048	Mozambique	508	AFR	1997	16914628	753.0	344.0	1318.0	130000.0	58000.0	220000.0	112
	3279	Niger	562	AFR	1992	8270248	756.0	347.0	1321.0	63000.0	29000.0	110000.0	123
	2562	Lesotho	426	AFR	2000	1856225	757.0	435.0	1165.0	14000.0	8100.0	22000.0	71
	636	Botswana	72	AFR	1998	1692148	760.0	440.0	1163.0	13000.0	7500.0	20000.0	72
	4333	Swaziland	748	AFR	2007	1134977	760.0	394.0	1243.0	8600.0	4500.0	14000.0	42
	2675	Madagascar	450	AFR	1993	12643864	769.0	372.0	1305.0	97000.0	47000.0	160000.0	118
	4212	South Africa	710	AFR	2009	50889543	775.0	432.0	1216.0	390000.0	220000.0	620000.0	53
	2572	Lesotho	426	AFR	2010	2008921	776.0	437.0	1209.0	16000.0	8800.0	24000.0	63
	2840	Mauritania	478	AFR	1990	2024163	777.0	384.0	1306.0	16000.0	7800.0	26000.0	99
	1731	Gabon	266	AFR	2009	1519155	782.0	419.0	1256.0	12000.0	6400.0	19000.0	96
	2571	Lesotho	426	AFR	2009	1989873	786.0	443.0	1224.0	16000.0	8800.0	24000.0	63
	4208	South Africa	710	AFR	2005	48235291	786.0	453.0	1209.0	380000.0	220000.0	580000.0	64
	3047	Mozambique	508	AFR	1996	16463426	787.0	349.0	1398.0	130000.0	57000.0	230000.0	118
	931	Central African Republic	140	AFR	2005	3960897	790.0	378.0	1350.0	31000.0	15000.0	53000.0	116
	2563	Lesotho	426	AFR	2001	1871500	791.0	452.0	1221.0	15000.0	8500.0	23000.0	72
	3041	Mozambique	508	AFR	1990	13567959	791.0	272.0	1580.0	110000.0	37000.0	210000.0	118
	3278	Niger	562	AFR	1991	8004058	799.0	366.0	1396.0	64000.0	29000.0	110000.0	129
	635	Botswana	72	AFR	1997	1657349	801.0	462.0	1232.0	13000.0	7700.0	20000.0	82
	4209	South Africa	710	AFR	2006	48919359	806.0	461.0	1246.0	390000.0	230000.0	610000.0	64
	4211	South Africa	710	AFR	2008	50267488	807.0	454.0	1257.0	410000.0	230000.0	630000.0	59
	3046	Mozambique	508	AFR	1995	15981571	809.0	344.0	1468.0	130000.0	55000.0	230000.0	122
	2674	Madagascar	450	AFR	1992	12263899	814.0	387.0	1395.0	100000.0	47000.0	170000.0	128
	3042	Mozambique	508	AFR	1991	13893546	815.0	313.0	1550.0	110000.0	43000.0	220000.0	122
	4210	South Africa	710	AFR	2007	49602778	817.0	465.0	1264.0	410000.0	230000.0	630000.0	63
	3089	Namibia	516	AFR	1990	1415447	818.0	401.0	1380.0	12000.0	5700.0	20000.0	116
	1720	Gabon	266	AFR	1998	1166525	820.0	411.0	1367.0	9600.0	4800.0	16000.0	122
	2564	Lesotho	426	AFR	2002	1885487	822.0	471.0	1268.0	15000.0	8900.0	24000.0	74
	3045	Mozambique	508	AFR	1994	15453464	823.0	353.0	1485.0	130000.0	55000.0	230000.0	124
	4337	Swaziland	748	AFR	2011	1212159	825.0	463.0	1290.0	10000.0	5600.0	16000.0	62
	3043	Mozambique	508	AFR	1992	14350459	826.0	346.0	1510.0	120000.0	50000.0	220000.0	124
	3044	Mozambique	508	AFR	1993	14893218	830.0	361.0	1490.0	120000.0	54000.0	220000.0	125
	2570	Lesotho	426	AFR	2008	1972199	830.0	470.0	1290.0	16000.0	9300.0	25000.0	69
	3277	Niger	562	AFR	1990	7753907	834.0	382.0	1458.0	65000.0	30000.0	110000.0	132
	3108	Namibia	516	AFR	2009	2143498	841.0	473.0	1312.0	18000.0	10000.0	28000.0	73
	2569	Lesotho	426	AFR	2007	1955784	841.0	473.0	1311.0	16000.0	9200.0	26000.0	69
	2565	Lesotho	426	AFR	2003	1898757	851.0	489.0	1312.0	16000.0	9300.0	25000.0	76
	1730	Gabon	266	AFR	2008	1482843	853.0	455.0	1373.0	13000.0	6700.0	20000.0	109
	634	Botswana	72	AFR	1996	1620989	856.0	486.0	1327.0	14000.0	7900.0	22000.0	94
	2673	Madagascar	450	AFR	1991	11898267	861.0	401.0	1490.0	100000.0	48000.0	180000.0	138
	930	Central African Republic	140	AFR	2004	3893595	870.0	413.0	1493.0	34000.0	16000.0	58000.0	130
	2566	Lesotho	426	AFR	2004	1912022	873.0	497.0	1351.0	17000.0	9500.0	26000.0	77
	2568	Lesotho	426	AFR	2006	1940413	874.0	491.0	1363.0	17000.0	9500.0	26000.0	75
	2567	Lesotho	426	AFR	2005	1925844	876.0	494.0	1363.0	17000.0	9500.0	26000.0	76
	1721	Gabon	266	AFR	1999	1195919	898.0	448.0	1499.0	11000.0	5400.0	18000.0	134
	2672	Madagascar	450	AFR	1990	11545782	909.0	415.0	1591.0	100000.0	48000.0	180000.0	148
	4338	Swaziland	748	AFR	2012	1230985	911.0	525.0	1401.0	11000.0	6500.0	17000.0	80

	633	Botswana	72	AFR	1995	1583453	912.0	506.0	1436.0	14000.0	8000.0	23000.0	108
	3095	Namibia	516	AFR	1996	1705309	923.0	508.0	1459.0	16000.0	8700.0	25000.0	98
	1729	Gabon	266	AFR	2007	1447388	924.0	485.0	1501.0	13000.0	7000.0	22000.0	123
	4339	Swaziland	748	AFR	2013	1249514	945.0	545.0	1454.0	12000.0	6800.0	18000.0	91
	628	Botswana	72	AFR	1990	1383912	949.0	429.0	1671.0	13000.0	5900.0	23000.0	127
	929	Central African Republic	140	AFR	2003	3829636	959.0	451.0	1653.0	37000.0	17000.0	63000.0	144
	1722	Gabon	266	AFR	2000	1225527	960.0	480.0	1602.0	12000.0	5900.0	20000.0	143
	632	Botswana	72	AFR	1994	1544865	961.0	521.0	1531.0	15000.0	8000.0	24000.0	120
	629	Botswana	72	AFR	1991	1424513	975.0	479.0	1641.0	14000.0	6800.0	23000.0	130
	631	Botswana	72	AFR	1993	1505303	987.0	523.0	1594.0	15000.0	7900.0	24000.0	128
	1728	Gabon	266	AFR	2006	1412907	990.0	516.0	1614.0	14000.0	7300.0	23000.0	137
	630	Botswana	72	AFR	1992	1465072	992.0	512.0	1626.0	15000.0	7500.0	24000.0	131
	3107	Namibia	516	AFR	2008	2110791	994.0	522.0	1614.0	21000.0	11000.0	34000.0	93
	1723	Gabon	266	AFR	2001	1255299	1011.0	508.0	1682.0	13000.0	6400.0	21000.0	150
	1727	Gabon	266	AFR	2005	1379465	1036.0	535.0	1698.0	14000.0	7400.0	23000.0	146
	1724	Gabon	266	AFR	2002	1285318	1044.0	527.0	1733.0	13000.0	6800.0	22000.0	153
	928	Central African Republic	140	AFR	2002	3767248	1055.0	494.0	1822.0	40000.0	19000.0	69000.0	160
	1726	Gabon	266	AFR	2004	1347125	1056.0	540.0	1738.0	14000.0	7300.0	23000.0	152
	1725	Gabon	266	AFR	2003	1315820	1060.0	540.0	1750.0	14000.0	7100.0	23000.0	154
	927	Central African Republic	140	AFR	2001	3704045	1150.0	541.0	1982.0	43000.0	20000.0	73000.0	176
	3096	Namibia	516	AFR	1997	1757969	1166.0	644.0	1838.0	20000.0	11000.0	32000.0	132
	3106	Namibia	516	AFR	2007	2080700	1166.0	591.0	1931.0	24000.0	12000.0	40000.0	116
	926	Central African Republic	140	AFR	2000	3638316	1244.0	582.0	2149.0	45000.0	21000.0	78000.0	191
	3105	Namibia	516	AFR	2006	2052931	1292.0	612.0	2217.0	27000.0	13000.0	46000.0	133
	925	Central African Republic	140	AFR	1999	3569523	1338.0	630.0	2305.0	48000.0	22000.0	82000.0	207
	3097	Namibia	516	AFR	1998	1809719	1371.0	698.0	2264.0	25000.0	13000.0	41000.0	161
	3104	Namibia	516	AFR	2005	2027026	1389.0	609.0	2481.0	28000.0	12000.0	50000.0	147
	924	Central African Republic	140	AFR	1998	3498140	1425.0	665.0	2464.0	50000.0	23000.0	86000.0	222
	3103	Namibia	516	AFR	2004	2003320	1463.0	613.0	2671.0	29000.0	12000.0	54000.0	159
	3098	Namibia	516	AFR	1999	1857149	1510.0	732.0	2558.0	28000.0	14000.0	48000.0	180
	3102	Namibia	516	AFR	2003	1981237	1521.0	628.0	2796.0	30000.0	12000.0	55000.0	169
	923	Central African Republic	140	AFR	1997	3424733	1524.0	711.0	2635.0	52000.0	24000.0	90000.0	238
	3101	Namibia	516	AFR	2002	1958303	1565.0	659.0	2848.0	31000.0	13000.0	56000.0	178
	3099	Namibia	516	AFR	2000	1897953	1578.0	720.0	2759.0	30000.0	14000.0	52000.0	187
	3100	Namibia	516	AFR	2001	1931282	1589.0	692.0	2844.0	31000.0	13000.0	55000.0	185
	922	Central African Republic	140	AFR	1996	3350299	1616.0	753.0	2795.0	54000.0	25000.0	94000.0	254
	916	Central African Republic	140	AFR	1990	2912824	1649.0	744.0	2901.0	48000.0	22000.0	84000.0	269
	917	Central African Republic	140	AFR	1991	2979588	1679.0	767.0	2934.0	50000.0	23000.0	87000.0	272
	921	Central African Republic	140	AFR	1995	3275695	1686.0	777.0	2935.0	55000.0	25000.0	96000.0	267
	918	Central African Republic	140	AFR	1992	3050789	1714.0	786.0	2989.0	52000.0	24000.0	91000.0	277
	919	Central African Republic	140	AFR	1993	3125144	1736.0	796.0	3027.0	54000.0	25000.0	95000.0	278

920	Central African Republic	140	AFR	1994	3200633	1736.0	804.0	3013.0	56000.0	26000.0	96000.0	275

In [294...

```
dataset_sa = dataset['Country or territory name'] == 'South Africa'
```

In [299...

```
dataset_south_africa = dataset_africa[dataset_sa]
```

C:\Users\HP\AppData\Local\Temp\ipykernel\_9076\2242312788.py:1: UserWarning: Boolean Series key will be reindexed to match DataFrame index.  
dataset\_south\_africa = dataset\_africa[dataset\_sa]

In [300...

```
dataset_south_africa
```

Out[300...

	Country or territory name	ISO numeric country/territory code	Region	Year	Estimated total population number	Estimated prevalence of TB (all forms) per 100 000 population	Estimated prevalence of TB (all forms) per 100 000 population, low bound	Estimated prevalence of TB (all forms) per 100 000 population, high bound	Estimated prevalence of TB (all forms)	Estimated prevalence of TB (all forms), low bound	Estimated prevalence of TB (all forms), high bound	Estimated mortality of TB cases (all forms, excluding HIV) per 100 000 population
4193	South Africa	710	AFR	1990	36793490	479.0	240.0	797.0	180000.0	88000.0	290000.0	51.0
4194	South Africa	710	AFR	1991	37693622	470.0	239.0	777.0	180000.0	90000.0	290000.0	48.0
4195	South Africa	710	AFR	1992	38649664	440.0	223.0	730.0	170000.0	86000.0	280000.0	42.0
4196	South Africa	710	AFR	1993	39623496	403.0	201.0	673.0	160000.0	80000.0	270000.0	36.0
4197	South Africa	710	AFR	1994	40561776	377.0	186.0	635.0	150000.0	76000.0	260000.0	31.0
4198	South Africa	710	AFR	1995	41426810	376.0	188.0	628.0	160000.0	78000.0	260000.0	30.0
4199	South Africa	710	AFR	1996	42204043	399.0	206.0	655.0	170000.0	87000.0	280000.0	33.0
4200	South Africa	710	AFR	1997	42906581	442.0	238.0	706.0	190000.0	100000.0	300000.0	39.0
4201	South Africa	710	AFR	1998	43558285	492.0	272.0	775.0	210000.0	120000.0	340000.0	45.0
4202	South Africa	710	AFR	1999	44195890	542.0	304.0	847.0	240000.0	130000.0	370000.0	51.0
4203	South Africa	710	AFR	2000	44846286	590.0	337.0	913.0	260000.0	150000.0	410000.0	55.0
4204	South Africa	710	AFR	2001	45513217	636.0	367.0	977.0	290000.0	170000.0	440000.0	58.0
4205	South Africa	710	AFR	2002	46187794	679.0	393.0	1042.0	310000.0	180000.0	480000.0	61.0
4206	South Africa	710	AFR	2003	46869028	717.0	414.0	1101.0	340000.0	190000.0	520000.0	62.0
4207	South Africa	710	AFR	2004	47553025	753.0	434.0	1158.0	360000.0	210000.0	550000.0	64.0
4208	South Africa	710	AFR	2005	48235291	786.0	453.0	1209.0	380000.0	220000.0	580000.0	64.0
4209	South Africa	710	AFR	2006	48919359	806.0	461.0	1246.0	390000.0	230000.0	610000.0	64.0
4210	South Africa	710	AFR	2007	49602778	817.0	465.0	1264.0	410000.0	230000.0	630000.0	63.0
4211	South Africa	710	AFR	2008	50267488	807.0	454.0	1257.0	410000.0	230000.0	630000.0	59.0
4212	South Africa	710	AFR	2009	50889543	775.0	432.0	1216.0	390000.0	220000.0	620000.0	53.0
4213	South Africa	710	AFR	2010	51452352	740.0	409.0	1165.0	380000.0	210000.0	600000.0	48.0

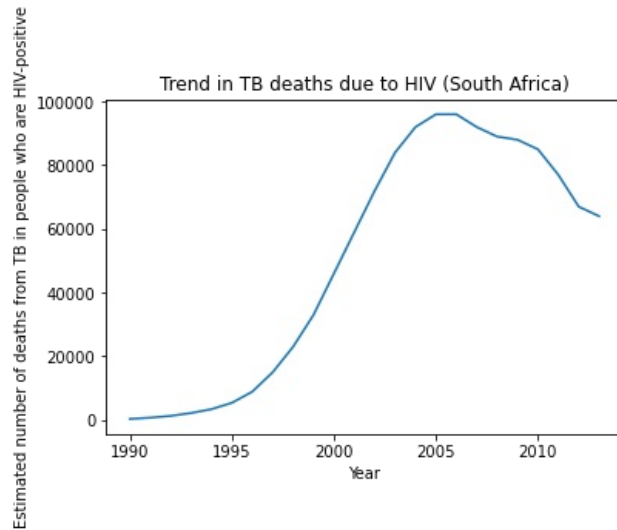
4214	South Africa	710	AFR	2011	51949041	723.0	397.0	1144.0	380000.0	210000.0	590000.0	46.0
4215	South Africa	710	AFR	2012	52385920	734.0	407.0	1156.0	380000.0	210000.0	610000.0	49.0
4216	South Africa	710	AFR	2013	52776130	715.0	396.0	1126.0	380000.0	210000.0	590000.0	48.0

In [309]

```
x = dataset_south_africa['Year']
y = dataset_south_africa['Estimated number of deaths from TB in people who are HIV-positive']
plt.xlabel('Year')
plt.ylabel('Estimated number of deaths from TB in people who are HIV-positive')
plt.plot(x,y)
plt.title('Trend in TB deaths due to HIV (South Africa)')
```

Out[309]

Text(0.5, 1.0, 'Trend in TB deaths due to HIV (South Africa)')



In [ ]:

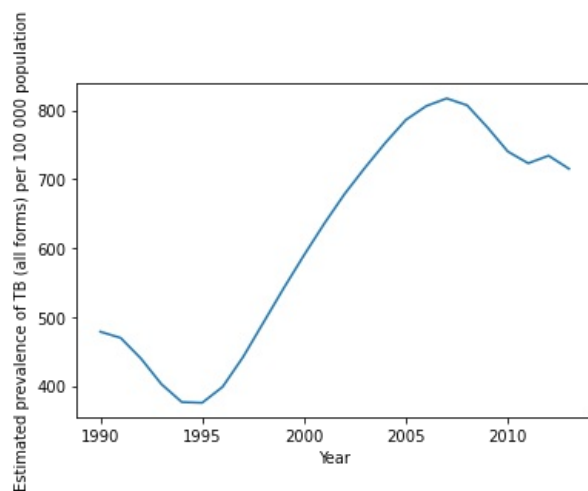
```
#Estimated prevalence of TB (all forms) per 100 000 population
```

In [310]

```
x = dataset_south_africa['Year']
y = dataset_south_africa['Estimated prevalence of TB (all forms) per 100 000 population']
plt.xlabel('Year')
plt.ylabel('Estimated prevalence of TB (all forms) per 100 000 population')
plt.plot(x,y)
```

Out[310]

[<matplotlib.lines.Line2D at 0x2093f09b7f0>]



In [311]

```
dataset_africa['Year'] == '2013'
```

Out[311]

```
48      False
49      False
50      False
51      False
```

52	False
53	False
54	False
55	False
56	False
57	False
58	False
59	False
60	False
61	False
62	False
63	False
64	False
65	False
66	False
67	False
68	False
69	False
70	False
71	False
120	False
121	False
122	False
123	False
124	False
125	False
126	False
127	False
128	False
129	False
130	False
131	False
132	False
133	False
134	False
135	False
136	False
137	False
138	False
139	False
140	False
141	False
142	False
143	False
504	False
505	False
506	False
507	False
508	False
509	False
510	False
511	False
512	False
513	False
514	False
515	False
516	False
517	False
518	False
519	False
520	False
521	False
522	False
523	False
524	False
525	False
526	False
527	False
628	False
629	False
630	False
631	False
632	False
633	False
634	False
635	False
636	False
637	False
638	False
639	False
640	False
641	False
642	False
643	False
644	False
645	False
646	False
647	False
648	False



649	False
650	False
651	False
748	False
749	False
750	False
751	False
752	False
753	False
754	False
755	False
756	False
757	False
758	False
759	False
760	False
761	False
762	False
763	False
764	False
765	False
766	False
767	False
768	False
769	False
770	False
771	False
772	False
773	False
774	False
775	False
776	False
777	False
778	False
779	False
780	False
781	False
782	False
783	False
784	False
785	False
786	False
787	False
788	False
789	False
790	False
791	False
792	False
793	False
794	False
795	False
796	False
797	False
798	False
799	False
800	False
801	False
802	False
803	False
804	False
805	False
806	False
807	False
808	False
809	False
810	False
811	False
812	False
813	False
814	False
815	False
816	False
817	False
818	False
819	False
844	False
845	False
846	False
847	False
848	False
849	False
850	False
851	False
852	False
853	False
854	False
855	False
856	False
857	False

858	False
859	False
860	False
861	False
862	False
863	False
864	False
865	False
866	False
867	False
916	False
917	False
918	False
919	False
920	False
921	False
922	False
923	False
924	False
925	False
926	False
927	False
928	False
929	False
930	False
931	False
932	False
933	False
934	False
935	False
936	False
937	False
938	False
939	False
940	False
941	False
942	False
943	False
944	False
945	False
946	False
947	False
948	False
949	False
950	False
951	False
952	False
953	False
954	False
955	False
956	False
957	False
958	False
959	False
960	False
961	False
962	False
963	False
1084	False
1085	False
1086	False
1087	False
1088	False
1089	False
1090	False
1091	False
1092	False
1093	False
1094	False
1095	False
1096	False
1097	False
1098	False
1099	False
1100	False
1101	False
1102	False
1103	False
1104	False
1105	False
1106	False
1107	False
1108	False
1109	False
1110	False
1111	False
1112	False
1113	False
1114	False

1115	False
1116	False
1117	False
1118	False
1119	False
1120	False
1121	False
1122	False
1123	False
1124	False
1125	False
1126	False
1127	False
1128	False
1129	False
1130	False
1131	False
1180	False
1181	False
1182	False
1183	False
1184	False
1185	False
1186	False
1187	False
1188	False
1189	False
1190	False
1191	False
1192	False
1193	False
1194	False
1195	False
1196	False
1197	False
1198	False
1199	False
1200	False
1201	False
1202	False
1203	False
1328	False
1329	False
1330	False
1331	False
1332	False
1333	False
1334	False
1335	False
1336	False
1337	False
1338	False
1339	False
1340	False
1341	False
1342	False
1343	False
1344	False
1345	False
1346	False
1347	False
1348	False
1349	False
1350	False
1351	False
1520	False
1521	False
1522	False
1523	False
1524	False
1525	False
1526	False
1527	False
1528	False
1529	False
1530	False
1531	False
1532	False
1533	False
1534	False
1535	False
1536	False
1537	False
1538	False
1539	False
1540	False
1541	False
1542	False
1543	False

1544	False
1545	False
1546	False
1547	False
1548	False
1549	False
1550	False
1551	False
1552	False
1553	False
1554	False
1555	False
1556	False
1557	False
1558	False
1559	False
1560	False
1561	False
1562	False
1563	False
1564	False
1565	False
1566	False
1567	False
1592	False
1593	False
1594	False
1595	False
1596	False
1597	False
1598	False
1599	False
1600	False
1601	False
1602	False
1603	False
1604	False
1605	False
1606	False
1607	False
1608	False
1609	False
1610	False
1611	False
1612	False
1613	False
1614	False
1615	False
1712	False
1713	False
1714	False
1715	False
1716	False
1717	False
1718	False
1719	False
1720	False
1721	False
1722	False
1723	False
1724	False
1725	False
1726	False
1727	False
1728	False
1729	False
1730	False
1731	False
1732	False
1733	False
1734	False
1735	False
1736	False
1737	False
1738	False
1739	False
1740	False
1741	False
1742	False
1743	False
1744	False
1745	False
1746	False
1747	False
1748	False
1749	False
1750	False
1751	False
1752	False

1753	False
1754	False
1755	False
1756	False
1757	False
1758	False
1759	False
1808	False
1809	False
1810	False
1811	False
1812	False
1813	False
1814	False
1815	False
1816	False
1817	False
1818	False
1819	False
1820	False
1821	False
1822	False
1823	False
1824	False
1825	False
1826	False
1827	False
1828	False
1829	False
1830	False
1831	False
1952	False
1953	False
1954	False
1955	False
1956	False
1957	False
1958	False
1959	False
1960	False
1961	False
1962	False
1963	False
1964	False
1965	False
1966	False
1967	False
1968	False
1969	False
1970	False
1971	False
1972	False
1973	False
1974	False
1975	False
1976	False
1977	False
1978	False
1979	False
1980	False
1981	False
1982	False
1983	False
1984	False
1985	False
1986	False
1987	False
1988	False
1989	False
1990	False
1991	False
1992	False
1993	False
1994	False
1995	False
1996	False
1997	False
1998	False
1999	False
2384	False
2385	False
2386	False
2387	False
2388	False
2389	False
2390	False
2391	False
2392	False
2393	False

2394	False
2395	False
2396	False
2397	False
2398	False
2399	False
2400	False
2401	False
2402	False
2403	False
2404	False
2405	False
2406	False
2407	False
2552	False
2553	False
2554	False
2555	False
2556	False
2557	False
2558	False
2559	False
2560	False
2561	False
2562	False
2563	False
2564	False
2565	False
2566	False
2567	False
2568	False
2569	False
2570	False
2571	False
2572	False
2573	False
2574	False
2575	False
2576	False
2577	False
2578	False
2579	False
2580	False
2581	False
2582	False
2583	False
2584	False
2585	False
2586	False
2587	False
2588	False
2589	False
2590	False
2591	False
2592	False
2593	False
2594	False
2595	False
2596	False
2597	False
2598	False
2599	False
2672	False
2673	False
2674	False
2675	False
2676	False
2677	False
2678	False
2679	False
2680	False
2681	False
2682	False
2683	False
2684	False
2685	False
2686	False
2687	False
2688	False
2689	False
2690	False
2691	False
2692	False
2693	False
2694	False
2695	False
2696	False
2697	False
2698	False

2699	False
2700	False
2701	False
2702	False
2703	False
2704	False
2705	False
2706	False
2707	False
2708	False
2709	False
2710	False
2711	False
2712	False
2713	False
2714	False
2715	False
2716	False
2717	False
2718	False
2719	False
2768	False
2769	False
2770	False
2771	False
2772	False
2773	False
2774	False
2775	False
2776	False
2777	False
2778	False
2779	False
2780	False
2781	False
2782	False
2783	False
2784	False
2785	False
2786	False
2787	False
2788	False
2789	False
2790	False
2791	False
2840	False
2841	False
2842	False
2843	False
2844	False
2845	False
2846	False
2847	False
2848	False
2849	False
2850	False
2851	False
2852	False
2853	False
2854	False
2855	False
2856	False
2857	False
2858	False
2859	False
2860	False
2861	False
2862	False
2863	False
2864	False
2865	False
2866	False
2867	False
2868	False
2869	False
2870	False
2871	False
2872	False
2873	False
2874	False
2875	False
2876	False
2877	False
2878	False
2879	False
2880	False
2881	False
2882	False
2883	False

2884	False
2885	False
2886	False
2887	False
3041	False
3042	False
3043	False
3044	False
3045	False
3046	False
3047	False
3048	False
3049	False
3050	False
3051	False
3052	False
3053	False
3054	False
3055	False
3056	False
3057	False
3058	False
3059	False
3060	False
3061	False
3062	False
3063	False
3064	False
3089	False
3090	False
3091	False
3092	False
3093	False
3094	False
3095	False
3096	False
3097	False
3098	False
3099	False
3100	False
3101	False
3102	False
3103	False
3104	False
3105	False
3106	False
3107	False
3108	False
3109	False
3110	False
3111	False
3112	False
3277	False
3278	False
3279	False
3280	False
3281	False
3282	False
3283	False
3284	False
3285	False
3286	False
3287	False
3288	False
3289	False
3290	False
3291	False
3292	False
3293	False
3294	False
3295	False
3296	False
3297	False
3298	False
3299	False
3300	False
3301	False
3302	False
3303	False
3304	False
3305	False
3306	False
3307	False
3308	False
3309	False
3310	False
3311	False
3312	False
3313	False



3314	False
3315	False
3316	False
3317	False
3318	False
3319	False
3320	False
3321	False
3322	False
3323	False
3324	False
3781	False
3782	False
3783	False
3784	False
3785	False
3786	False
3787	False
3788	False
3789	False
3790	False
3791	False
3792	False
3793	False
3794	False
3795	False
3796	False
3797	False
3798	False
3799	False
3800	False
3801	False
3802	False
3803	False
3804	False
3925	False
3926	False
3927	False
3928	False
3929	False
3930	False
3931	False
3932	False
3933	False
3934	False
3935	False
3936	False
3937	False
3938	False
3939	False
3940	False
3941	False
3942	False
3943	False
3944	False
3945	False
3946	False
3947	False
3948	False
3973	False
3974	False
3975	False
3976	False
3977	False
3978	False
3979	False
3980	False
3981	False
3982	False
3983	False
3984	False
3985	False
3986	False
3987	False
3988	False
3989	False
3990	False
3991	False
3992	False
3993	False
3994	False
3995	False
3996	False
4021	False
4022	False
4023	False
4024	False
4025	False
4026	False

4027	False
4028	False
4029	False
4030	False
4031	False
4032	False
4033	False
4034	False
4035	False
4036	False
4037	False
4038	False
4039	False
4040	False
4041	False
4042	False
4043	False
4044	False
4045	False
4046	False
4047	False
4048	False
4049	False
4050	False
4051	False
4052	False
4053	False
4054	False
4055	False
4056	False
4057	False
4058	False
4059	False
4060	False
4061	False
4062	False
4063	False
4064	False
4065	False
4066	False
4067	False
4068	False
4193	False
4194	False
4195	False
4196	False
4197	False
4198	False
4199	False
4200	False
4201	False
4202	False
4203	False
4204	False
4205	False
4206	False
4207	False
4208	False
4209	False
4210	False
4211	False
4212	False
4213	False
4214	False
4215	False
4216	False
4217	False
4218	False
4219	False
4316	False
4317	False
4318	False
4319	False
4320	False
4321	False
4322	False
4323	False
4324	False
4325	False
4326	False
4327	False
4328	False
4329	False
4330	False
4331	False
4332	False
4333	False
4334	False
4335	False

4336	False
4337	False
4338	False
4339	False
4496	False
4497	False
4498	False
4499	False
4500	False
4501	False
4502	False
4503	False
4504	False
4505	False
4506	False
4507	False
4508	False
4509	False
4510	False
4511	False
4512	False
4513	False
4514	False
4515	False
4516	False
4517	False
4518	False
4519	False
4712	False
4713	False
4714	False
4715	False
4716	False
4717	False
4718	False
4719	False
4720	False
4721	False
4722	False
4723	False
4724	False
4725	False
4726	False
4727	False
4728	False
4729	False
4730	False
4731	False
4732	False
4733	False
4734	False
4735	False
4808	False
4809	False
4810	False
4811	False
4812	False
4813	False
4814	False
4815	False
4816	False
4817	False
4818	False
4819	False
4820	False
4821	False
4822	False
4823	False
4824	False
4825	False
4826	False
4827	False
4828	False
4829	False
4830	False
4831	False
5072	False
5073	False
5074	False
5075	False
5076	False
5077	False
5078	False
5079	False
5080	False
5081	False
5082	False
5083	False
5084	False

5085 False  
5086 False  
5087 False  
5088 False  
5089 False  
5090 False  
5091 False  
5092 False  
5093 False  
5094 False  
5095 False  
5096 False  
5097 False  
5098 False  
5099 False  
5100 False  
5101 False  
5102 False  
5103 False  
5104 False  
5105 False  
5106 False  
5107 False  
5108 False  
5109 False  
5110 False  
5111 False  
5112 False  
5113 False  
5114 False  
5115 False  
5116 False  
5117 False  
5118 False  
5119 False  
Name: Year, dtype: bool

```
In [332... dataset_africa_re = dataset_africa['Country or territory name'] == 'Burkina Faso'  
dataset_africa.loc[dataset_africa_re]
```

Out[332...

	Country or territory name	ISO numeric country/territory code	Region	Year	Estimated total population number	Estimated prevalence of TB (all forms) per 100 000 population	Estimated prevalence of TB (all forms) per 100 000 population, low bound	Estimated prevalence of TB (all forms) per 100 000 population, high bound	Estimated prevalence of TB (all forms)	Estimated prevalence of TB (all forms), low bound	Estimated prevalence of TB (all forms), high bound	Estimated mortality of TB cases (all forms, excluding HIV) per 100 000 population
748	Burkina Faso	854	AFR	1990	8811033	163.0	78.0	279.0	14000.0	6900.0	25000.0	26.0
749	Burkina Faso	854	AFR	1991	9050090	157.0	75.0	267.0	14000.0	6800.0	24000.0	24.0
750	Burkina Faso	854	AFR	1992	9297116	152.0	74.0	257.0	14000.0	6800.0	24000.0	23.0
751	Burkina Faso	854	AFR	1993	9552473	146.0	71.0	247.0	14000.0	6800.0	24000.0	22.0
752	Burkina Faso	854	AFR	1994	9816586	141.0	69.0	238.0	14000.0	6800.0	23000.0	21.0
753	Burkina Faso	854	AFR	1995	10089876	136.0	67.0	229.0	14000.0	6800.0	23000.0	21.0
754	Burkina Faso	854	AFR	1996	10372562	131.0	65.0	220.0	14000.0	6700.0	23000.0	20.0
755	Burkina Faso	854	AFR	1997	10664982	126.0	63.0	211.0	13000.0	6700.0	23000.0	19.0
756	Burkina Faso	854	AFR	1998	10967836	122.0	61.0	203.0	13000.0	6700.0	22000.0	18.0
757	Burkina Faso	854	AFR	1999	11281942	119.0	60.0	197.0	13000.0	6800.0	22000.0	18.0
758	Burkina Faso	854	AFR	2000	11607944	116.0	58.0	192.0	13000.0	6800.0	22000.0	17.0
759	Burkina Faso	854	AFR	2001	11946080	113.0	58.0	188.0	14000.0	6900.0	22000.0	16.0
760	Burkina Faso	854	AFR	2002	12296399	111.0	57.0	183.0	14000.0	7000.0	23000.0	16.0
761	Burkina Faso	854	AFR	2003	12659086	109.0	57.0	179.0	14000.0	7200.0	23000.0	15.0

762	Burkina Faso	854	AFR	2004	13034258	108.0	56.0	176.0	14000.0	7300.0	23000.0	15.0
763	Burkina Faso	854	AFR	2005	13421929	106.0	55.0	172.0	14000.0	7400.0	23000.0	14.0
764	Burkina Faso	854	AFR	2006	13822257	103.0	55.0	167.0	14000.0	7600.0	23000.0	14.0
765	Burkina Faso	854	AFR	2007	14235075	100.0	53.0	162.0	14000.0	7600.0	23000.0	13.0
766	Burkina Faso	854	AFR	2008	14659646	97.0	52.0	157.0	14000.0	7600.0	23000.0	12.0
767	Burkina Faso	854	AFR	2009	15094967	94.0	51.0	151.0	14000.0	7600.0	23000.0	12.0
768	Burkina Faso	854	AFR	2010	15540284	91.0	49.0	146.0	14000.0	7600.0	23000.0	11.0
769	Burkina Faso	854	AFR	2011	15995313	87.0	47.0	140.0	14000.0	7500.0	22000.0	10.0
770	Burkina Faso	854	AFR	2012	16460141	84.0	45.0	134.0	14000.0	7400.0	22000.0	9.5
771	Burkina Faso	854	AFR	2013	16934839	80.0	43.0	128.0	14000.0	7200.0	22000.0	8.9

In [333]

```
dataset_Nigeria = dataset_africa['Country or territory name'] == 'Nigeria'
```

In [338]

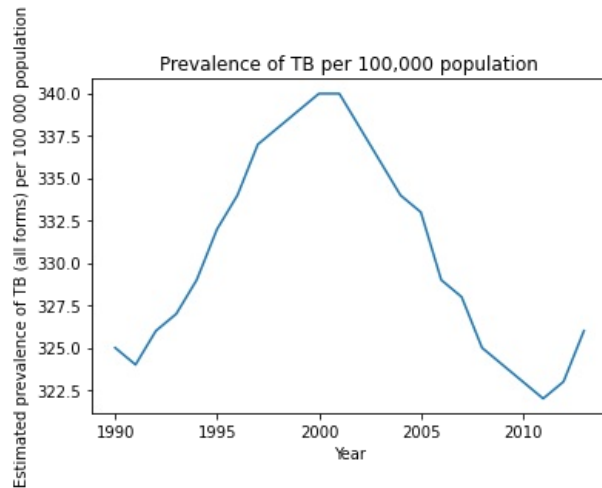
```
dataset_Nigeria_trend = dataset_africa[dataset_Nigeria]
```

In [344]

```
x = dataset_Nigeria_trend['Year']
y = dataset_Nigeria_trend['Estimated prevalence of TB (all forms) per 100 000 population']
plt.xlabel('Year')
plt.ylabel('Estimated prevalence of TB (all forms) per 100 000 population')
plt.title('Prevalence of TB per 100,000 population')
plt.plot(x,y)
```

Out[344]

[<matplotlib.lines.Line2D at 0x2093f4a2490>]



In [ ]: