


## Letter Lesson 2:


**d, g, l, o, p, x**

Oo



octopus


**Cue:** Ollie the octopus loves olives.



**Script:** Sing and bounce o-o-o-o. Make your mouth into an o shape as you say aw-aw-aw.




**Optional:** Have your child use a mirror to match the mouth in the picture.






otter




ox

O



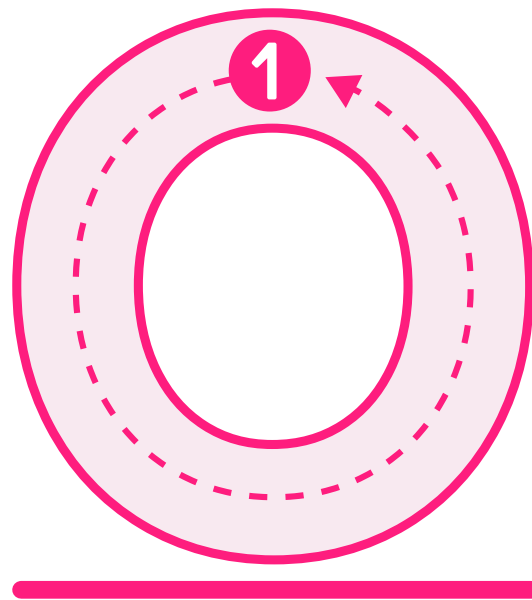
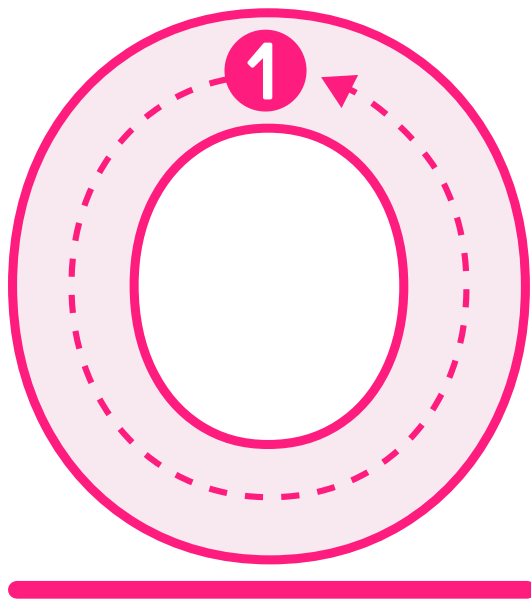
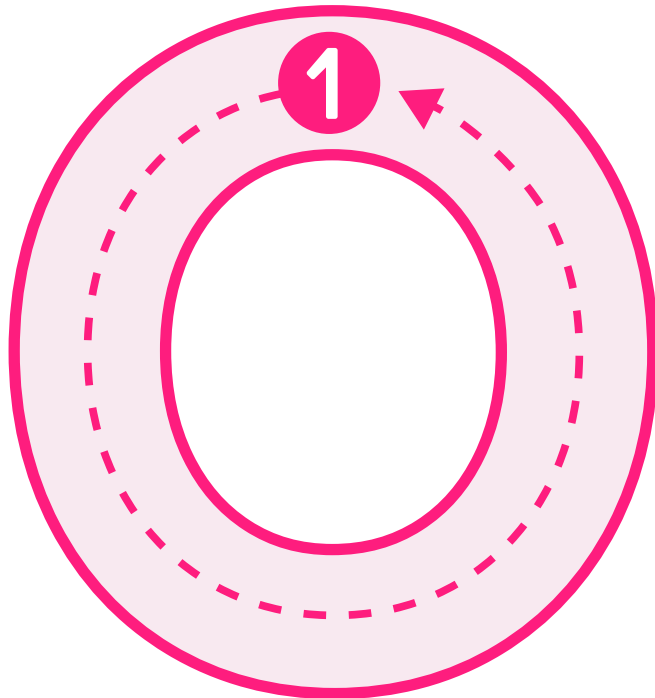
olives




ostrich

# Writing Practice: o

**Script:** Trace and write the letter "o" while you say aw-aw-aw out loud.



# Dd



donut

**Cue:** Decorated donuts are definitely delicious.


# /d/



**Script:** Sing and bounce d-d-d-d. Tap your tongue gently behind your teeth.




**Optional:** Have your child use a mirror to match the mouth in the picture.





dog



dinosaur

d



drum

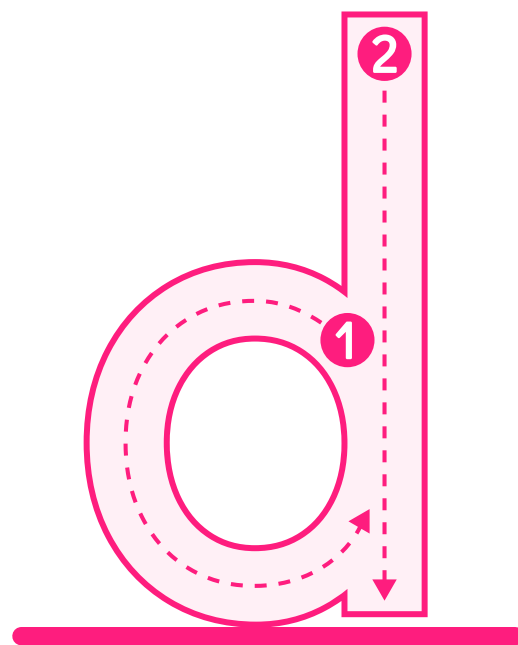
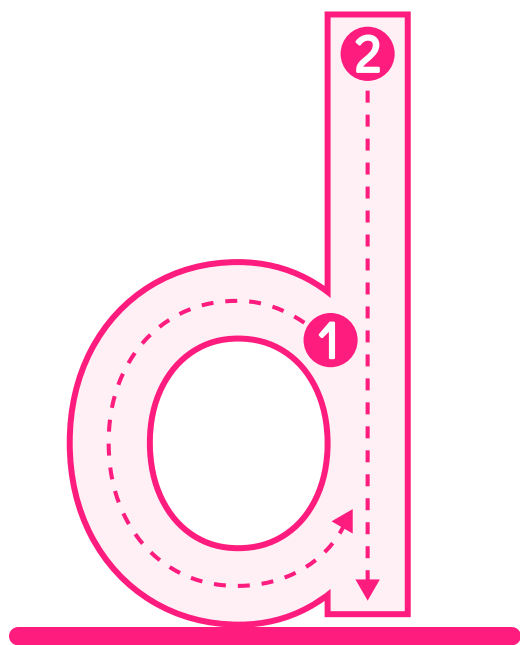
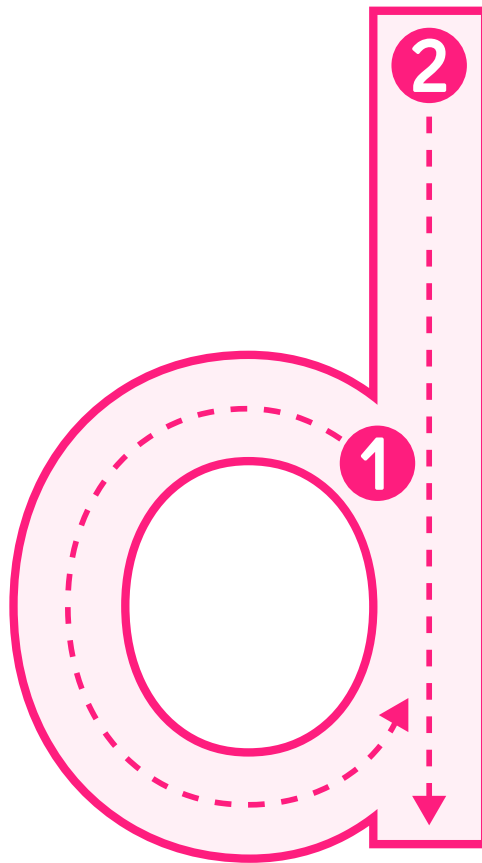


doll




# Writing Practice: d

**Script:** Trace and write the letter 'd' while you say d-d-d out loud.



# Gg



## girl

**Cue:** Gabby is a good girl with groovy green glasses.

# /g/



**Script:** Sing and bounce g-g-g-g. Make a soft sound in your throat as you say g-g-g-g.




**Optional:** Have your child use a mirror to match the mouth in the picture.







glasses



grapes



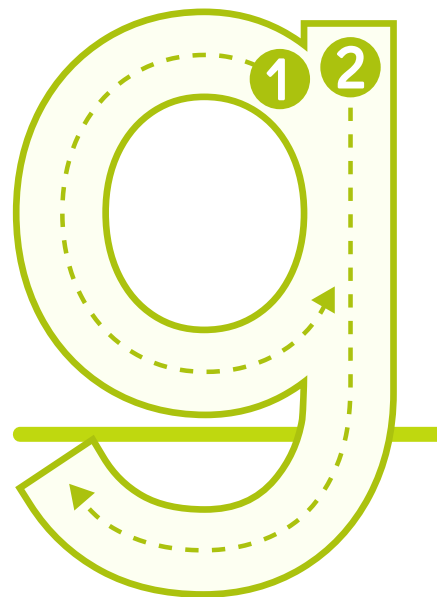


gorilla

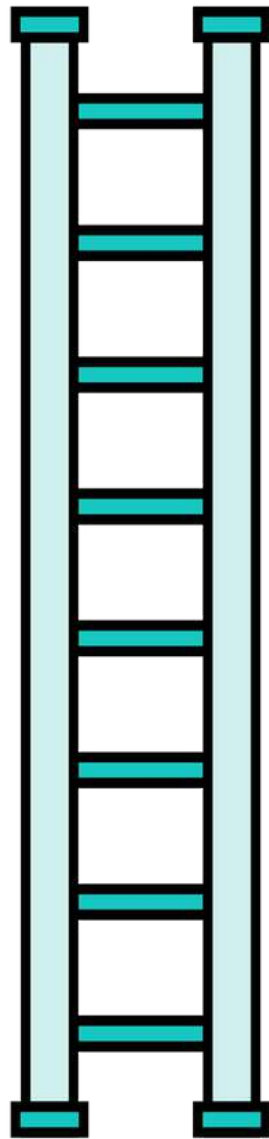


gum

# Writing Practice: g

**Script:** Trace and write the letter "g" while you say g-g-g out loud.





ladder


**Cue:** The long ladder is leaning on the ledge.



**Script:** Sing and stretch I'll. Keep your tongue pointed and curled behind your teeth.




**Optional:** Have your child use a mirror to match the mouth in the picture.






lion



ladybug



lamp



lemonade



# Writing Practice: I

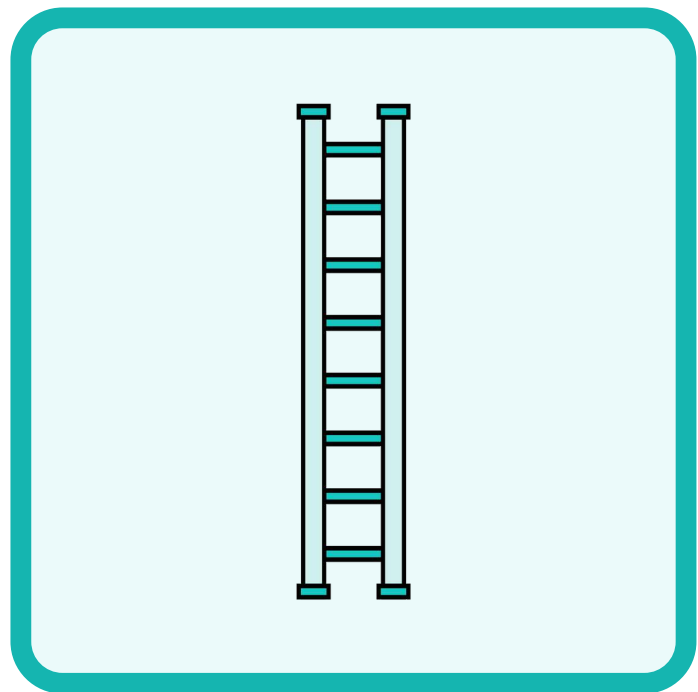


**Script:** Trace and write the letter 'I' while you say IIII out loud.



# Sound Practice

**Script:** I will say a letter **sound**. Tap the button that matches the sound.

**Challenge Script:** I will say a **word**. Tap the picture that matches the first sound in the word.



# Sound Fluency

**Script:** Read the letter **sounds** from left to right.

•




o

o

o

•



d

d

d

•

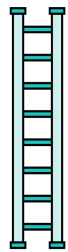


g

g

g

•



l

l

l

•

o

g

d

l

•

l

o

g

•

d

o

g

# Tap & Write

**Script:** Identify the picture. Then break it into sounds (for example, /m/ /o/ /m/) while you tap the corresponding boxes. Then write the word.


Choose from these letters: o d g l



\_\_\_\_\_

\_\_\_\_\_

\_\_\_\_\_




\_\_\_\_\_

\_\_\_\_\_

\_\_\_\_\_

# Pp



## pencil

**Cue:** Perfect pencils are pointy and have a pink eraser.


# /p/



**Script:** Say and bounce p-p-p-p. Make a light popping sound as you say p-p-p-p.



**Optional:** Have your child use a mirror to match the mouth in the picture.





pig




pie

p



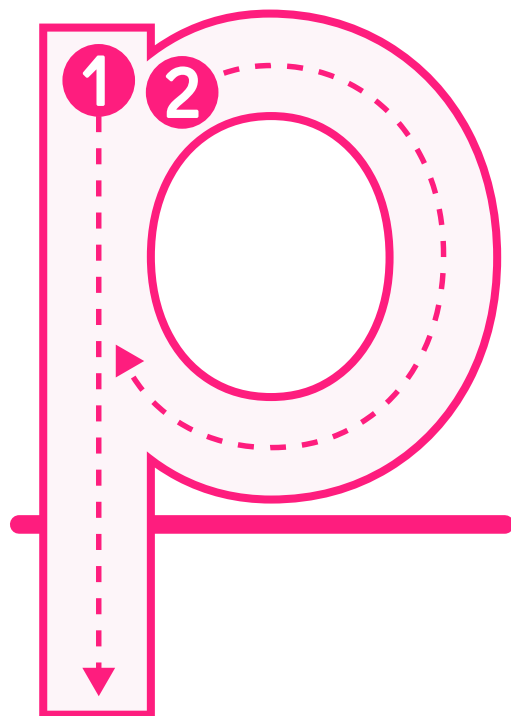
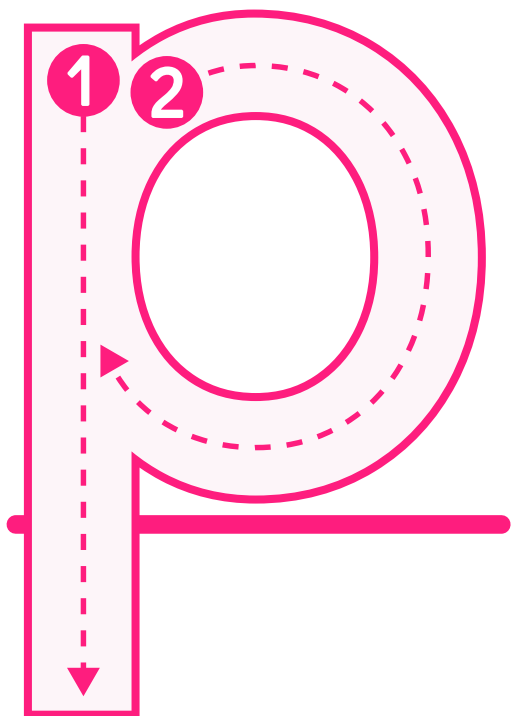
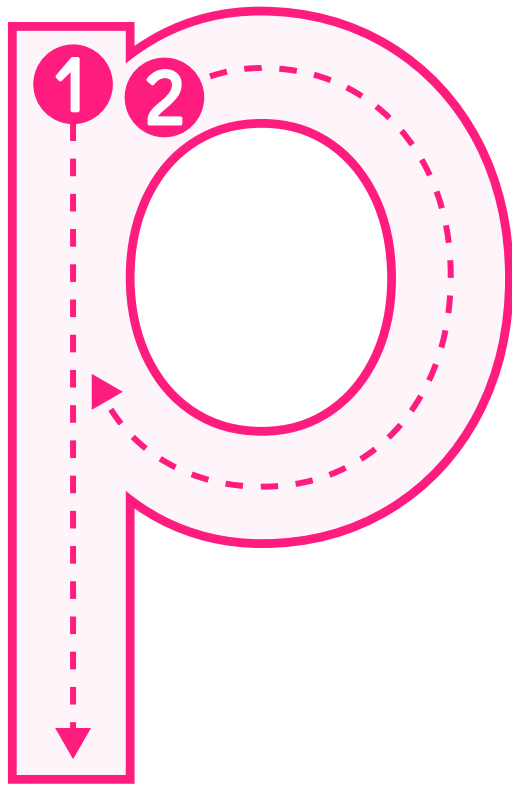
puzzle



pear

# Writing Practice: p

**Script:** Trace and write the letter "p" while you say p-p-p out loud.






Xx



box


**Cue:** The x-mas box is for Xavier.



**Script:** Say and bounce x-x-x, as though you are saying kiss without the i.



**Optional:** Have your child use a mirror to match the mouth in the picture.





box



fix

X



**Script:** x says 'ks' at the **end** of words like fox.






mix



wax

# Writing Practice: x



**Script:** Trace and write the letter "x" while you say ks-ks-ks out loud.



# Sound Practice

**Script:** I will say a letter **sound**. Tap the picture that matches the sound.

**Challenge Script:** I will say a **word**. Tap the picture that matches the first sound in the word.



# Sound Fluency

**Script:** Read the letter **sounds** from left to right.

•



o

o

o

•



p

p

p

•



x

x

x

•

x

p

o

x

•

o

p

x

o

•

p

o

p

•

p

o

x

# Tap & Write

**Script:** Identify the picture. Then break it into sounds (for example, /m/ /o/ /m/) while you tap the corresponding boxes. Then write the word.


Choose from these letters:      p   x   o



\_\_\_\_\_

\_\_\_\_\_

\_\_\_\_\_



\_\_\_\_\_

\_\_\_\_\_

# Letter Match

**Script:** Draw a line to connect the upper case letter with the matching lower case letter.

P

I

O

g

D

d

X

x

L

g

G

p



# Sound Practice

**Script:** I will say a letter sound. Tap the letter that matches the sound.

**Challenge Script:** I will say a word. Tap the letter the matches the first sound in the word.

d

p

x

o

l

g

# Sound Mastery

**Script:** We will go through the list until you can correctly identify each sound. (Mark a star each time they get the sound right.)

o ☆ ☆

l ☆ ☆

d ☆ ☆

p ☆ ☆

g ☆ ☆

x ☆ ☆

**Review:**

a ☆ ☆

t ☆ ☆

s ☆ ☆

c ☆ ☆

b ☆ ☆

r ☆ ☆

m ☆ ☆



Written By: Lisa Llewellyn