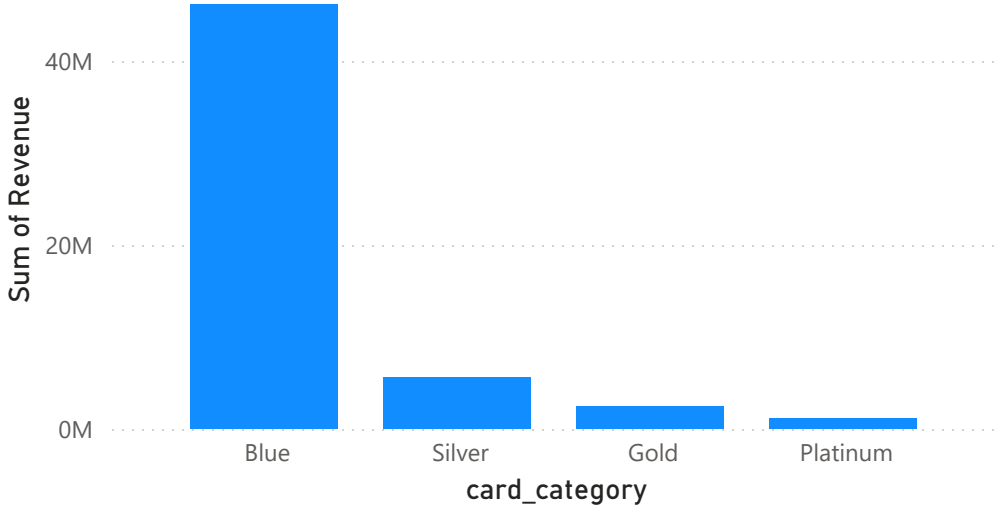


Sum of Revenue by card\_category



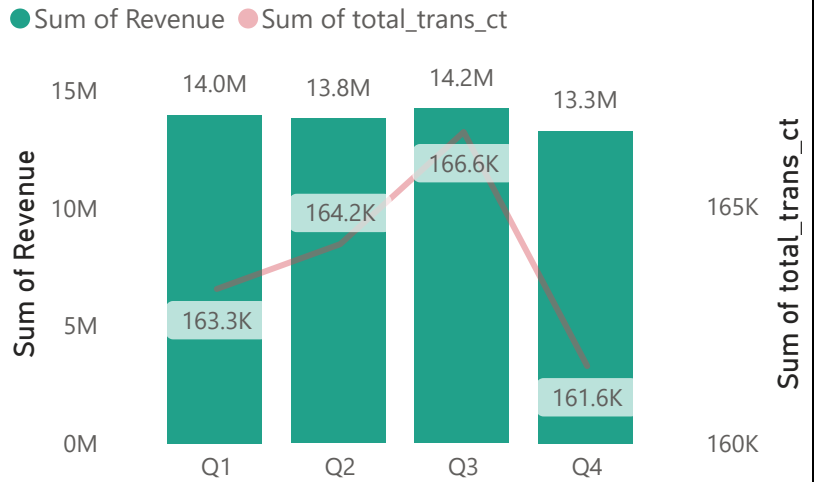
week_num	Sum of Revenue	current_week_revenu
Week-1	1035629	103562932%
Week-10	987820	98782046%
Week-11	1131281	113128079%
Week-12	1106533	110653292%
Total	55315410	109350186%

# CREDIT CARD TRANSACTION REPORT

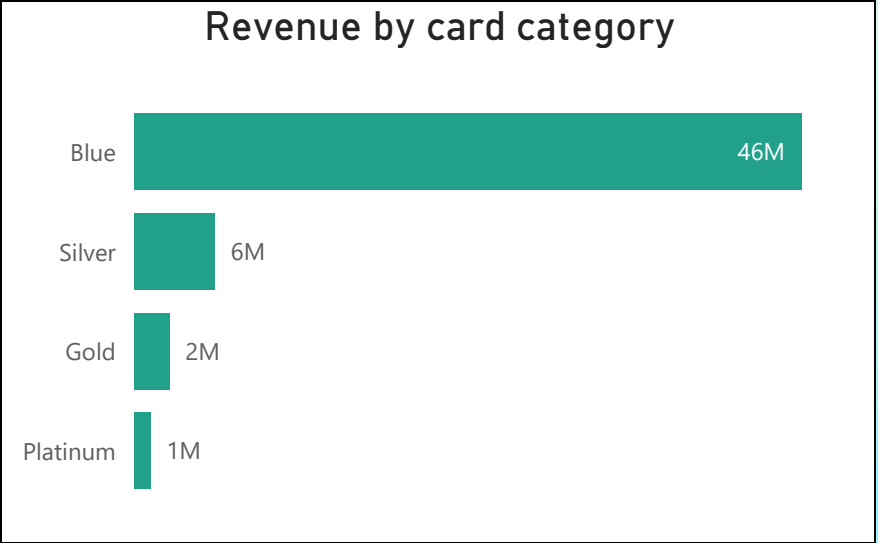
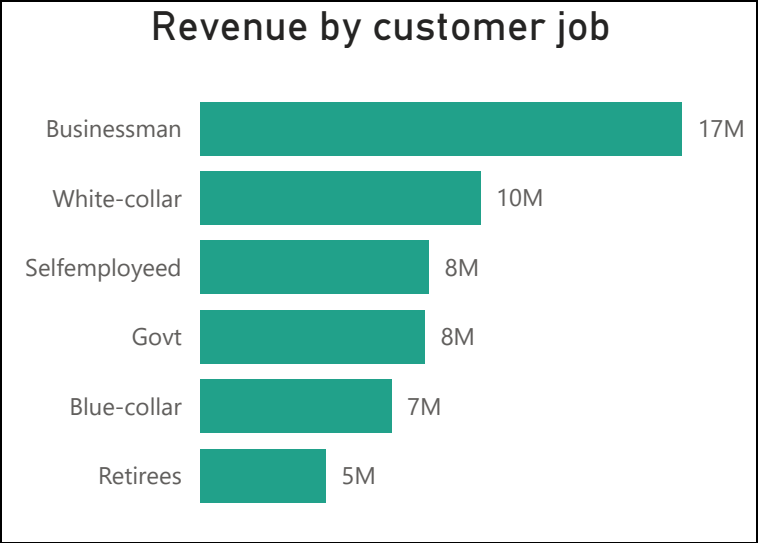
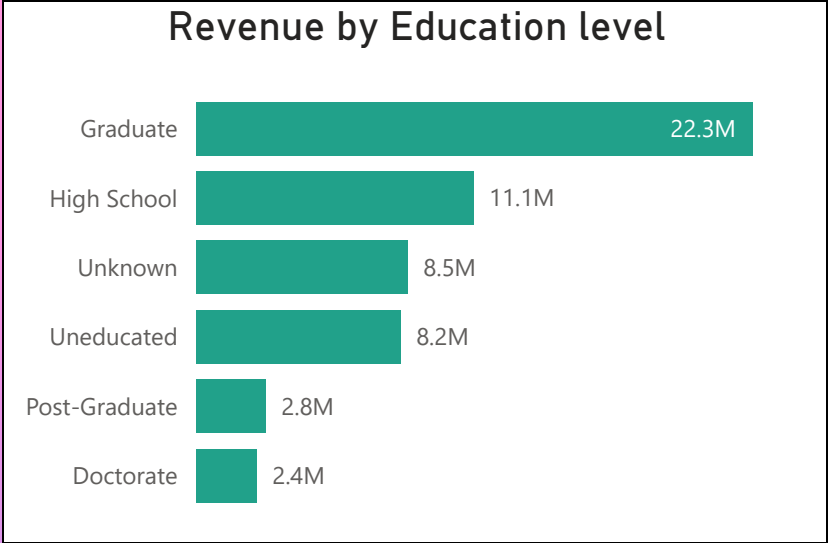
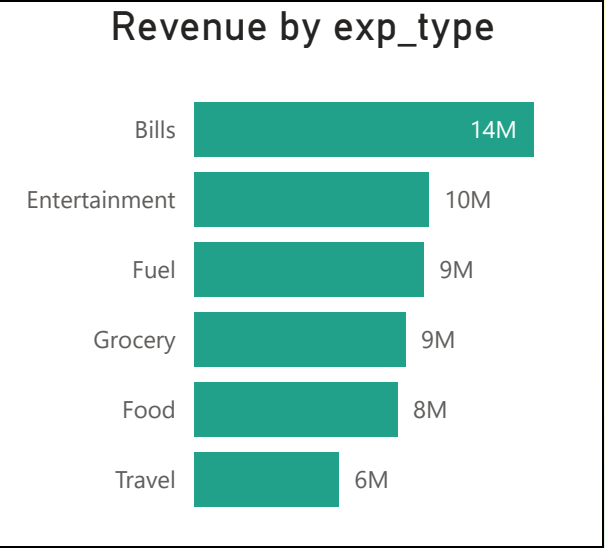
REVENUE	TOTAL AMOUNT	INTERSET	TOTAL COUNT
55M	45M	7.84M	656K

card_category	Sum of Revenue	Sum of total_trans_amt	Sum of interest_earned
Blue	46139398	36957875	6,495,887.74
Gold	2454072	2024078	373,784.16
Platinum	1135608	953314	161,629.05
Silver	5586332	4586746	812,081.28
Total	55315410	44522013	7,843,382.23

Sum of Revenue and Sum of total\_trans\_ct by qtr



Silver	Blue	Gold	Platinu...
F	M		



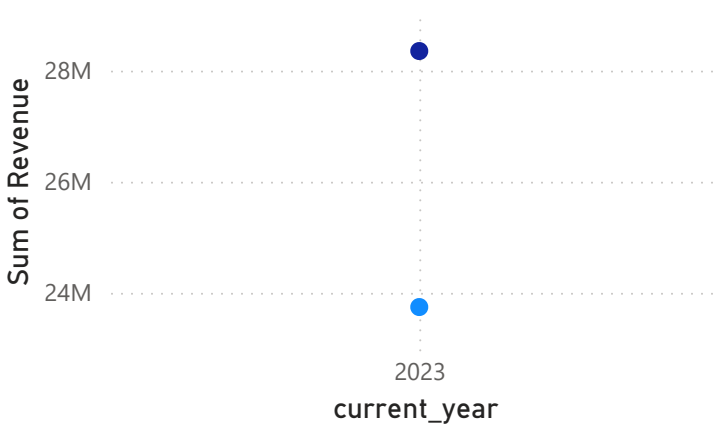
# CREDIT CARD CUSTOMER REPORT

REVENUE	INCOME	INTERSET	CSS
52M	543M	7.37M	31K

Sum of interest_earned	customer_job	Sum of Revenue	Sum of income
2,376,001.54	Businessman	16306416	175436408
1,344,445.66	White-collar	9440277	97075950
1,107,751.79	Govt	7746400	84833327
1,055,494.43	Selfemployeed	7800552	71132627
900,623.68	Blue-collar	6555180	68618089
589,322.59	Retirees	4245595	45436176
7,373,639.69		52094419	542532577

Sum of Revenue by current\_year and gender

gender F M

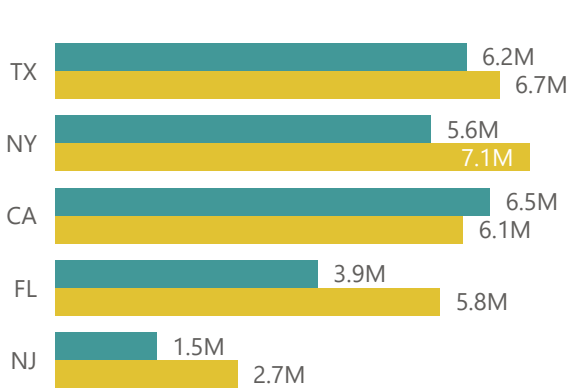


Silver Blue Gold Platinu...

M F

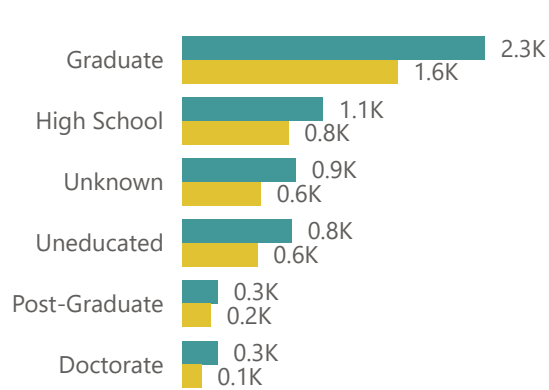
Revenue by state cd

gender F M



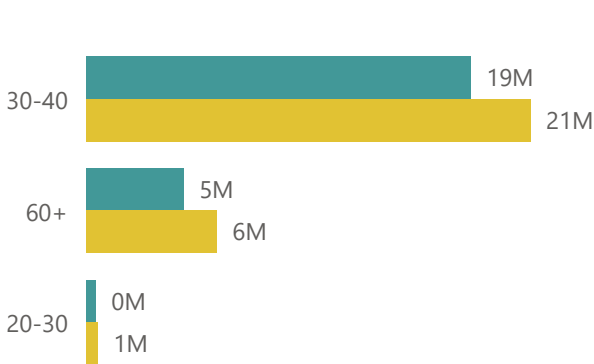
Revenue by income group

gender F M



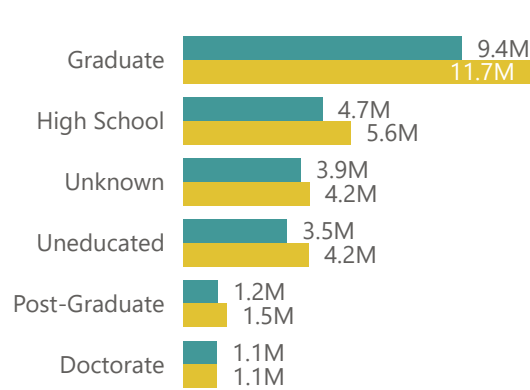
Revenue by age group

gender F M



Revenue by Education level

gender F M



Revenue by customer job

gender F M

