

# blinkit

## Outlet Location T...

- ☐ Tier 1
- ☐ Tier 2
- ☐ Tier 3

## Outlet Size

- ☐ High
- ☐ Medium
- ☐ Small

## Item Type

- ☐ Baking Goods
- ☐ Breads
- ☐ Breakfast
- ☐ Canned
- ☐ Dairy
- ☐ Frozen Foods
- ☐ Fruits and Ve...
- ☐ Hard Drinks
- ☐ Health and H...
- ☐ Household
- ☐ Meat
- ☐ Others

1.20M

total sales

140.99

avg sales

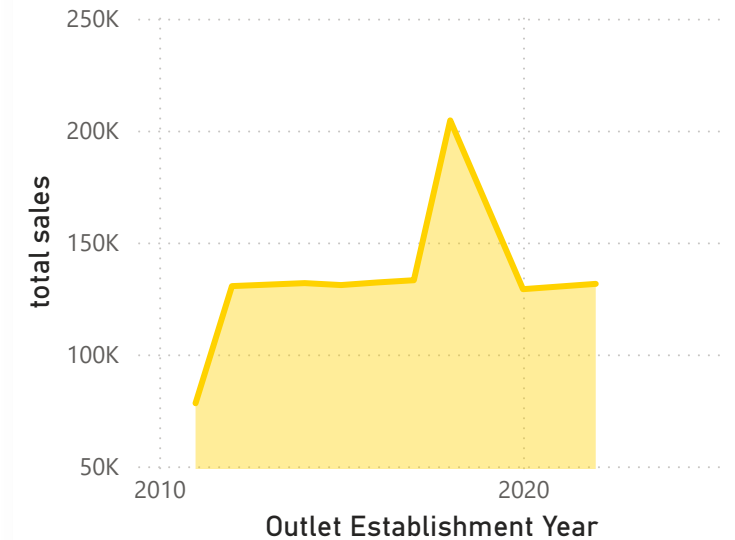
9K

no of items

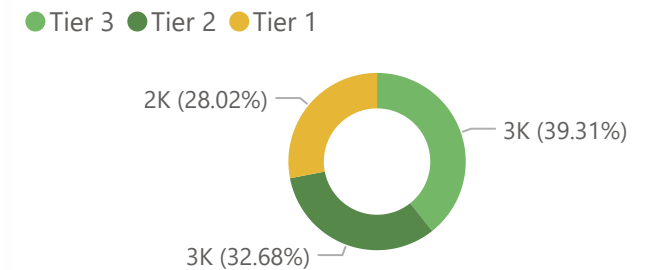
3.92

avg rating

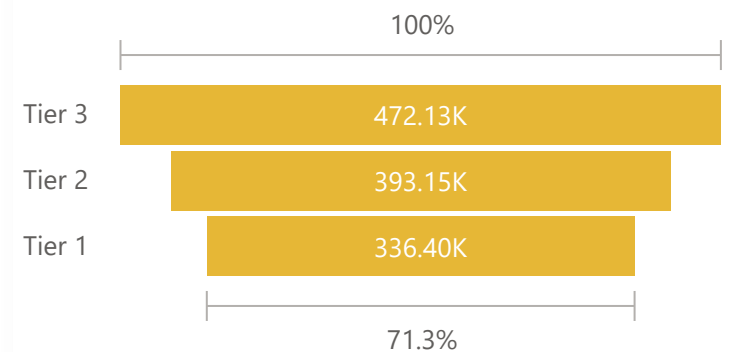
## total sales by Outlet Establishment Year



## outlet size



## Sum of Sales by Outlet Location Type



total sales

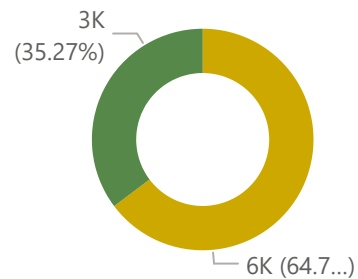
avg sales

no of items

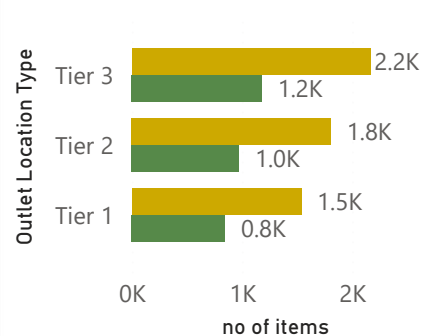
avg rating

## Fat Content

Low Fat Regular



## fat by outlet



## no of items by Item Type

