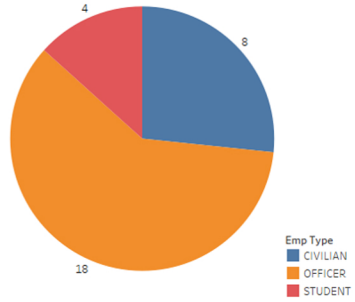
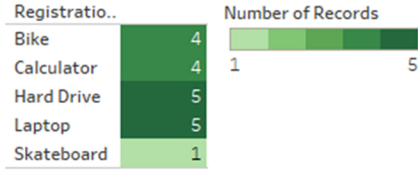


Employee Type



Emp Type
CIVILIAN
OFFICER
STUDENT

Anti-Theft Registration Types



Sum of Number of Records broken down by Registration Property Type. Color shows sum of Number of Records. The marks are labeled by sum of Number of Records.

University Community types



UC Type (color) and sum of Number of Records (size).

Incident type



Incident Type (color) and sum of Number of Records (size).

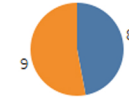
Number of Records
17

Incident Type
Bullying
credit card fraud
Graffiti on wall
Lab item stolen
Physical Altercation
Possession of drugs
Public Chaos
Shooting
Stalking
Stolen Laptop
Street Fight
Suspect Person
Theft
Tresspass
Under age drinking
Vehicle damage

Number of Records
21

UC Type
Faculty
Staff
Student

Incident Status

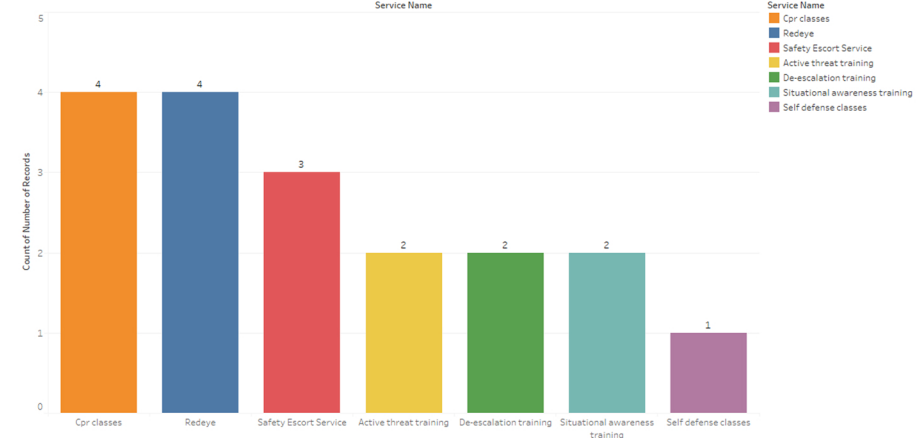


Count of Number of Records
17

Incident Status
Open
Resolved

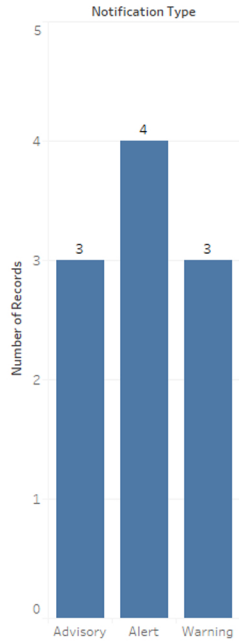
Incident Status (color) and count of Number of Records (size).

Services Enrollments



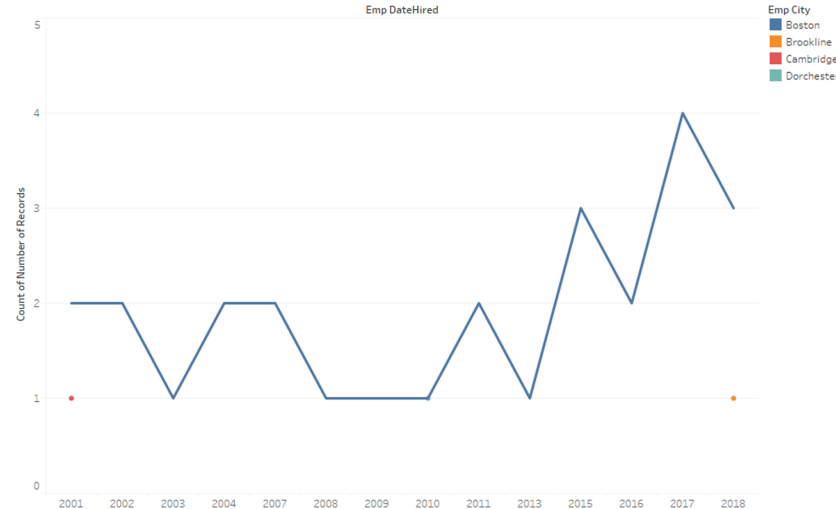
Count of Number of Records for each Service Name. Color shows details about Service Name. Details are shown for Service Name.

Types of Notifications



Sum of Number of Records for each Notification Type.

Employees: Hire dates



The trend of count of Number of Records for Emp DateHired Year. Color shows details about Emp City.

Emp City
Boston
Brookline
Cambridge
Dorchester