

SALES ANALYSIS | AMAZON PRODUCTS



\$2.18M

YTD Sales

\$811.09K

QTD Sales

27.75K

YTD PRODUCTS SOLD

19.42M

YTD Reviews

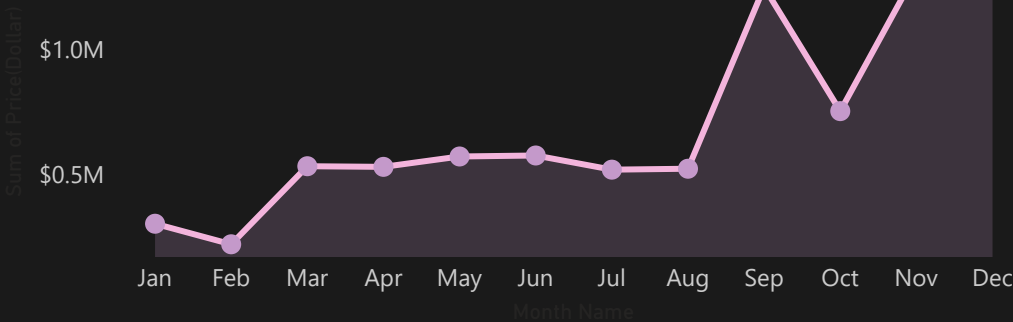
Product ...

All

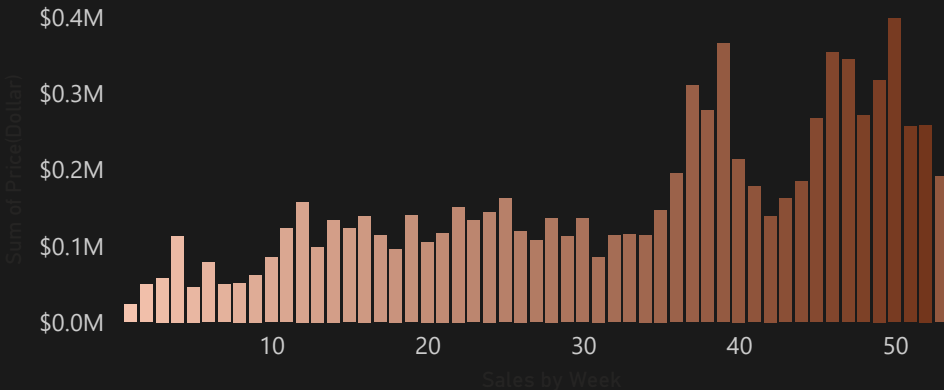
Quarter ...

All

Sales by Month



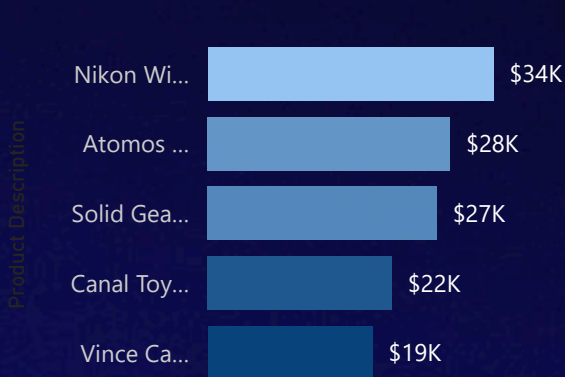
Sales by Week



Sales by Product Category

Product Category	YTD Sales	QTD Sales	% YTD Sales
Toys	\$1,10,839	\$30,382.00	5.09%
Mobile & Accessories	\$39,178	\$39,178.00	1.80%
Car Accessories	\$2,37,290	\$91,359.00	10.90%
Men Clothes	\$3,57,644	\$1,36,700.00	16.42%
Camera	\$4,92,521	\$1,88,381.00	22.62%
Men Shoes	\$9,40,266	\$3,25,090.00	43.18%
Total	\$21,77,738	\$8,11,090.00	100.00%

Top 5 Product by YTD Sales



Top 5 Product by YTD Reviews

