

Assignment -4
Python Programming

Assignment Date	25 October 2022
Student Name	KIRTHIKA B
Student Roll Number	713619106011
Maximum Marks	2 Marks

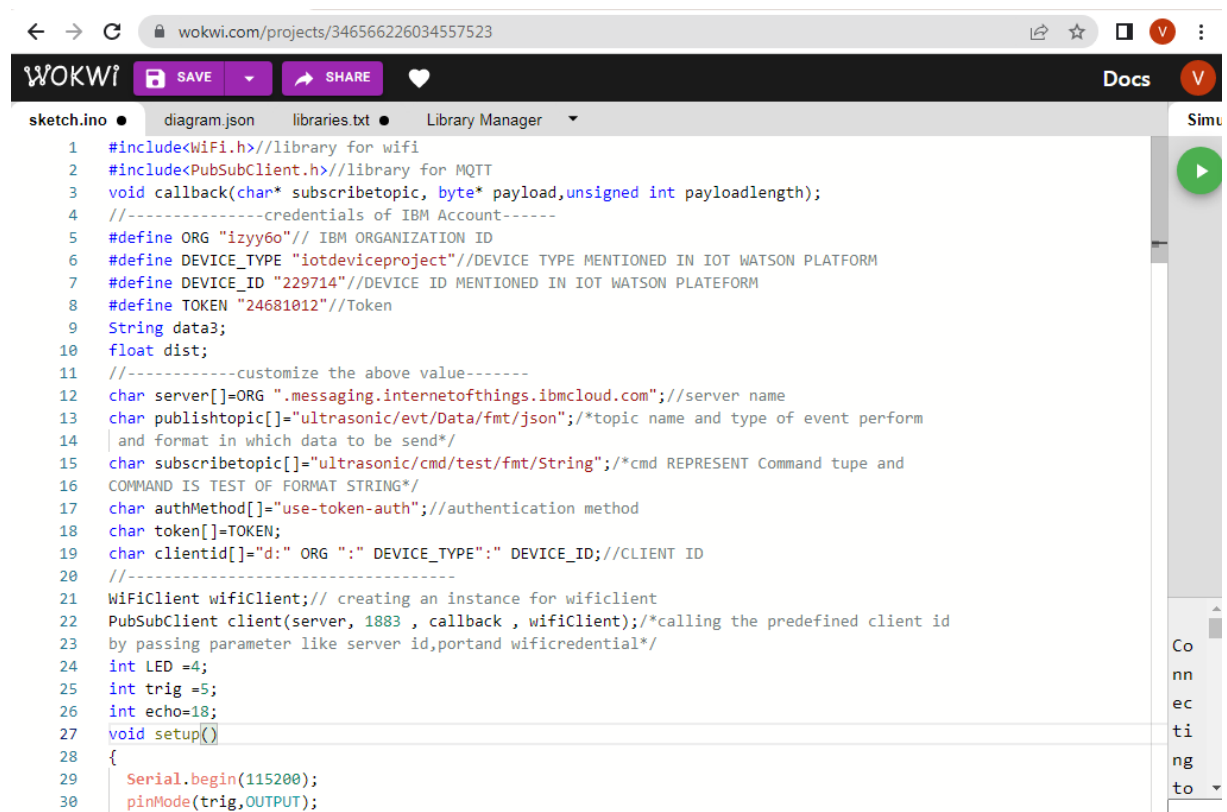
Question-1:

Write code and connections in wokwi for ultrasonic sensor.

Whenever distance is less than 100 cms send "alert" to ibm cloud and display in device recent events.

Upload document with wokwi share link and images of ibm cloud

Solution:



```
1 #include<WiFi.h>//library for wifi
2 #include<PubSubClient.h>//library for MQTT
3 void callback(char* subscribetopic, byte* payload,unsigned int payloadlength);
4 //-----credentials of IBM Account-----
5 #define ORG "izyy6o"// IBM ORGANIZATION ID
6 #define DEVICE_TYPE "iotdeviceproject"//DEVICE TYPE MENTIONED IN IOT WATSON PLATFORM
7 #define DEVICE_ID "229714"//DEVICE ID MENTIONED IN IOT WATSON PLATFORM
8 #define TOKEN "24681012"//Token
9 String data3;
10 float dist;
11 //-----customize the above value-----
12 char server[]=ORG ".messaging.internetofthings.ibmcloud.com";//server name
13 char publishtopic[]="ultrasonic/evt/Data/fmt/json";//topic name and type of event perform
14 |and format in which data to be send*/
15 char subscribetopic[]="ultrasonic/cmd/test/fmt/String";//cmd REPRESENT Command tupe and
16 COMMAND IS TEST OF FORMAT STRING*/
17 char authMethod[]="use-token-auth";//authentication method
18 char token[]=TOKEN;
19 char clientid[]="d:" ORG ":" DEVICE_TYPE":" DEVICE_ID;//CLIENT ID
20 //-----
21 WiFiClient wifiClient;// creating an instance for wificlient
22 PubSubClient client(server, 1883 , callback , wifiClient);//calling the predefined client id
23 by passing parameter like server id,portand wificredential*/
24 int LED =4;
25 int trig =5;
26 int echo=18;
27 void setup()
28 {
29   Serial.begin(115200);
30   pinMode(trig,OUTPUT);
```

← → ↺

wokwi.com/projects/346566226034557523

🔖 ☆ 📄 V ⋮

WOKWI

SAVE

SHARE

📄

Docs

V

sketch.ino

diagram.json

libraries.txt

Library Manager

Simu

```
31 pinMode(echo,INPUT);
32 pinMode(LED,OUTPUT);
33 delay(10);
34 wificonnect();
35 mqttconnect();
36 }
37 void loop()//recursive function
38 {
39   digitalWrite(trig,LOW);
40   digitalWrite(trig,HIGH);
41   delayMicroseconds(10);
42   digitalWrite(trig,LOW);
43   float dur=pulseIn(echo,HIGH);
44   float dist=(dur * 0.0343)/2;
45   Serial.print("distance in cm");
46   Serial.println(dist);
47   PublishData(dist);
48   delay(1000);
49   if (!client.loop()){
50     mqttconnect();
51   }
52 }
53 /*.....retriving to cloud.....*/
54 void PublishData(float dist){
55   mqttconnect();//function call for connecting to ibm
56   /*creating the string in form of JSON to update the data to ibm cloud*/
57   String object;
58   if(dist<100)
59   {
60     digitalWrite(LED,HIGH);
```

← → ↺

wokwi.com/projects/346566226034557523

🔖 ☆ 📄 V ⋮

WOKWI

SAVE

SHARE

📄

Docs

V

sketch.ino

diagram.json

libraries.txt

Library Manager

Simu

```
61   Serial.println("no object is near");
62   object="Near";
63 }
64 else
65 {
66   digitalWrite(LED,LOW);
67   Serial.println("no object found");
68   object="No";
69 }
70 String payload="{\"distance\": ";
71 payload +=dist;
72 payload +=", \"object\": \"";
73 payload += object;
74 payload += "\"}";
75
76 Serial.print("Sending payload: ");
77 Serial.println(payload);
78 if(client.publish(publishtopic, (char*) payload.c_str())){
79   Serial.println("Publish ok");/* if its sucessfully upload data on the cloud then it will print
80   publish ok in serial monitor or else it will print publish failed*/
81 } else{
82   Serial.println("Publish failed");
83 }
84 }
85 void mqttconnect(){
86   if(!client.connected()){
87     Serial.print("Reconnecting client to ");
88     Serial.println(server);
89     while(!!!client.connect(clientid,authMethod, token)){
90       Serial.print(".");
91       delay(500);
```

← → ↻ wokwi.com/projects/346566226034557523

WOKWI SAVE SHARE

Docs

sketch.ino diagram.json libraries.txt Library Manager

```
92 }
93   initManagedDevice();
94   Serial.println();
95 }
96 }
97 void wificonnect();//function defenition for wificonnect
98 {
99   Serial.println();
100   Serial.print("Connecting to ");
101   WiFi.begin("Wokwi.GUEST", "",6);//PASSING THE WIFI CREDENTIALS TO ESTABLISH CONNECTION
102   while (WiFi.status() !=WL_CONNECTED){
103     delay(500);
104     Serial.print(".");
105   }
106   Serial.println("");
107   Serial.println("WiFi connected");
108   Serial.println("IP address");
109   Serial.println(WiFi.localIP());
110 }
111 void initManagedDevice(){
112   if(client.subscribe(subscribetopic)){
113     Serial.println((subscribetopic));
114     Serial.println("subscribe to cmd OK");
115   }else{
116     Serial.println("subscribe to cmd failed");
117   }
118 }
119 void callback(char* subscribetopic,byte*payload,unsigned int payloadLength)
120 {
121   Serial.print("callback invoked for topic: ");
122   Serial.println(subscribetopic);
123   for(int i=0; i< payloadLength; i++){
124     //Serial.print((char)payload[i]);
125     data3 +=(char)payload[i];
126   }
127   //Serial.println("dta: "+ data3);
128   //if(data3=="Near")
129   //{
130   //Serial.println(data3);
131   //digitalWrite(LED,HIGH);
132   //}
133   //else
134   //{
135   //Serial.println(data3);
136   //digitalWrite(LED,LOW);
137   //}
138   data3="";
139 }
```

Co
nn
ec
ti
ng
to

Simu

← → ↻ wokwi.com/projects/346566226034557523

WOKWI SAVE SHARE

Docs

sketch.ino diagram.json libraries.txt Library Manager

```
123   for(int i=0; i< payloadLength; i++){
124     //Serial.print((char)payload[i]);
125     data3 +=(char)payload[i];
126   }
127   //Serial.println("dta: "+ data3);
128   //if(data3=="Near")
129   //{
130   //Serial.println(data3);
131   //digitalWrite(LED,HIGH);
132   //}
133   //else
134   //{
135   //Serial.println(data3);
136   //digitalWrite(LED,LOW);
137   //}
138   data3="";
139 }
```

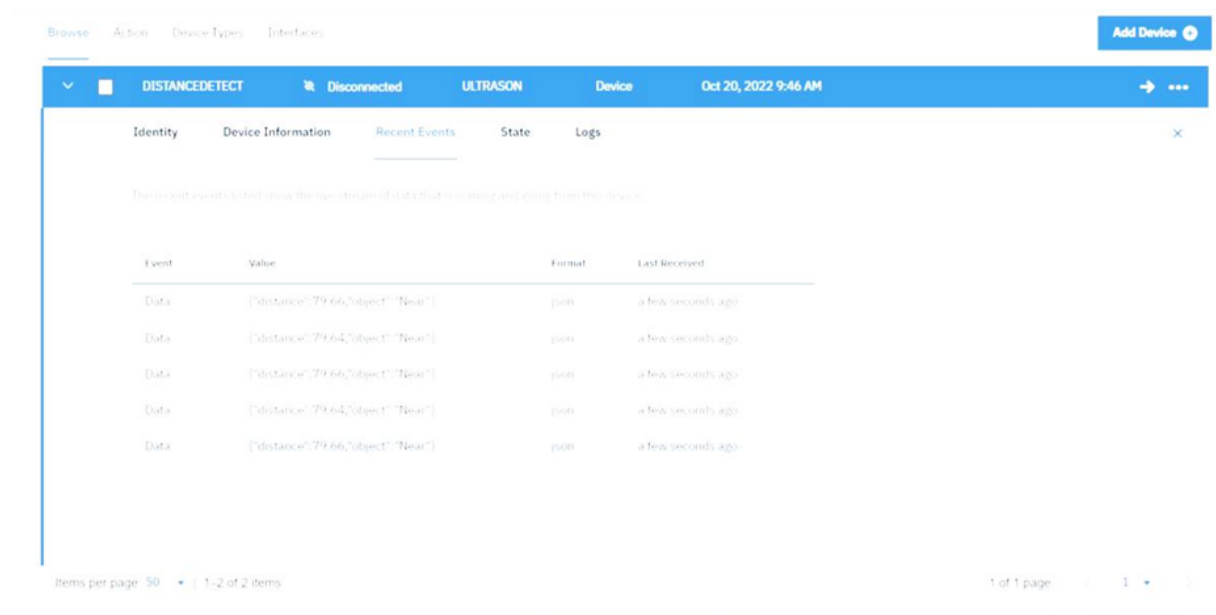
Co
nn
ec
ti
ng
to

Simu

OUTPUT:

<https://wokwi.com/projects/346572482591851092>

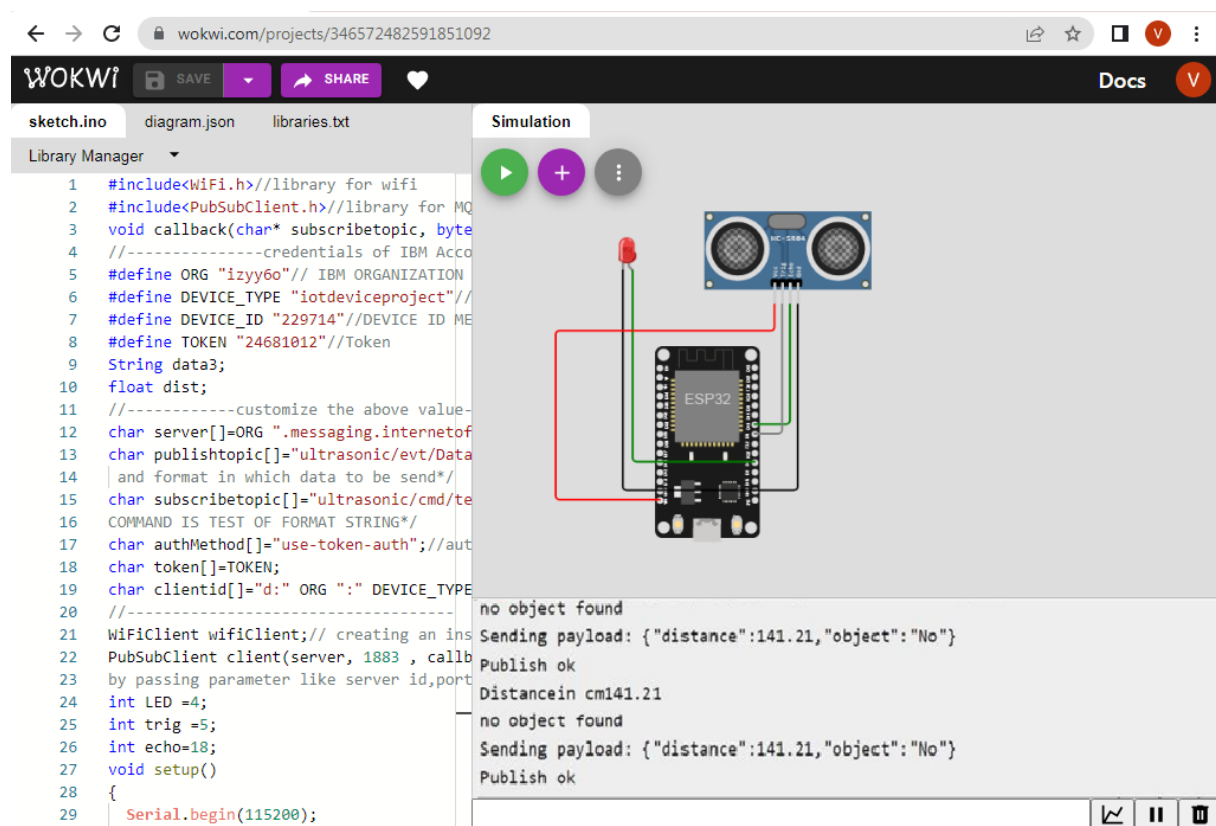
DATA SENT TO IBM CLOUD ON NO OBJECT DETECTED



The screenshot shows the IBM Cloud IoT Dashboard interface. At the top, there are tabs for 'Browse', 'Action', 'Device Types', and 'Interfaces'. A blue header bar contains the device name 'DISTANCEDETECT', its status 'Disconnected', the type 'ULTRASON', and the time 'Oct 20, 2022 9:46 AM'. Below this, there are tabs for 'Identity', 'Device Information', 'Recent Events', 'State', and 'Logs'. The 'Recent Events' tab is selected, showing a table of events. The table has columns for 'Event', 'Value', 'Format', and 'Last Received'. There are five rows of data, all showing a distance of 79.66 and the object 'Near'. The 'Last Received' column indicates 'a few seconds ago' for each entry. At the bottom, there is a pagination bar showing 'Items per page: 50' and '1-2 of 2 items'.

Event	Value	Format	Last Received
Data	["distance":79.66,"object":"Near"]	json	a few seconds ago
Data	["distance":79.64,"object":"Near"]	json	a few seconds ago
Data	["distance":79.66,"object":"Near"]	json	a few seconds ago
Data	["distance":79.64,"object":"Near"]	json	a few seconds ago
Data	["distance":79.66,"object":"Near"]	json	a few seconds ago

WHEN NO OBJECT DETECTED BY ULTRASONIC DETECTOR



The screenshot shows the Wokwi IDE interface. On the left, the 'sketch.ino' file is open, displaying code for an ESP32 connected to an ultrasonic sensor. The code includes comments and defines variables for the device type, ID, token, and topics. The main loop calls the 'publish' function to send data to the cloud. On the right, the 'Simulation' tab is active, showing a visual representation of the ESP32 and the ultrasonic sensor. Below the simulation, the console output shows the following messages:

```
no object found
Sending payload: {"distance":141.21,"object":"No"}
Publish ok
Distancein cm141.21
no object found
Sending payload: {"distance":141.21,"object":"No"}
Publish ok
```

DATA SENT TO IBM CLOUD ON OBJECT BEING DETECTED

DISTANCEDETECT				
Disconnected		ULTRASON		Device
Oct 20, 2022 9:46 AM				
Identity	Device Information	Recent Events	State	Logs
<p>The recent events listed along the bottom stream of data that is coming and going from this device.</p>				
Event	Value	Format	Last Received	
Data	["distance":79.66,"object":"Near"]	json	a few seconds ago	
Data	["distance":79.64,"object":"Near"]	json	a few seconds ago	
Data	["distance":79.66,"object":"Near"]	json	a few seconds ago	
Data	["distance":79.64,"object":"Near"]	json	a few seconds ago	
Data	["distance":79.66,"object":"Near"]	json	a few seconds ago	

WHEN OBJECT DETECTED BY ULTRASONIC DETECTOR SENSOR

← → ↺

wokwi.com/projects/346572482591851092

🔖 ☆ 🖨️ 🔴 ⋮

WOKWI

SAVE

SHARE

❤️

Docs 🔴

sketch

Simulation

diagram

library

Libraries Manager

▶️

⊕

⋮

1 object is near

1 Sending payload: {"distance":97.82,"object":"Near"}

1 Publish ok

1 Distance in cm 97.82

2 object is near

2 Sending payload: {"distance":97.82,"object":"Near"}

2 Publish ok

2

2

🔍

⏸️

🗑️