

Cucumber Report

04-Apr-2025, 11:50:02 AM

Start : Apr 04, 11:49:47.005 AM

End : Apr 04, 11:50:00.900 AM

Duration : 13.895 s

Features

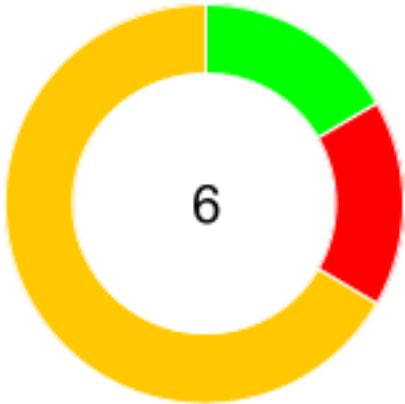
Scenarios

Steps

PASSED - 0
FAILED - 1
SKIPPED - 0

PASSED - 0
FAILED - 1
SKIPPED - 0

PASSED - 1
FAILED - 1
SKIPPED - 4



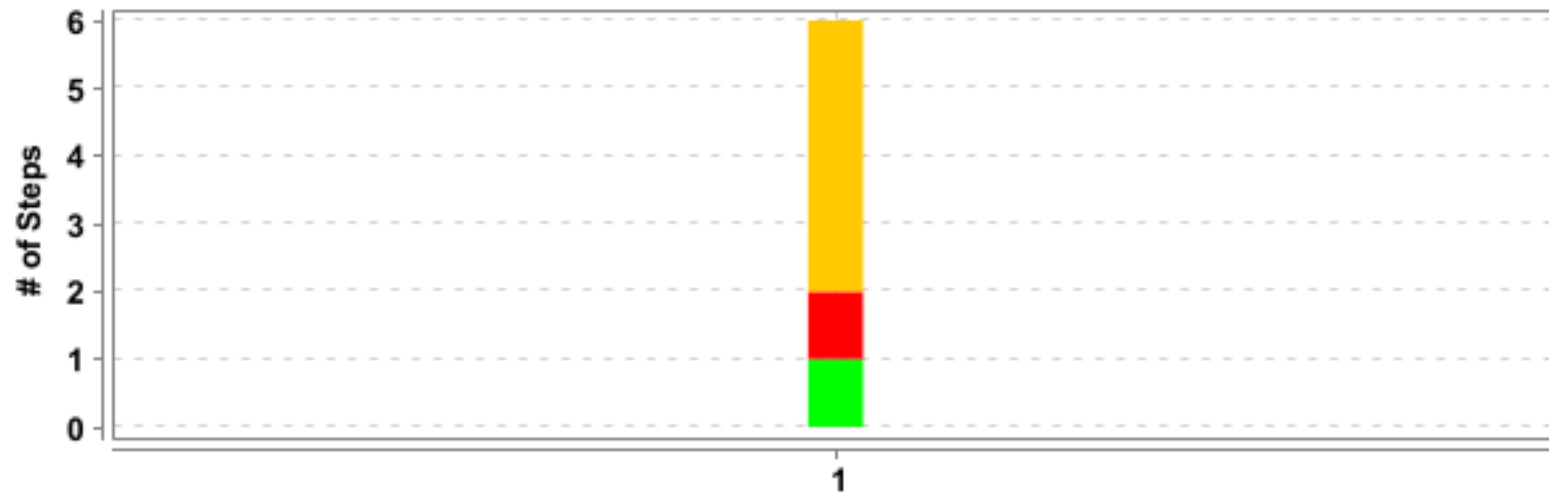
Feature		Scenario				Step			
Name	Duration	T	P	F	S	T	P	F	S
<u>Test all login related featur</u>	13.895 s	1	0	1	0	6	1	1	4

#	Feature Name	Scenario Name
1	<u>Test all login related featur</u>	<u>Login to application using valid username and Password</u>

TAG	Scenario				Feature			
Name	T	P	F	S	T	P	F	S
@master	1	0	1	0	1	0	1	0
@smoke	1	0	1	0	1	0	1	0
@login	1	0	1	0	1	0	1	0
@regression	1	0	1	0	1	0	1	0





#	Feature Name	T	P	F	S	Duration
1	<u>Test all login related featur</u>	1	0	1	0	13.895 s

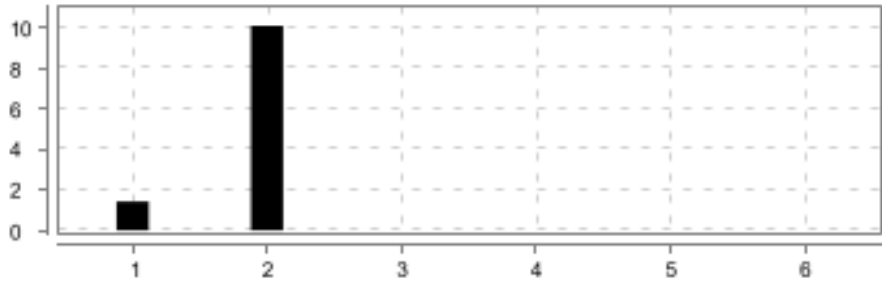



#	Feature Name	Scenario Name	T	P	F	S	Duration
1	<u>Test all login related featur</u>	<u>Login to application using valid username and Password</u>	6	1	1	4	13.895 s

Test all login related featur

FAILED	DURATION - 13.895 s	Scenarios		Steps	
/ 11:49:47.005 AM // 11:50:00.900 AM /		Total - 1		Total - 6	
		Pass - 0		Pass - 1	
		Fail - 1		Fail - 1	
		Skip - 0		Skip - 4	

Login to application using valid username and Password

FAILED	DURATION - 13.895 s		Steps	
/ 11:49:47.005 AM // 11:50:00.900 AM /			Total - 6	
Test all login related featur			Pass - 1	
@master @smoke @login @regression			Fail - 1	
		Skip - 4		

#	Step / Hook Details	Status	Duration
1	Given As a user I want to launch the application	PASSED	1.415 s
2	And I need to click on login link org.openqa.selenium.NoSuchElementException: no such element: Unable to locate element: {"method":"xpath","selector":"//span[text()='My Account']"} (Session info: chrome=134.0.6998.179) For documentation on this error, please visit: https://www.selenium.dev/documentation/webdriver/troubleshooting/errors#no-such-element-exception Build info: version: '4.30.0', revision: '509c7f17cc*' System info: os.name: 'Windows 11', os.arch: 'amd64', os.version: '10.0', java.version: '11.0.24' Driver info: org.openqa.selenium.chrome.ChromeDriver Command: [35ddf71e63262f79cf4c46c48f4c4faa, findElement {value=//span[text()='My Account'], using=xpath}] Capabilities {acceptInsecureCerts: false, browserName: chrome, browserVersion: 134.0.6998.179, chrome: {chromedriverVersion: 134.0.6998.165 (fd886e2cb29..., userDataDir: C:\Users\admin\AppData\Loca..., fedcm:accounts: true, goog:chromeOptions: {debuggerAddress: localhost:60850}, networkConnectionEnabled: false, pageLoadStrategy: normal, platformName: windows, proxy: Proxy(), se:cdp: ws://localhost:60850/devtoo..., se:cdpVersion: 134.0.6998.179, setWindowRect: true, strictFileInteractability: false, timeouts: {implicit: 0, pageLoad: 300000, script: 30000}, unhandledPromptBehavior: dismiss and notify, webauthn:extension:credBlob: true, webauthn:extension:largeBlob: true, webauthn:extension:minPinLength: true, webauthn:extension:prf: true, webauthn:virtualAuthenticators: true} Session ID: 35ddf71e63262f79cf4c46c48f4c4faa at java.base/jdk.internal.reflect.NativeConstructorAccessorImpl.newInstance0(Native Method) at java.base/jdk.internal.reflect.NativeConstructorAccessorImpl.newInstance(NativeConstructorAccessorImpl.java:62) at java.base/jdk.internal.reflect.DelegatingConstructorAccessorImpl.newInstance(DelegatingConstructorAccessorImpl.java:45) at java.base/java.lang.reflect.Constructor.newInstance(Constructor.java:490) at org.openqa.selenium.remote.ErrorCodec.decode(ErrorCodec.java:167)	FAILED	10.078 s

#	Step / Hook Details	Status	Duration
	<pre> at org.openqa.selenium.remote.codec.w3c.W3CHttpResponseCodec.decode(W3CHttpResponseCodec.java:138) at org.openqa.selenium.remote.codec.w3c.W3CHttpResponseCodec.decode(W3CHttpResponseCodec.java:50) at org.openqa.selenium.remote.HttpCommandExecutor.execute(HttpCommandExecutor.java:215) at org.openqa.selenium.remote.service.DriverCommandExecutor.invokeExecute(DriverCommandExecutor.java:216) at org.openqa.selenium.remote.service.DriverCommandExecutor.execute(DriverCommandExecutor.java:174) at org.openqa.selenium.remote.RemoteWebDriver.execute(RemoteWebDriver.java:545) at org.openqa.selenium.remote.ElementLocation\$ElementFinder\$2.findElement(ElementLocation.java:165) at org.openqa.selenium.remote.ElementLocation.findElement(ElementLocation.java:59) at org.openqa.selenium.remote.RemoteWebDriver.findElement(RemoteWebDriver.java:368) at org.openqa.selenium.remote.RemoteWebDriver.findElement(RemoteWebDriver.java:362) at org.openqa.selenium.support.pagefactory.DefaultElementLocator.findElement(DefaultElementLocator.java:68) at org.openqa.selenium.support.pagefactory.internal.LocatingElementHandler.invoke(LocatingElementHandler.java:38) at com.sun.proxy.\$Proxy37.click(Unknown Source) at pageobject.homePage.clickonMyaccount(homePage.java:28) at stepdefinition.loginStepDef.iNeedToClickOnLoginLink(loginStepDef.java:66) at ?.I need to click on login link(file:///C:/Users/admin/IdeaProjects/CucumberFramework/src/test/resources/feature/login.feature:8) </pre> <p>* Not displayable characters are replaced by '?'. </p>		
3	When I enter a valid username	SKIPPED	0.001 s
4	And I enter a valid password	SKIPPED	0.004 s
5	And I need to click on login button	SKIPPED	0.001 s
6	Then I should login successfully	SKIPPED	0.001 s
	AFTER - stepdefinition.hooks.teardown(io.cucumber.java.Scenario)	PASSED	0.506 s
	Login to application using valid username and Password		
	