

RETAIL STORE OPERATIONAL ANALYSIS

1.6M

Total Revenue

37

Total Countries

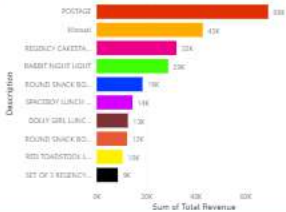
Year

2010 2011

Country

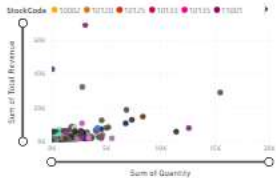
All

Sum of Total Revenue by Product




Country	Sum of Total Revenue	Count of Customer, ID	Count of Description
Netherlands	2,251,446.34	2739	882
USA	2,251,453.26	7236	2014
Germany	2,251,461.74	9040	1005
France	2,251,715.13	8247	2568
Australia	1,181,121.21	1182	603
Spain	915,577.11	2494	1105
Switzerland	412,892.92	1041	387
Belgium	412,893.34	2031	784
Sweden	381,176.33	451	267
Japan	374,816.37	221	216
Norway	36,765.44	1071	595
Portugal	31,747.70	1462	213
Finland	22,541.08	825	465
Singapore	21,279.29	222	170
Channel Islands	20,450.44	146	436
Denmark	18,955.34	880	252
Total	16,41,462.46	43163	2997

Sum of Quantity and Sum of Total Revenue by StockCode



Sum of Quantity by Quarter and Country

Country: ■ USA ■ Germany ■ Netherlands



Sum of Total Revenue and Pareto by Country

