

Total winners

539

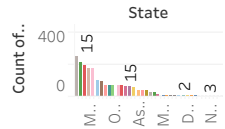
Total criminal cases

2,018

Total number of votes

594,240,703

State wise
criminal case



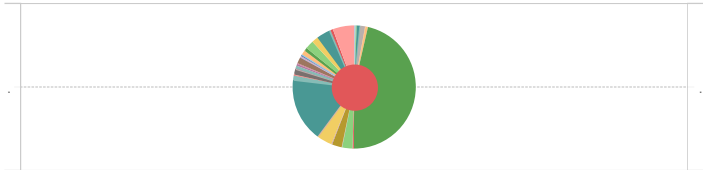
Party wise
winners



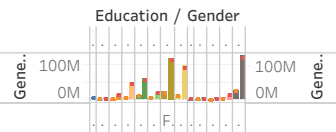
Winners by education and category

Category	Education											Pos..
	Null	5th..	8th..	10t..	12t..	Doc..	Gra..	Gra..	Illit..	Lit..	Not..	
Null	0											
GENERAL		2	8	35	49	17	103	73	1	1	0	96
SC		1	3	8	10	6	18	12	0	1	0	25
ST		1	1	2	10	0	11	14	0	0		14

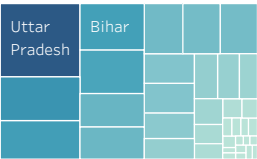
party wise postal votes



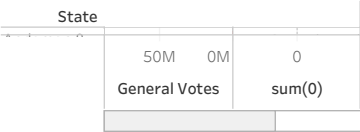
Education and gender wise
general votes



Statewise winner



Statewise general votes and
postal votes



Constituency wise
winners and total
electors

