

# Employees Overview

Clear all Filters

## HR Dashboard

Overview

Performance

LinkedIn

Gender

All

Department

All

JobRole

All

Age Band

All

Female

675

Male

651

1...

Total Employees

1450

Active Employees

1,213

Employees Left

237

Attrition Rate

16.34

Average Tenure (Years)

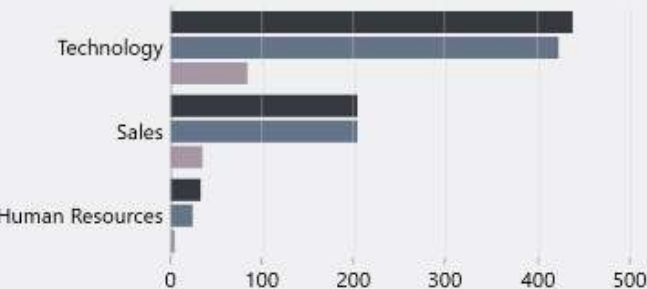
3.97

### Employees by Dept and Gender

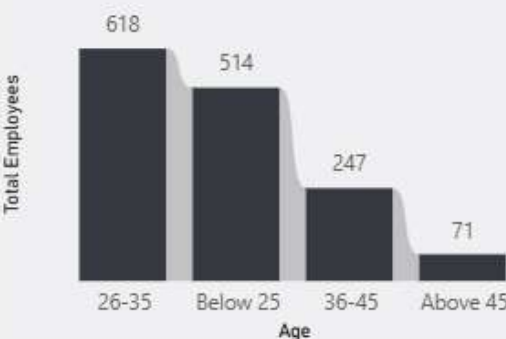
Back

Zoom-out

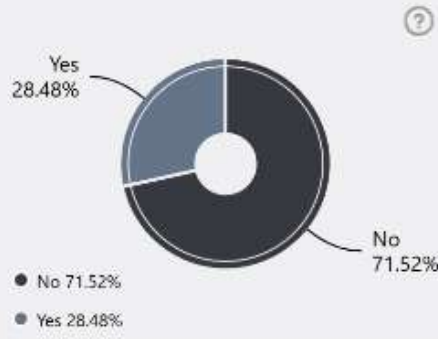
Lin ?



### Employees by Age Band



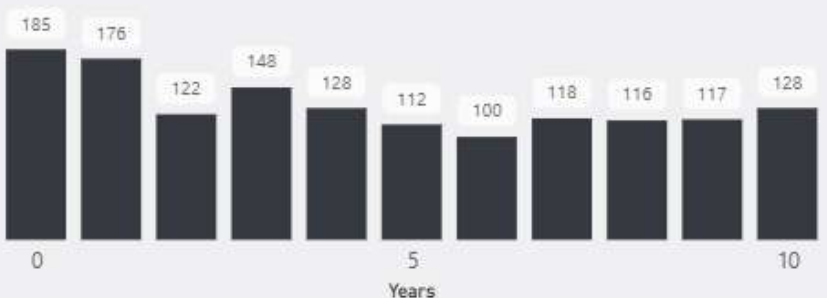
### Employees by Over Time and Dept



### Hiring and Exit by Month



### Employees by Years at Company



# Satisfaction & Performance

Clear all Filters

## HR Dashboard

Overview

Performance

LinkedIn

Gender  
All

Department  
All

JobRole  
All

Age Band  
All

Female 675  
Male 651  
1...

Average Work-Life-Balance

3.44

Avg. Job Satisfaction

3.44

Avg. Relationship Satis.

3.41

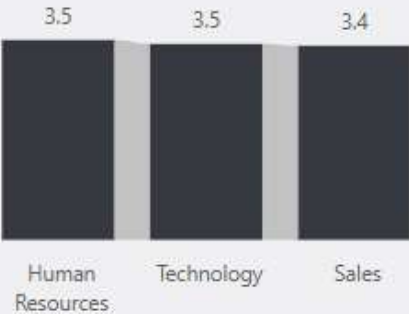
Avgerage Manager Rating

3.46

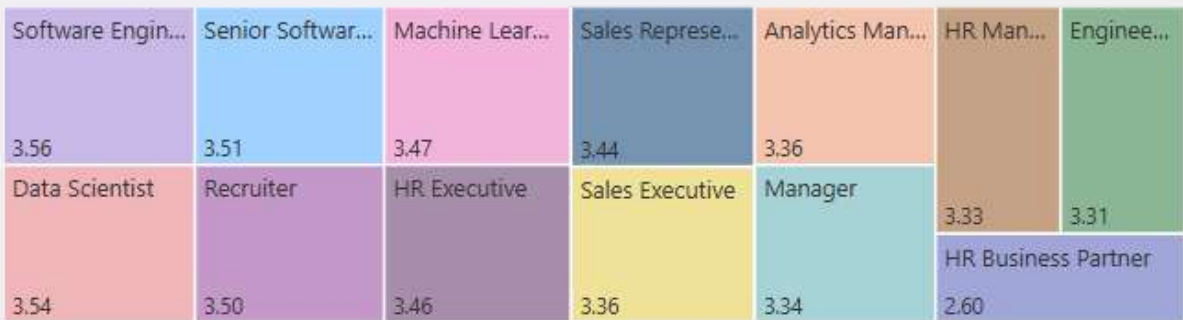
Average Self Rating

3.98

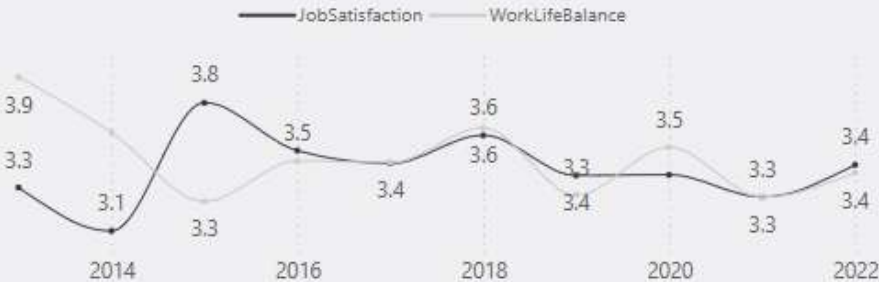
Job Satisfaction by Dept.



Performance by Job Role



Job Satisfaction and WorkLifeBalance Trend



Job Satisfaction and Performance by Gender

