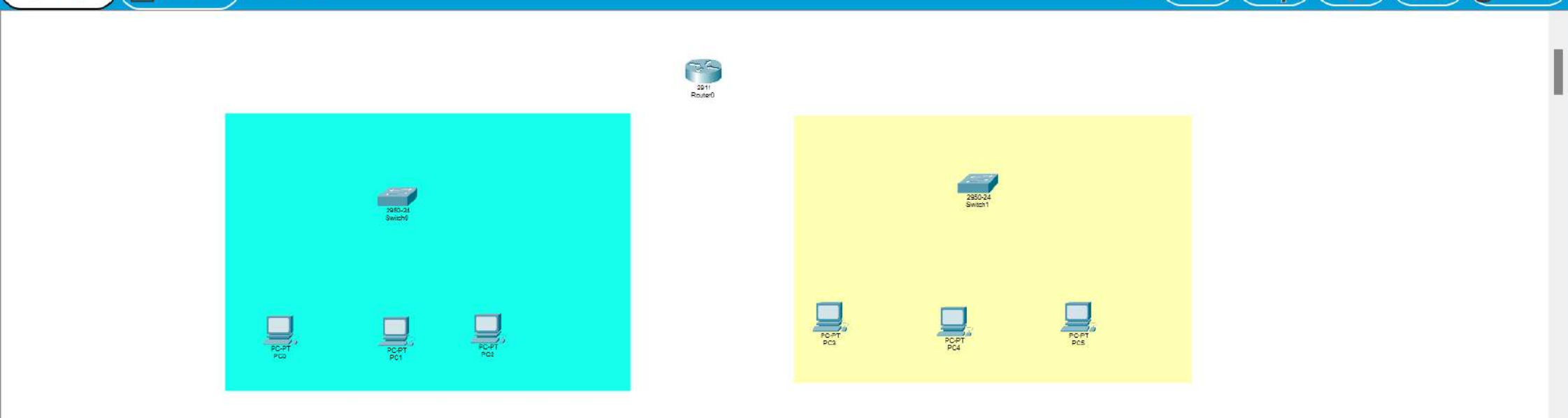




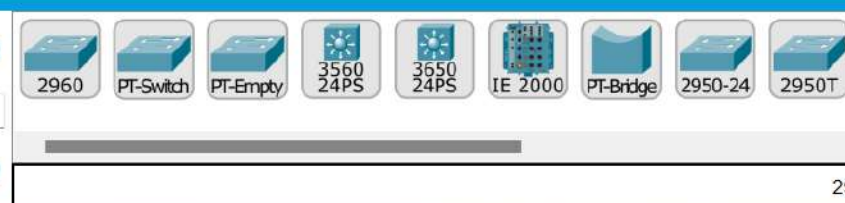
Logical Physical x: 1544, y: 432

[Root] 02:45:00



Time: 00:05:30

Realtime Simulation



Cisco Packet Tracer

File Edit Options View Tools Extensions

Logical Physical x: 1970, y: 562

Time: 00:12:17

34°C Sunny

Physical Config **Desktop** Programming Attributes

IP Configuration

Interface: FastEthernet0

IP Configuration

☐ DHCP ☒ Static

IP Address: 192.168.10.131

Subnet Mask: 255.255.255.128

Default Gateway: 192.168.10.132

DNS Server: 0.0.0.0

IPv6 Configuration

☐ DHCP ☐ Auto Config ☒ Static

IPv6 Address: /

Link Local Address: FE80::205:5EFF:FEE0:7199

IPv6 Gateway:

IPv6 DNS Server:

802.1X

☐ Use 802.1X Security

Authentication: MD5

Username:

Password:

☐ Top

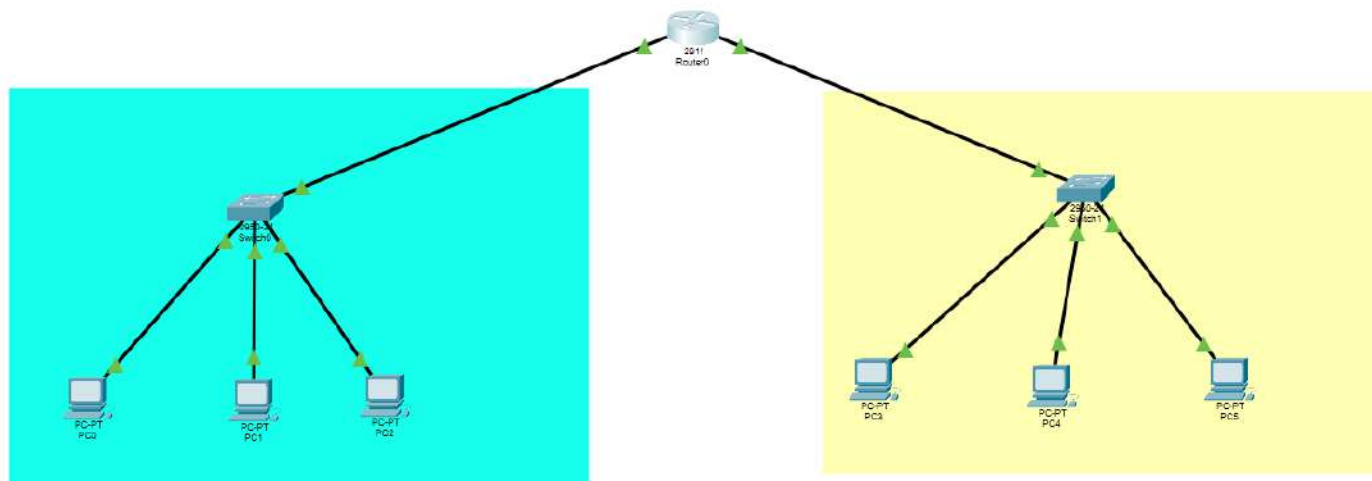
06:10:30

Realtime Simulation

Cisco Packet Tracer

File Edit Options View Tools Extensions Help

[Root] 07:19:00



Time: 00:14:33

Realtime Simulation

Automatically Choose Connection Type

Cisco Packet Tracer

File Edit Options View Tools Extensions

Logical Physical x: 1030, y: 542

Time: 00:15:25

PC-PT PC3

Physical Config **Desktop** Programming Attributes

Command Prompt

```
Packet Tracer PC Command Line 1.0
C:\>ping 192.168.10.131

Pinging 192.168.10.131 with 32 bytes of data:

Request timed out.
Reply from 192.168.10.131: bytes=32 time=1ms TTL=127
Reply from 192.168.10.131: bytes=32 time<1ms TTL=127
Reply from 192.168.10.131: bytes=32 time=1ms TTL=127

Ping statistics for 192.168.10.131:
    Packets: Sent = 4, Received = 3, Lost = 1 (25% loss),
    Approximate round trip times in milli-seconds:
        Minimum = 0ms, Maximum = 1ms, Average = 0ms

C:\>
```

☐ Top

07:45:30

Realtime Simulation