

Home

Best / Worst Sellers

BUSIEST DAYS & TIMES

DAYS

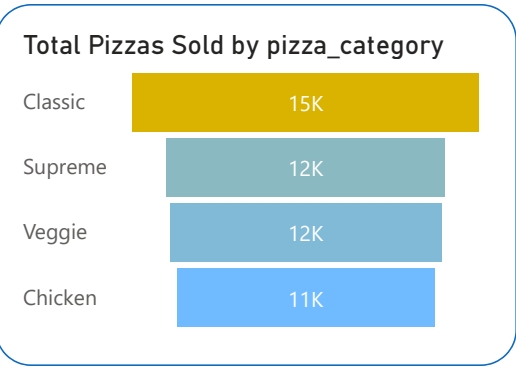
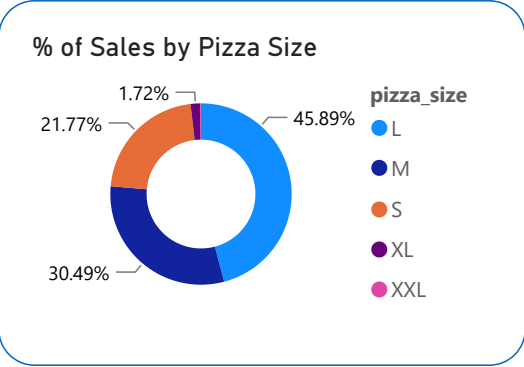
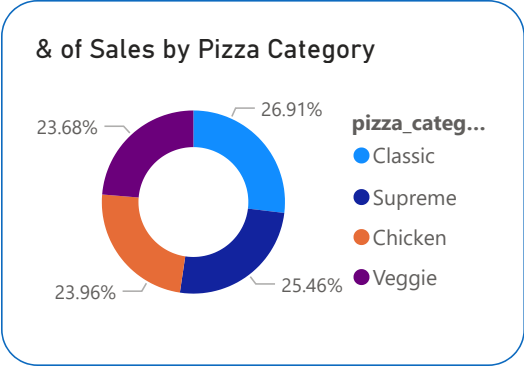
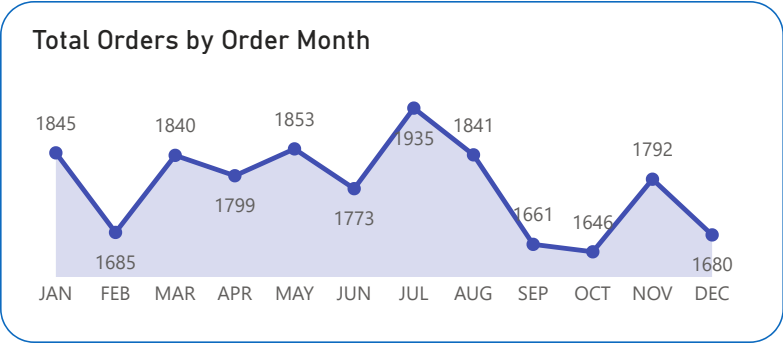
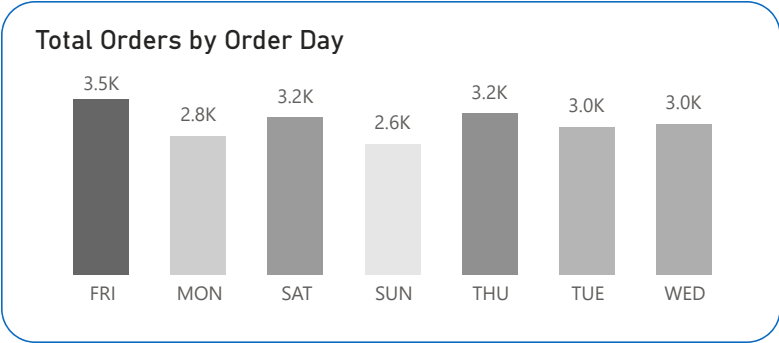
Orders are highest on weekends, Friday / Saturday evenings.

MONTHLY

There are maximum orders from month of July and January

BUSIEST DAYS & TIMES

Total Revenue	Avg Order Value	Total Pizzas Sold	Total Orders	Avg Pizzas Per Order
817.86K	38.31	50K	21K	2.32



PIZZA SALES REPORT

Jan/15 - Dec/15

Pizza Category

All

1/1/2015

12/31/2015



Home

Best / Worst Sellers

BUSIEST DAYS & TIMES

DAYS

Orders are highest on weekends, Friday / Saturday evenings.

MONTHLY

There are maximum orders from month of July and January

BUSIEST DAYS & TIMES

CATEGORY

Classic Category contributes to maximum sales & total orders.

SIZE

Large size pizza contributes to maximum sales

Total Revenue

817.86K

Avg Order Value

38.31

Total Pizzas Sold

50K

Total Orders

21K


Avg Pizzas Per Order

2.32


Top 5 Pizzas by Revenue




Top 5 Pizzas by Quantity



Top 5 Pizzas by Total Orders



Bottom 5 Pizzas by Revenue



Bottom 5 Pizzas by Quantity



Bottom 5 Pizzas by Total Orders

