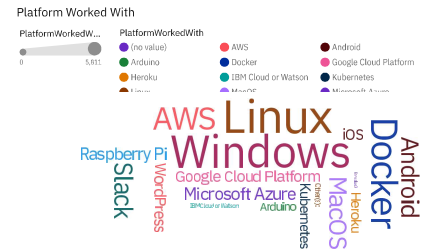
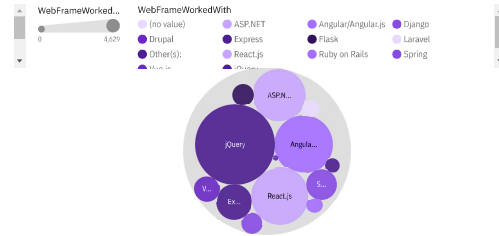


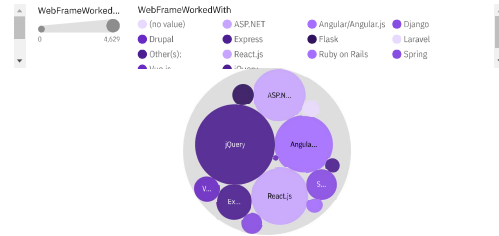
Top 10 Language Worked With



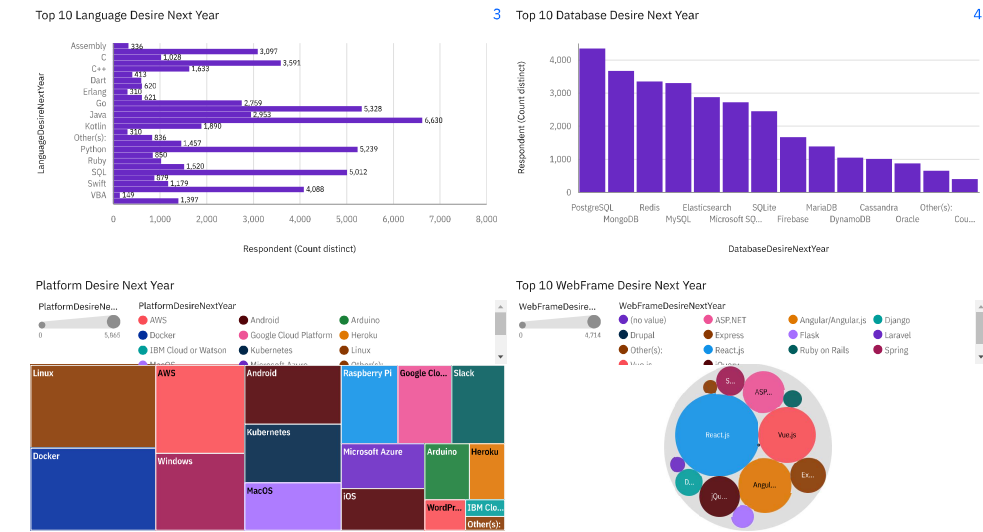
Top 10 WebFrame Worked With



Top 10 WebFrame Worked With

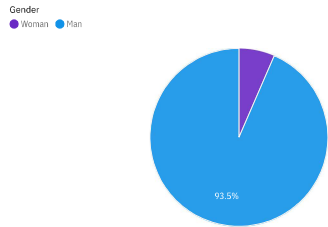


Future Technology Trend

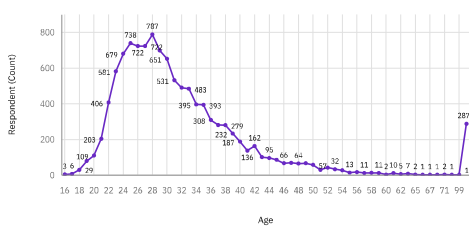


Demographics

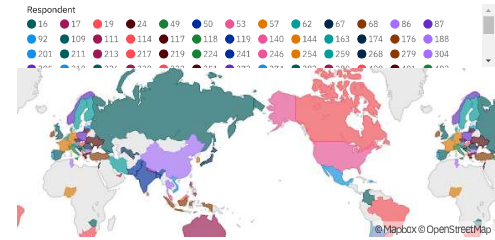
Respondent classified by Gender



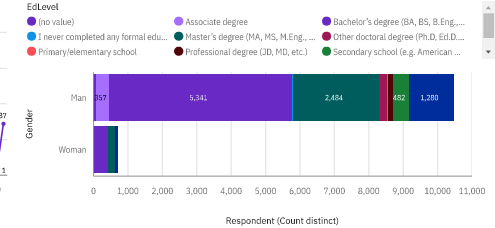
Respondent Count by Age



Respondent Count for Countries



Respondent Count by Gender, classified by Formal Education Level



Filter(s) applied to the visualization(s):

Widget 1

LanguageWorkedWith Excludes: (no value)
Respondent Top 10

Widget 2

DatabaseWorkedWith Excludes: (no value)

Widget 3

LanguageDesireNextYear Excludes: (no value)

Widget 4

DatabaseDesireNextYear Excludes: (no value)

Widget 5

Gender Includes: Man, Woman

Widget 6

Gender Includes: Man, Woman