



Price list 2022

## CONDIZIONI GENERALI DI VENDITA

**VALIDITÀ** Il presente listino annulla e sostituisce ogni altro precedente listino. Trbaldo Srl si riserva la facoltà di effettuare variazioni qualora lo ritenesse necessario, senza alcun preavviso.

**PREZZI** I prezzi riportati si intendono unitari, al pubblico, al netto di IVA e possono essere da noi variati in qualsiasi momento senza alcun preavviso. I prezzi si intendono franco nostro stabilimento.

**ORDINI** Gli ordini dovranno riportare la quantità desiderata, il codice articolo, la finitura del legno e il tipo di rivestimento. I prezzi riportati sono validi per tutte le finiture standard del nostro campionario. Il numero di unità contenute nell'imballo, indicate nel listino, è tassativo. Verranno evasi solo ordini con quantità pari o multiple di quelle indicate. Non si accettano annullamenti di ordine dopo otto giorni dalla data di ricevimento, siano essi trasmessi per posta, fax, e-mail o telefono.

**FINITURE** Si ricorda che, essendo il legno un materiale naturale, possono essere visibili lievi differenze di tonalità fra i vari elementi che compongono il prodotto; inoltre nel caso di prodotti acquistati in tempi diversi, il tempo trascorso, i fattori climatici ed ambientali possono determinare variazioni di colore e/o tonalità. I colori delle stoffe e delle pelli in campionario sono solo indicativi non essendo tecnicamente possibile assicurare costanza di tinta a distanza di tempo e tra i vari lotti. Tali differenze non possono costituire motivo di reclamo e/o resa della merce.

**TESSUTO CLIENTE** Il consumo stoffa indicato a listino si riferisce unicamente a tessuto in altezza 140 cm, tinta unita, senza alcun rapporto, privo di difetti, per ordini minimi di 4 unità. Il rivestimento del cliente deve pervenire alla nostra azienda in porto franco completo di tutte le indicazioni per l'identificazione dello stesso, dell'ordine del modello e della sua finitura. Devono essere chiaramente indicate eventuali tagli particolari da effettuare, direzione delle righe o di eventuali parti decorative. La ditta si riserva la facoltà di confermare di volta in volta le richieste di lavorazioni fuori misura. L'utilizzo di un tessuto in altezza diverso da 140 cm o di un tessuto a tinta non unita è subordinato alla nostra autorizzazione e all'eventuale richiesta di un consumo stoffa superiore a quello indicato a listino. La nostra accettazione del tessuto e della pelle si riferisce solamente alla realizzazione, mai alla sua resistenza nell'uso. Decliniamo ogni responsabilità riguardo a rivestimenti realizzati con materiali forniti dal cliente.

Se necessario, ci riserviamo di modi care il prezzo COM dopo la veri ca del tessuto cliente.

**Avvertenza:** la migrazione dei coloranti di tessuti d'abbigliamento (jeans e altri capi colorati) sui nostri rivestimenti non può essere ritenuta difetto di produzione o qualità ed è pertanto esclusa da qualsiasi garanzia. Trbaldo Srl suggerisce la scelta di colori scuri per le pelli ed ecopelli. Trbaldo Srl non è assolutamente responsabile dei materiali inviati dal cliente, di eventuali difetti e carenze tecniche degli stessi nonché delle possibili reazioni difettose a prodotto tappezzato.

**PUNTALI** Il puntale standard è realizzato in plastica dura o feltrini a seconda dell'articolo; per dettagli sui tipi di puntali optional contattare i nostri uffici. La scelta del tipo di puntale da applicare sulla sedia va comunicata al momento dell'ordine.

**TAGLIO ALTEZZA SGABELLI SU MISURA** E' possibile procedere al taglio a misura delle gambe degli sgabelli in legno con supplemento pari a € 10,00 (prezzo netto).

**IMBALLI** Tutti i prodotti sono imballati in scatole di cartone idonee al trasporto, con all'interno protezioni PE+HD.

**Per l'imballo su pallet verra' addebitato € 10,00 (prezzo netto) cad e per pallet fumigati € 30,00 (prezzo netto).**

**PAGAMENTI** I pagamenti non possono essere sospesi neanche in caso di contestazione. Le merci rimarranno di proprietà della Trbaldo Srl fino al loro completo pagamento. Trbaldo Srl si riserva il diritto di sospendere le consegne in ogni caso di inadempienza, anche parziale, da parte dell'acquirente rispetto ai termini di pagamento pattuiti.

**GARANZIA** Trbaldo Srl garantisce la buona qualità dei prodotti venduti, esenti da difetti relativi a materiali e fabbricazione. La garanzia riguarda la resistenza meccanica e strutturale della seduta; la stabilità della verniciatura e l'esatta corrispondenza nei materiali utilizzati. La validità della garanzia decorre dalla data di consegna delle merci e resta in vigore per 24 mesi alle condizioni di cui alla presente clausola. La garanzia prestata non si estende a quei difetti che siano emersi a causa dell'uso improprio dei prodotti; sono altresì esclusi i difetti nei rivestimenti tessili, da trasporto e da condizioni ambientali non consoni ad un normale utilizzo dei prodotti. All'arrivo della merce il Compratore è tenuto ad esaminare i prodotti. Nessun reclamo per quantità difformi consegnate potrà essere considerato se non contestato immediatamente al vettore ed evidenziato sul Documento di Trasporto rilasciato all'atto di ritiro della merce. Eventuali contestazioni devono essere comunicate per iscritto alla Trbaldo Srl entro 8 giorni dal ricevimento della merce se riguardano difetti palesi o non conformità, od entro 8 giorni dalla loro scoperta se riguardano difetti occulti, purché entro 24 mesi dalla consegna. Il reclamo deve specificare la natura e la gravità del difetto, ed essere corredato da fotografia e che evidenzino il difetto stesso. L'inosservanza delle regole su indicate, così come la mancata consegna della merce, comporterà l'inefficacia della contestazione e la decadenza dalla garanzia. In caso di difetti o non conformità riconosciuti da Trbaldo Srl, quest'ultimo potrà, a sua scelta, riparare la merce, sostituirla o rimborsare una parte del prezzo pagato dal Compratore. In nessun caso l'indennizzo in denaro dovuto al Compratore, potrà superare il rimborso del prezzo pagato per la merce difettosa.

**RESI** Eventuali resi dovranno essere preventivamente autorizzati da Trbaldo Srl. Lo stato di conservazione della merce sarà da noi attentamente verificato al rientro della stessa e, in caso di danni a noi non imputabili, non verrà riconosciuto il valore dei singoli elementi. Qualora per mancanza dell'imballo originale (o imballo atto a preservare l'integrità della merce) la merce risultasse danneggiata ci vedremo costretti nostro malgrado a detrarre dalle spettanze le eventuali spese di riparazione che si rendessero necessarie.

**FORO COMPETENTE** Per ogni controversia sarà competente il Foro di Vicenza.

**DIRITTI DI PROPRIETÀ INDUSTRIALE** Trabà e TrA' outdoor sono marchi registrati. Tutti i modelli ed i prodotti commercializzati da Trabà e TrA' outdoor sono depositati e di proprietà di Trbaldo Srl. Tutti i modelli sono depositati, brevettati ed i diritti di proprietà intellettuale sono detenuti da Trbaldo Srl. Ogni diritto relativo alla produzione e distribuzione dei modelli depositati spetta esclusivamente a Trbaldo Srl o alle persone e/o società dalla stessa autorizzate. Trbaldo Srl adotterà ogni iniziativa ritenuta necessaria o opportuna al fine della tutela dei propri diritti di proprietà intellettuale nei confronti di chiunque produca, distribuisca, utilizzi, importi o esporti, ceda, trasferisca a qualsiasi titolo prodotti coperti da riserva di proprietà intellettuale in favore di Trbaldo Srl senza la preventiva licenza scritta di Trbaldo Srl. Per informazioni contattateci all'indirizzo [info@traba.it](mailto:info@traba.it) o telefonicamente al numero: +39.0445.560300.

# GENERAL TERMS OF SALE

**VALIDITY** This price list cancels and replaces all previous. Trbaldo Srl reserves the right to make any amendments at any time, as necessary, without giving any prior notice.

**PRICES** The prices listed are per unit public prices excluding VAT and can be changed by Trbaldo Srl at any time, without giving any prior notice. All prices are ex-works.

**ORDERS** Orders need to show clearly the quantity required, the item code, the wood or metal finish and the upholstery. Prices shown are for all standard finishes in our sample range. The number of pieces contained per package is invariable as per this list. Orders can only be despatched in the stated package quantities or in multiples thereof. Cancellations cannot be accepted more than 8 days from original order transmission, however they were placed.

**FINISHES** Being wood a natural material, slight differences in finish may be visible on the various components of any individual product, or between finished pieces of a single order. The fabric and leather colours in our swatch are shown only as a guide as it is technically impossible to ensure colour shades 100% over time and in varying batches. Such differences must not constitute the reason for complaints or return of goods.

**CUSTOMER OWN FABRIC** The fabric requirement shown as CS for each item relates solely to 1.4 usable and defect-free metre widths of plain fabric and based on orders of min 4no. pieces. Customer supplied materials must arrive at Trbaldo Srl carriage paid with their identifying description, quantity supplied, and the order number and model for which they are to be used. A suitable and detailed delivery note or fabric order confirmation/invoice must accompany the delivery and materials will not be opened or processed without such documentation. Trbaldo Srl reserves the right to confirm fabric requirements for bespoke jobs as these may arise. The use of a fabric which is not 1.4 usable metres wide or with fancy, owered or striped patterns is dependent on Trbaldo Srl's specific acceptance and on the supply of additional material over the price list stated quantity. Acceptance of customer's own fabric or leather relates only to the making up of the finished product and never to its durability or suitability in use. Trbaldo Srl declines any responsibility relating to upholstery work completed with customer supplied materials. If necessary, we reserved to modify the price COM after check fabric's client.

**Important note:** discolouring of materials supplied by Trbaldo Srl due to contact with users' clothing (jeans or coloured garments) cannot be considered a manufacturing defect or quality flaw and is therefore excluded from any guarantee. Trbaldo Srl suggests the choice of dark colours for leather and faux leather. Trbaldo Srl is in no way responsible for customer supplied materials, any defects and technical problems they may have, nor for any any possible defective reactions to the upholstered product.

**FLOORPADS** The default floorpad type is in rigid plastic or felts depends the article; ask for details of optional floorpad types. The floorpad type needs to be selected and specified on the original order. It is the customer's responsibility to select the most appropriate oorpad type for the flooring where the seating will be installed.

**BARSTOOL LEGS ON MISURE CUT** Wooden barstool legs can be cut down with a surcharge of € 10,00 (net price).

**PACKAGING** All products are packed in carton boxes suitable for transport, with the protection inside in PE + HD.

**For packaging on pallets will be charged euro 10,00 (net price) and for fumigated pallet euro 30,00 (net price).**

**PAYMENTS** Payments cannot be delayed in the case of complaints. Goods remain the property of Trbaldo Srl until their full payment. Trbaldo Srl reserves the right to suspend supply in any case of non-compliance, even if partial, with payment conditions as agreed with the buyer.

**WARRANTY** Trbaldo Srl guarantees the good quality of goods sold, free of any defects or manufacturing faults. The guarantee relates to the mechanical and structural resistance of goods supplied, and to the quality of finishing to the woodwork, and accuracy in the use of materials applied. The guarantee applies from the date of delivery of the goods and lasts 24 months under these stated conditions. The manufacturer's guarantee does not extend to covering improper use of the goods. Similarly excluded are any defects in the fabrics applied, variations in wood stain or lacquer applied, transport damage, and local conditions which do not conform to normal product usage. The Buyer should check all goods upon receipt. No complaint for appearance defects can be considered if it is not discussed with the delivery driver and specially noted on the delivery note given to the transporter when the goods are collected. Any complaints must be communicated in writing to Trbaldo Srl within 8 days of receipt of the goods in cases of obvious defects or wrong item/ nish; or within 8 days of their discovery as long as this falls within the 24 months of delivery. The complaint needs to state clearly the nature and gravity of the defect and be supported by photos which show the defect. Non-compliance with the above rules or the mishandling of the goods will invalidate the complaint and the guarantee will become null and void. In cases of complaints or non-conformity acknowledged by Trbaldo Srl, the latter may, at their choice, repair the goods, replace them, or make a full or partial refund of the price paid by the purchaser. In no case can the reimbursement of money paid to the Purchaser exceed the price paid for the defective goods.

**RETURNS** Any returns need to be expressly authorised by Trbaldo Srl. The condition of the goods will be examined carefully by the factory upon their return and, in the case of damage adjudged not to be Trbaldo's fault, the value of the individual items will not be refunded. If the original packaging materials are not used, or thoroughly adequate alternative packaging materials, resulting in damaged goods, Trbaldo Srl will regrettably be obliged to deduct from any refund the cost of repairs.

**COMPETENT COURT** For every dispute the Court of Vicenza will adjudicate.

**INDUSTRIAL PROPERTY RIGHTS** Trabà and TrA' outdoor is a registered trademarks. All models and products are registered and owned by Trabà and TrA' outdoor. All models are protected by industrial design registration, design patents, copyrights and intellectual property rights. Only Trbaldo Srl and persons or companies authorized by Trbaldo Srl have the exclusive right to product and distribute the protected models and products. Trbaldo Srl will undertake any and all legal initiatives deemed as necessary or useful for the protection of its intellectual property rights, against the manufacturing, offer, use, sale, purchase, import or export of its products without the company's prior written consent. To purchase furniture with the Trbaldo trademark, please only address authorized dealers or distributors of Trbaldo Srl. Please consult us directly by phone on +39.0445.560300 or e-mail us at info@traba.it.

## FINITURE

### LEGNO COLORI ESSENZE

Legno di frassino:  
Frassino laccato RAL 9010  
Frassino sbiancato 01  
Frassino tortora 02  
Frassino mogano 03  
Frassino grigio stagno 04  
Frassino anilina nera 05  
Frassino noce 06

Legno di faggio:  
Faggio sbiancato 25  
Faggio tortora 08  
Faggio mogano 09  
Faggio grigio stagno 10  
Faggio anilina nera 11  
Faggio noce canaletto 12  
Faggio wenge' 26

### COLORI SEDUTE PU

Bianco 04  
Nero 01  
Grigio 02  
Rosso 03  
Blu 07  
Verde limone 05  
Tortora 06  
Verde salvia 08

### LACCATI BASIC

Per i laccati BASIC inseriti nella nostra collezione la maggiorazione è di € 20,00 di listino sedia o sgabello.

Bianco RAL 9010  
Sabbia RAL 7044  
Nero RAL 9011  
Tortora RAL 7006  
Grigio RAL 7010  
Testa di moro RAL 8019  
Verde oliva RAL 6003  
Verde patina RAL 6000  
Azzurro mare RAL 6034  
Verde salvia RAL 6013

Blu RAL 5005  
Fucsia NCS S 2060 R10B  
Rosso RAL 3020  
Orange Pearl 8029  
Rosa NCS S 2030-Y80R  
Giallo RAL 1032  
Blu RAL 5013  
Verde pallido RAL 6011

Per tutti gli altri laccati all'interno della gamma RAL e NCS, tinte a campione o aniline, supplemento di € 30,00 di listino per sedia o sgabello.

### METALLO

Colori standard senza costi supplementari:

Bianco RAL 9016  
Nero RAL 9005

Rosso Bordeaux RAL 3004  
Tortora RAL 7006

Antracite - Piombo  
Marrone - Bronzo

Colori speciali con supplemento di € 30,00 sul prezzo di listino:

Grigio Chiaro RAL 7035  
Fucsia NCS S 2060 R10B  
Arancio Perla RAL 8029 -YW2781  
Blu RAL 6034

Argento RAL 9006  
Rosa RAL 3015  
Blu RAL 5005  
Verde-Grigio 0760

Grigio traffico RAL 7042  
Rosa NCS S 2030 - Y80R  
Avio Blu RAL 5024  
Verde Salvia SX 360I

Grigio traffico RAL 7043  
Rosso mattone 0542  
Blu pastello NCS S 5020 R90RB  
Verde Scuro SX A02I

Giallo RAL 1032  
Rosso RAL 3020  
Blu Cobalto RAL 5013  
Ottone YY217E

Per tutti gli altri colori RAL o NCS chiedere offerta; possono cambiare in base alla quantità e al colore.

### RIVESTIMENTI

Tutti i nostri prodotti possono essere realizzati con rivestimenti suddivisi nelle seguenti categorie salvo diverse indicazioni su ogni singolo prodotto:

#### CATEGORIA C

- ✂ JET - Fidivi (100% trevira)
- ✂ FOX - Fidivi (100% trevira)
- ✂ INCAS - Fidivi (100% trevira)
- ✂ SKILL - Flukso ( 69% PVC - 20% PES -10% Cotone - 1% PU)
- ✂ ALCE - Mam (30% Cotone - 1% PU - 69% PVC)
- ✂ TIME - Mam (10% Cotone - 20% PES - 1% PU - 69% PVC)
- ✂ PLATINUM - Flukso (82% PVC - 18% PES)
- ✂ ERA - Camira (100% poliestere)
- ✂ BREAK - GS Flukso (100% acrilico)
- ✂ SECRET - Flukso (76% PVC - 2% PU - 22% PES)
- ✂ SISMACCHIA - Mam (50% Cotone - 40% PL - 10% PC)

#### CATEGORIA D

- ✂ VEGA VELVET - Glamour (100% poliestere)
- ✂ ASPECT - Camira (75% Trevira CS - 25% poliestere)
- ✂ XTREME - Camira (100% Poliestere riciclato)
- ✂ MANHATTAN - Camira (100% poliestere)
- ✂ Main Line Plus - Camira (67% lana - 20% Ritardante Fiamma- 13% viscosa)
- ✂ Main Line Flax - Camira (70% lana - 30% Flax)
- ✂ ONE - Fividi (100% Poliestere riciclato)
- ✂ PANAMA - Agora (100% Solution Dyed Acrylic)

#### CATEGORIA E

- ✂ SYNERGY - Camira (95% lana - 5% PL)
- ✂ TRACK - Camira (100% Trevira CS)
- ✂ BLAZER - Camira (100% lana)
- ✂ DAYTONA - Home Decor (100% Trevira)
- ✂ NAP - Rubelli (68% PL Ritardante Fiamma, 32% PL FR)
- ✂ FIFTYSHADES - Rubelli (100% PL Ritardante Fiamma)
- ✂ FABTHIRTY - Rubelli (100% PL Ritardante Fiamma)
- ✂ IRIS - Reviva (100% PL Riciclato)

#### CATEGORIA PELLE/ CUOIO

- ✂ Pelle soft - Panama DANI
- ✂ Pelle soft, stampa Madras - Box Land DANI
- ✂ INDIVIDUO - Camira (95% lana, 5% PL)
- ✂ CUOIO
- ✂ AMBIENCE Velvet Flukso (100% acrilico)

#### LUXURY

- ✂ Pelle soft - Florida Dani
- ✂ Nabuk - Venere Dani
- ✂ Pelle acquario Dani
- ✂ Pelle Dani Vintage anilina
- ✂ CAMPUS - Alessandro Bini (51% PL Trevira CS, 49% PL)



ecosostenibile



da materiali  
riciclati



IMO  
Certified



GREENGUARD  
Certified



outdoor



antimacchia



ingnifugo

# FINISHES

## WOOD COLORS AND FINISHES

Ash wood:	Beech wood:
Lacquered ash RAL 9010	Bleached beech 25
Bleached ash 01	Tortora beech 08
Tortora ash 02	Mahogany beech 09
Mahogany ash 03	Grey pond beech 10
Grey pond ash 04	Black aniline beech 11
Black aniline ash 05	Canalotto walnut beech 12
Walnut ash 06	Wenge' beech 26

## PU SEAT COLORS

White 04
Black 01
Grey 02
Red 03
Blue 07
Green lemon 05
Taupe 06
Sage green 08

## BASIC LAQUERED

For the BASIC lacquered finishes included in our collection surcharge of € 20,00 on price list per chair or stool.

White RAL 9010	Blue RAL 5005
Sand RAL 7044	Fucsia NCS S 2060 R10B
Black RAL 9011	Red RAL 3020
Taupe RAL 7006	Orange Pearl 8029
Grey RAL 7010	Rose NCS S 2030-Y80R
Dark brown RAL 8019	Yellow RAL 1032
Olive green RAL 6003	Blue RAL 5013
Patina green RAL 6000	Pale green RAL 6011
Blue sea RAL 6034	
Sage green RAL 6013	

For all other lacquers within the RAL and NCS range, sample or aniline colours, surcharge of € 30,00 on price list per chair or stool.

## METAL

Standard colors without additional costs:

White RAL 9016	Red Bordeaux RAL 3004	Anthracite - Lead
Black RAL 9005	Taupe RAL 7006	Brown - Bronze

Special colours with surcharge of € 30,00 on price list:



















Light grey RAL 7035	Silver RAL 9006	Traffic grey RAL 7042	Traffic grey RAL 7043	Yellow RAL 1032
Fucsia NCS S 2060 R10B	Rose RAL 3015	Rose NCS S 2030 - Y80R	Brick red 0542	Red RAL 3020
Orange Pearl RAL 8029 -YW2781	Blue RAL 5005	Avio Blue RAL 5024	Pastel blue NCS S 5020 R90RB	Cobalt blue RAL 5013
Blue RAL 6034	Green-Grey 0760	Sage green SX 360I	Dark green SX A02I	Brass YY217E

For all other RAL or NCS colours please ask offer; they can change according the quantity and colour.
















## COVERINGS

All our products can be made with fabrics divided into the following categories unless stated otherwise for each individual item:

















### CATEGORY C

-  JET - Fidivi (100% trevira)
-  FOX - Fidivi (100% trevira)
-  INCAS - Fidivi (100% trevira)
-   SKILL - Flukso ( 69% PVC - 20% PES -10% Cotton - 1% PU)
-   ALCE - Mam (30% Cotton - 1% PU - 69% PVC)
-   TIME - Mam (10% Cotton - 20% PES - 1% pu - 69% PVC)
-   PLATINUM - Flukso (82% PVC - 18% PES)
-  ERA - Camira (100% polyester)
-   BREAK - GS Flukso (100% acrylic)
-   SECRET - Flukso (76% PVC - 2% PU - 22% PES)
-   SISMACCHIA - Mam (50% Cotton - 40% PL - 10% PC)






### CATEGORY D

-  VEGA VELVET - Glamour (100% polyester)
-   ASPECT - Camira (75% Trevira CS - 25% polyester)
-   XTREME - Camira (100% recycled polyester)
-   MANHATTAN - Camira (100% polyester)
-   Main Line Plus - Camira (67% wool - 20% Flame retard - 13% viscosa)
-   Main Line Flax - Camira (70% wool - 30% Flax)
-   ONE - Fividi (100% recycled polyester)
-   PANAMA - Agora (100% Solution Dyed Acrylic)

### CATEGORY E

-  SYNERGY - Camira (95% wool - 5% pl)
-  TRACK - Camira (100% Trevira CS)
-  BLAZER - Camira (100% wool)
-  DAYTONA - Home Decor (100% Trevira)
-    NAP - Rubelli (68% PL flame retardant, 32% PL FR)
-    FIFTYSHADES - Rubelli (100% PL flame retardant)
-    FABTHIRTY - Rubelli (100% PL flame retardant)
-    IRIS- Reviva (100% recycled polyester)

### CATEGORY LEATHER/THICK LEATHER

- Soft leather - Panama DANI
- Soft leather, Madras print - Box Land DANI
-  INDIVIDUO - Camira (95% wool, 5% PL)
-  THICK LEATHER
-   AMBIENCE Velvet Flukso (100% acrylic)
- LUXURY**
- Soft leather - Florida Dani
- Nabuk - Venere Dani
- Leather acquario Dani
- Leather Dani Vintage aniline
-  CAMPUS - Alessandro Bini (51% PL Trevira CS, 49% PL)



eco-friendly



from recycled  
materials



IMO  
Certified



GREENGUARD  
Certified




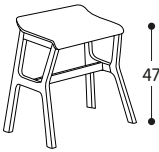

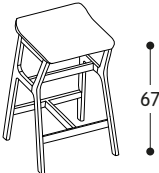



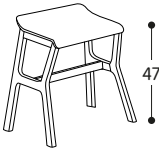
outdoor


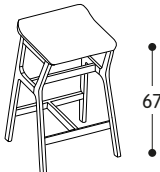



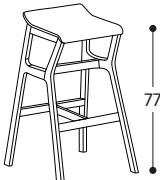
anti-stain





fire resistant



Descrizione Description	Legno/Metallo Wood/Metal	Cat. C	Cat. D	Cat. E	Cat. F Pelle / Cuoio Leather / Thick leather	Luxury	Tessuto Cliente Customer's Fabric	Imballaggio Packaging
<b>0010-H47</b> <b>NHINO STOOL</b> design Emilio Nanni h 47 w 44 d 36 sh 47								 H 50 cm W 45 cm D 45 cm  Units/Box 1  Lordo/Gross 5 kg  mc 0,10
Faggio sedile legno Beech wooden seat  47	335							
<b>0011-H67</b> <b>NHINO STOOL</b> design Emilio Nanni h 67 w 44 d 43 sh 67								 H 70 cm W 45 cm D 45 cm  Units/Box 1  Lordo/Gross 5,5 kg  mc 0,14
Faggio sedile legno Beech wooden seat  67	377							
<b>0012-H77</b> <b>NHINO STOOL</b> design Emilio Nanni h 77 w 44 d 47 sh 77								 H 80 cm W 45 cm D 45 cm  Units/Box 1  Lordo/Gross 6 kg  mc 0,16
Faggio sedile legno Beech wooden seat  77	399							
<b>0013-H47-IMB</b> <b>NHINO STOOL</b> design Emilio Nanni h 47 w 44 d 36 sh 47 Fabric quantity 60 x 60 cm								 H 50 cm W 45 cm D 45 cm  Units/Box 1  Lordo/Gross 5 kg  mc 0,10
Faggio sedile imbottito Beech with padded seat  47	373	385	400	409	437	357		



Descrizione Description	Legno/Metallo Wood/Metal	Cat. C	Cat. D	Cat. E	Cat. F Pelle / Cuoio Leather / Thick leather	Luxury	Tessuto Cliente Customer's Fabric	Imballaggio Packaging
<b>0014-H67-IMB</b> <b>NHINO STOOL</b> design Emilio Nanni h 67 w 44 d 43 sh 67 Fabric quantity 60 x 60 cm								
 Faggio sedile imbottito Beech with padded seat		395	409	424	433	461	380	H 70 cm W 45 cm D 45 cm  Units/Box 1  Lordo/Gross 5,5 kg  mc 0,14

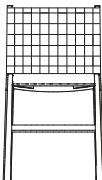

<b>0015-H77-IMB</b> <b>NHINO STOOL</b> design Emilio Nanni h 77 w 44 d 47 sh 77 Fabric quantity 60 x 60 cm								
 Faggio sedile imbottito Beech with padded seat		419	433	448	457	485	405	H 80 cm W 45 cm D 45 cm  Units/Box 1  Lordo/Gross 6 kg  mc 0,16

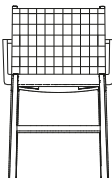

<b>0020-LE</b> <b>JULIE</b> design Emilio Nanni h 77 w 43 d 47 sh 47								
 Faggio sedile legno Beech wooden seat	333							H 96 cm W 46 cm D 66 cm  Units/Box 2  Lordo/Gross 12 kg  mc 0,29

<b>0020-LE-AR</b> <b>JULIE</b> design Emilio Nanni h 77 w 53 d 47 sh 47								
 Faggio sedile legno con braccioli Beech wooden seat and armrests	480							H 80 cm W 60 cm D 50 cm  Units/Box 1  Lordo/Gross 10 kg  mc 0,24

Descrizione Description	Legno/Metallo Wood/Metal	Cat. C	Cat. D	Cat. E	Cat. F Pelle / Cuoio Leather / Thick leather	Luxury	Tessuto Cliente Customer's Fabric	Imballaggio Packaging
<b>0021-IMB</b> <b>JULIE</b> design Emilio Nanni h 77 w 43 d 47 sh 47 Fabric quantity 60 x 60 cm								
	Faggio sedile imbottito Beech with padded seat	391	408	426	439	476	377	 H 96 cm W 46 cm D 66 cm Units/Box 2 Lordo/Gross 12 kg mc 0,29

<b>0021-IMB-AR</b> <b>JULIE</b> design Emilio Nanni h 77 w 53 d 47 sh 47 Fabric quantity 60 x 60 cm								
	Faggio sedile imbottito con braccioli Beech with padded seat and armrests	546	560	578	590	620	527	 H 80 cm W 60 cm D 50 cm Units/Box 1 Lordo/Gross 10 kg mc 0,24

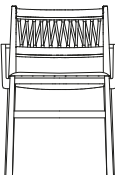

<b>0022-CU-LE</b> <b>JULIE</b> design Emilio Nanni h 77 w 43 d 47 sh 47								
	Faggio con schienale intreccio di cuoio e sedile in legno con cuoio applicato Beech with backrest rest in interwoven thick leather and wooden seat, covered with thick leather				710			 H 96 cm W 46 cm D 66 cm Units/Box 2 Lordo/Gross 12 kg mc 0,29

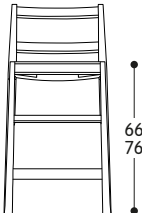

<b>0022-CU-LE-AR</b> <b>JULIE</b> design Emilio Nanni h 77 w 53 d 47 sh 47								
	Faggio con schienale intreccio di cuoio e sedile in legno con cuoio applicato, con braccioli Beech with backrest rest in interwoven thick leather and wooden seat, covered with thick leather, with armrests				856			 H 80 cm W 60 cm D 50 cm Units/Box 1 Lordo/Gross 10 kg mc 0,24

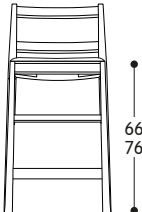




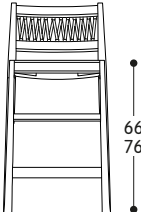

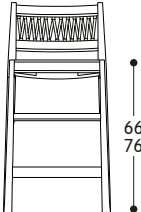

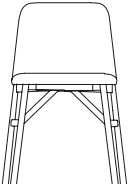

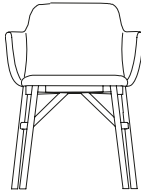
Descrizione Description	Legno/Metallo Wood/Metal	Cat. C	Cat. D	Cat. E	Cat. F Pelle / Cuoio Leather / Thick leather	Luxury	Tessuto Cliente Customer's Fabric	Imballaggio Packaging
<b>0023-CU</b> <b>JULIE</b> design Emilio Nanni h 77 w 43 d 47 sh 47								 H 96 cm W 46 cm D 66 cm  Units/Box 2  Lordo/Gross 12 kg  mc 0,29
 Faggio con sedile e schienale intrecciato in cuoio Beech with seat and backrest rest in woven thick leather					724			
<b>0023-CU-AR</b> <b>JULIE</b> design Emilio Nanni h 77 w 53 d 47 sh 47								 H 80 cm W 60 cm D 50 cm  Units/Box 1  Lordo/Gross 10 kg  mc 0,24
 Faggio con sedile e schienale intrecciato in cuoio con braccioli Beech with seat and backrest rest in woven thick leather with armrests					871			
<b>0024-IN</b> <b>JULIE</b> design Emilio Nanni h 77 w 43 d 47 sh 47								 H 96 cm W 46 cm D 66 cm  Units/Box 2  Lordo/Gross 12 kg  mc 0,29
 Faggio con sedile legno e schienale con intreccio in corda colorata Beech with wood seat and backrest rest in color rope				444				
<b>0024-IN-AR</b> <b>JULIE</b> design Emilio Nanni h 77 w 53 d 47 sh 47								 H 80 cm W 60 cm D 50 cm  Units/Box 1  Lordo/Gross 10 kg  mc 0,24
 Faggio con sedile legno e schienale con intreccio in corda colorata con braccioli Beech with wood seat and backrest rest in color rope with armrests				583				



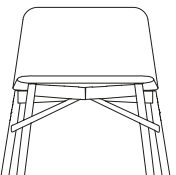
Descrizione Description	Legno/Metallo Wood/Metal	Cat. C	Cat. D	Cat. E	Cat. F Pelle / Cuoio Leather / Thick leather	Luxury	Tessuto Cliente Customer's Fabric	Imballaggio Packaging
<b>0025-IN-IMB</b> <b>JULIE</b> design Emilio Nanni h 77 w 43 d 47 sh 47 Fabric quantity 60 x 60 cm								
	Faggio con sedile imbottito e schienale con intreccio in corda colorata Beech with padded seat and backrest rest in color rope	488	504	529	540	573	466	
								H 96 cm W 46 cm D 66 cm
								Units/Box 2
								Lordo/Gross 12 kg  mc 0,29




<b>0025-IN-IMB-AR</b> <b>JULIE</b> design Emilio Nanni h 77 w 53 d 47 sh 47 Fabric quantity 60 x 60 cm								
	Faggio con sedile imbottito e schienale con intreccio in corda colorata con braccioli Beech with padded seat and backrest rest in color rope with armrests	664	679	695	708	738	647	
								H 80 cm W 60 cm D 50 cm
								Units/Box 1
								Lordo/Gross 10 kg  mc 0,24


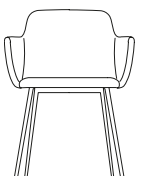
<b>0026-LE</b> <b>JULIE STOOL</b> design Emilio Nanni h 90/100 w 41 d 42 sh 66/76								
	Faggio sedile legno Beech wooden seat	410						
								H 102 cm W 47 cm D 55 cm
								Units/Box 1
								Lordo/Gross 8 kg  mc 0,26


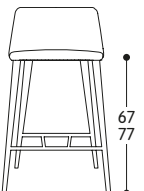
<b>0027-IMB</b> <b>JULIE STOOL</b> design Emilio Nanni h 90/100 w 41 d 42 sh 66/76 Fabric quantity 60 x 60 cm								
	Faggio sedile imbottito Beech with padded seat	470	485	509	549	573	452	
								H 102 cm W 47 cm D 55 cm
								Units/Box 1
								Lordo/Gross 8 kg  mc 0,26





Descrizione Description	Legno/Metallo Wood/Metal	Cat. C	Cat. D	Cat. E	Cat. F Pelle / Cuoio Leather / Thick leather	Luxury	Tessuto Cliente Customer's Fabric	Imballaggio Packaging
<hr/>								
<b>0028-IN</b> <b>JULIE STOOL</b> design Emilio Nanni h 90/100 w 41 d 42 sh 66/76								 H 102 cm W 47 cm D 55 cm Units/Box 1 Lordo/Gross 8 kg mc 0,26
 <p>Faggio con sedile legno e schienale con intreccio in corda colorata Beech with wood seat and backrest rest in color rope</p>	508							
<hr/>								
<b>0029-IN-IMB</b> <b>JULIE STOOL</b> design Emilio Nanni h 90/100 w 41 d 42 sh 66/76 Fabric quantity 60 x 60 cm								 H 102 cm W 47 cm D 55 cm Units/Box 1 Lordo/Gross 8 kg mc 0,26
 <p>Faggio sedile imbottito e schienale con intreccio in corda colorata Beech with padded seat and backrest rest in color rope</p>	593	609	633	663	678	583		
<hr/>								
<b>0030-LE</b> <b>BARDOT</b> design Emilio Nanni h 78 w 46,5 d 54 sh 47 Fabric quantity 80 x 140 cm								 H 98 cm W 51 cm D 68 cm Units/Box 2 Lordo/Gross 12 kg mc 0,34
 <p>Base in faggio, scocca imbottita Beech base with padded shell</p>	448	477	516	543	613	397		
<hr/>								
<b>0037-LE-CB-UPH</b> <b>BARDOT</b> design Emilio Nanni h 78 w 57 d 54 sh 47 Fabric quantity 120 x 140 cm								 H 80 cm W 60 cm D 55 cm Units/Box 1 Lordo/Gross 9 kg mc 0,26
 <p>Base in faggio, scocca e bracciolo imbottiti Beech base with padded shell and armrests</p>	784	833	893	938	1045	719		





Descrizione Description	Legno/Metallo Wood/Metal	Cat. C	Cat. D	Cat. E	Cat. F Pelle / Cuoio Leather / Thick leather	Luxury	Tessuto Cliente Customer's Fabric	Imballaggio Packaging
<b>0038-LE-LOUNGE</b> <b>BARDOT</b> design Emilio Nanni h 69 w 55 d 60 sh 40 Fabric quantity 120 x 140 cm	 1IM							 H 76 cm W 65 cm D 70 cm Units/Box 1 Lordo/Gross 11 kg mc 0,35
 <p>Base in faggio, scocca imbottita Beech base with padded shell</p>		679	734	795	845	957	614	





<b>0031-MET</b> <b>BARDOT MET</b> design Emilio Nanni h 77 w 45 d 54 sh 47 Fabric quantity 80 x 140 cm	 1IM							 H 85 cm W 56 cm D 70 cm Units/Box 2 Lordo/Gross 14 kg mc 0,33
 <p>Struttura in metallo verniciato con gamba conica, scocca imbottita Painted metal frame with conic legs, padded shell</p>		442	477	512	553	613	397	





<b>0031-MET-CB-UPH</b> <b>BARDOT MET</b> design Emilio Nanni h 78 w 57 d 54 sh 47 Fabric quantity 120 x 140 cm	 1IM							 H 89 cm W 55 cm D 55 cm Units/Box 1 Lordo/Gross 9 kg mc 0,27
 <p>Struttura in metallo verniciato con gamba conica, scocca e braccioli imbottiti Painted metal frame with conic legs, padded shell and armrests</p>		741	791	850	894	1001	675	

<b>0032-MET</b> <b>BARDOT MET STOOL</b> design Emilio Nanni h 86/96 w 42 d 49 sh 67/77 Fabric quantity 70 x 140 cm	 1IM							 H 88/98 cm W 56 cm D 48 cm Units/Box 1 Lordo/Gross 8 kg mc 0,22
 <p>Struttura in metallo verniciato con gamba conica, scocca imbottita Painted metal frame with conic legs, padded shell</p>		490	521	562	592	663	453	



Descrizione Description	Legno/Metallo Wood/Metal	Cat. C	Cat. D	Cat. E	Cat. F Pelle / Cuoio Leather / Thick leather	Luxury	Tessuto Cliente Customer's Fabric	Imballaggio Packaging
<b>0033-MET-TU</b> <b>BARDOT MET</b> design Emilio Nanni h 78 w 41 d 54 sh 47 Fabric quantity 80 x 140 cm								 H 98 cm W 51 cm D 68 cm Units/Box 2 Lordo/Gross 15 kg mc 0,34
 <p>Struttura in metallo verniciato con gamba tubolare, scocca imbottita Painted metal frame with tubular legs, padded shell</p>		378	410	446	480	546	342	
 <p>Struttura in metallo con gamba tubolare in cromo lucido, cromo nero lucido, ottone lucido, scocca imbottita Metal frame with tubular legs chrome shiny, chrome black shiny, brass shiny, padded shell</p>		442	472	507	534	598	405	
Per finiture: rame lucido o opaco, oro lucido o opaco, oro champagne lucido o opaco, ottone opaco, cromo nero opaco, cromo satinato, richiedere offerta For finishes: copper shiny or mat, gold shiny or mat, gold champagne shiny or mat, brass mat, chrome black mat, chrome satin, request offer								

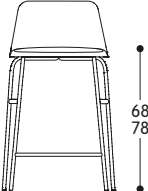
<b>0034-MET-TU-CB</b> <b>BARDOT MET</b> design Emilio Nanni h 78 w 53 d 54 sh 47 Fabric quantity 80 x 140 cm								 H 89 cm W 55 cm D 55 cm Units/Box 1 Lordo/Gross 9 kg mc 0,27
 <p>Struttura in metallo verniciato con gamba e braccioli tubolari, scocca imbottita Painted metal frame with tubular legs and armrests, padded shell</p>		441	472	510	537	605	402	
 <p>Struttura in metallo verniciato con gamba e braccioli tubolari, in cromo lucido, cromo nero lucido, ottone lucido, scocca imbottita Painted metal frame with tubular legs and armrests in chrome shiny, chrome black shiny, brass shiny, padded shell</p>		526	556	590	616	680	486	
Per finiture: rame lucido o opaco, oro lucido o opaco, oro champagne lucido o opaco, ottone opaco, cromo nero opaco, cromo satinato, richiedere offerta For finishes: copper shiny or mat, gold shiny or mat, gold champagne shiny or mat, brass mat, chrome black mat, chrome satin, request offer								

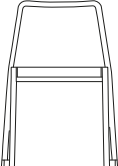

<b>0034-MET-TU-CB-UPH</b> <b>BARDOT MET</b> design Emilio Nanni h 78 w 57 d 54 sh 47 Fabric quantity 120 x 140 cm								 H 89 cm W 55 cm D 55 cm Units/Box 1 Lordo/Gross 8,5 kg mc 0,27
 <p>Struttura tubolare in metallo verniciato, scocca e braccioli imbottiti Tubular painted metal frame padded shell and armrests</p>		706	755	814	857	967	639	
 <p>Struttura tubolare in metallo cromo lucido, cromo nero lucido, ottone lucido, braccioli e scocca imbottiti Tubular metal frame chrome shiny, chrome black shiny, brass shiny with padded shell and armrests</p>		749	795	853	894	998	686	
Per finiture: rame lucido o opaco, oro lucido o opaco, oro champagne lucido o opaco, ottone opaco, cromo nero opaco, cromo satinato, richiedere offerta For finishes: copper shiny or mat, gold shiny or mat, gold champagne shiny or mat, brass mat, chrome black mat, chrome satin, request offer								

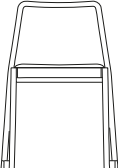

<b>0035-MET-TU</b> <b>BARDOT MET LOUNGE</b> design Emilio Nanni h 69 w 56 d 60 sh 42 Fabric quantity 120 x 140 cm								 H 76 cm W 65 cm D 70 cm Units/Box 1 Lordo/Gross 12 kg mc 0,35
 <p>Struttura tubolare in metallo verniciato, scocca imbottita Tubular painted metal frame, padded shell</p>		551	601	664	712	839	483	
 <p>Struttura tubolare in metallo cromo lucido, cromo nero lucido, ottone lucido, scocca imbottita Tubular metal frame chrome shiny, chrome black shiny, brass shiny, padded shell</p>		603	650	706	749	854	541	
Per finiture: rame lucido o opaco, oro lucido o opaco, oro champagne lucido o opaco, ottone opaco, cromo nero opaco, cromo satinato, richiedere offerta For finishes: copper shiny or mat, gold shiny or mat, gold champagne shiny or mat, brass mat, chrome black mat, chrome satin, request offer								


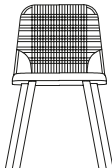
Per finiture e varianti colori vedi pagina 4 del listino / For finishing or colors please consulting page 5 price list



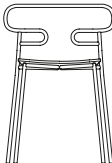
Descrizione Description	Legno/Metallo Wood/Metal	Cat. C	Cat. D	Cat. E	Cat. F Pelle / Cuoio Leather / Thick leather	Luxury	Tessuto Cliente Customer's Fabric	Imballaggio Packaging
<b>0035-MET-TU-CB</b>								
<b>BARDOT MET LOUNGE</b> design Emilio Nanni								
h 69 w 56 d 60 sh 42								
Fabric quantity 120 x 140 cm								
	Struttura tubolare in metallo verniciato con braccioli, scocca imbottita Tubular painted metal frame with armrests, padded shell	618	669	729	736	882	556	 H 76 cm W 65 cm D 70 cm Units/Box 1
	Struttura tubolare in metallo con braccioli cromo lucido, cromo nero lucido, ottone lucido, scocca imbottiti Tubular metal frame with armrests in chrome shiny, chrome black shiny, brass shiny with padded shell	702	749	805	849	953	641	Lordo/Gross 13 kg  mc 0,35
Per finiture: rame lucido o opaco, oro lucido o opaco, oro champagne lucido o opaco, ottone opaco, cromo nero opaco, cromo satinato, richiedere offerta For finishes: copper shiny or mat, gold shiny or mat, gold champagne shiny or mat, brass mat, chrome black mat, chrome satin, request offer								




<b>0036-MET-TU</b>								
<b>BARDOT MET STOOL</b> design Emilio Nanni								
h 86/96 w 47 d 49 sh 68/78								
Fabric quantity 70 x 140 cm								
	Struttura tubolare in metallo verniciato, scocca imbottita Painted metal frame, padded shell	415	443	481	508	571	382	 H 88/98 cm W 56 cm D 48 cm Units/Box 1
	Struttura tubolare in metallo cromo lucido, cromo nero lucido, ottone lucido, scocca imbottita Metal frame chrome shiny, chrome black shiny, brass shiny, padded shell	492	520	556	581	641	460	Lordo/Gross 9 kg  mc 0,22
Per finiture: rame lucido o opaco, oro lucido o opaco, oro champagne lucido o opaco, ottone opaco, cromo nero opaco, cromo satinato, richiedere offerta For finishes: copper shiny or mat, gold shiny or mat, gold champagne shiny or mat, brass mat, chrome black mat, chrome satin, request offer								



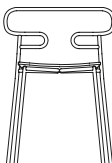
<b>0040-LE</b>								
<b>ROXANNE</b> design Emilio Nanni								
h 76 w 51 d 49 sh 46,5								
<b>Impilabile/Stackable</b>								
	Faggio sedile legno Beech wooden seat	4	459					 H 85 cm W 56 cm D 70 cm Units/Box 2
								Lordo/Gross 14,5 kg  mc 0,33






<b>0041-IMB</b>								
<b>ROXANNE</b> design Emilio Nanni								
h 76 w 51 d 49 sh 46,5								
Fabric quantity 70 x 140 cm								
<b>Impilabile/Stackable</b>								
	Faggio sedile imbottito Beech with padded seat	4						 H 85 cm W 56 cm D 70 cm Units/Box 2
								Lordo/Gross 14,5 kg  mc 0,33






Descrizione Description	Legno/Metallo Wood/Metal	Cat. C	Cat. D	Cat. E	Cat. F Pelle / Cuoio Leather / Thick leather	Luxury	Tessuto Cliente Customer's Fabric	Imballaggio Packaging	
0043-LE <b>JACKIE</b> design Emilio Nanni h 80 w 44,5 d 47 sh 47									
	Base in frassino e schienale in metallo intrecciato in corda colorata Ash wood base and backrest rest in metal covered in color rope	647							
								H 98 cm W 51 cm D 68 cm	
								Units/Box 2	
								Lordo/Gross 16 kg	
								mc 0,34	






0047-MET											
GENOA design Cesare EHR											
h 73 w 42 d 51 sh 47											
Impilabile/Stackable											
											
				4							
						293				H 88 cm W 55 cm D 63 cm	
				Struttura in metallo verniciato, sedile in frassino Painted metal frame, ash seat						Units/Box 4	
						369				Lordo/Gross 24 kg	
				Struttura in metallo cromo lucido, cromo nero lucido, ottone lucido, sedile in frassino Metal frame chrome shiny, chrome black shiny, brass shiny, ash seat						mc 0,30	
Per finiture: rame lucido o opaco, oro lucido o opaco, oro champagne lucido o opaco, ottone opaco, cromo nero opaco, cromo satinato, richiedere offerta											
For finishes: copper shiny or mat, gold shiny or mat, gold champagne shiny or mat, brass mat, chrome black mat, chrome satin, request offer											






0047-MET-IM										
GENOA design Cesare EHR										
h 73 w 42 d 51 sh 47										
Fabric quantity 60 x 60 cm									H 88 cm	
Impilabile/Stackable									W 55 cm	
	 4	Struttura in metallo verniciato, sedile imbottito	331	343	356	369	399	312	D 63 cm	
		Painted metal frame, padded seat								
		Struttura in metallo in cromo lucido, cromo nero lucido, ottone lucido, sedile imbottito	396	408	417	428	452	380	Units/Box	
		Metal frame in chrome shiny, chrome black shiny, brass shiny and padded seat							4	
									Lordo/Gross	
									24 kg	
									mc 0,30	
Per finiture: rame lucido o opaco, oro lucido o opaco, oro champagne lucido o opaco, ottone opaco, cromo nero opaco, cromo satinato, richiedere offerta										
For finishes: copper shiny or mat, gold shiny or mat, gold champagne shiny or mat, brass mat, chrome black mat, chrome satin, request offer										

0047-MET-PU <b>GENOA</b> design Cesare EHR h 73 w 42 d 51 sh 47 <b>INDOOR / OUTDOOR</b> <b>Impilabile/Stackable</b>		 4		<b>Sedile PU</b> <b>PU Seat</b>			
	Struttura in metallo verniciato, sedile in poliuretano integrale Painted metal frame, integral polyurethane seat		306		H 88 cm W 55 cm D 63 cm		
	-OUTDOOR- Struttura in metallo verniciato, sedile in poliuretano integrale -OUTDOOR- Painted metal frame, integral polyurethane seat		343		Units/Box 4		
					Lordo/Gross 24 kg		
					mc 0,30		

Descrizione Description	Legno/Metallo Wood/Metal	Cat. C	Cat. D	Cat. E	Cat. F Pelle / Cuoio Leather / Thick leather	Luxury	Tessuto Cliente Customer's Fabric	Imballaggio Packaging
<b>0047-MET-CROSS</b>								
<b>GENOA</b> design Cesare EHR								
h 73 w 42 d 51 sh 47								
<b>Impilabile/Stackable</b>								
								
		Struttura in metallo verniciato, sedile in frassino, schienale con intreccio in corda colorata Painted metal frame, ash seat, backrest with braided color rope						H 88 cm W 55 cm D 63 cm
		367						Units/Box 4
		Struttura in metallo cromo lucido, cromo nero lucido, ottone lucido, sedile in frassino, schienale con intreccio in corda colorata Metal frame chrome shiny, chrome black shiny, brass shiny, ash seat, backrest braided color rope						Lordo/Gross 24 kg
		457						mc 0,30
		Per finiture: rame lucido o opaco, oro lucido o opaco, oro champagne lucido o opaco, ottone opaco, cromo nero opaco, cromo satinato, richiedere offerta For finishes: copper shiny or mat, gold shiny or mat, gold champagne shiny or mat, brass mat, chrome black mat, chrome satin, request offer						




<b>0047-MET-CROSS-IM</b>								
<b>GENOA</b> design Cesare EHR								
h 73 w 42 d 51 sh 47								
Fabric quantity 60 x 60 cm								
<b>Impilabile/Stackable</b>								
								
		Struttura in metallo verniciato, sedile imbottito, schienale con intreccio in corda colorata Painted metal frame, ash seat, backrest with braided color rope						H 88 cm W 55 cm D 63 cm
		413						Units/Box 4
		Struttura in metallo cromo lucido, cromo nero lucido, ottone lucido, sedile imbottito, schienale con intreccio in corda colorata Metal frame chrome shiny, chrome black shiny, brass shiny, ash seat, backrest braided color rope						Lordo/Gross 24 kg
		483						mc 0,30
		Per finiture: rame lucido o opaco, oro lucido o opaco, oro champagne lucido o opaco, ottone opaco, cromo nero opaco, cromo satinato, richiedere offerta For finishes: copper shiny or mat, gold shiny or mat, gold champagne shiny or mat, brass mat, chrome black mat, chrome satin, request offer						

<b>0047-MET-CROSS-PU</b>								
<b>GENOA</b> design Cesare EHR								
h 73 w 42 d 51 sh 47								
<b>INDOOR / OUTDOOR</b>								
<b>Impilabile/Stackable</b>								
		<b>Sedile PU PU Seat</b>						
		Struttura in metallo verniciato, sedile in poliuretano integrale, schienale con intreccio in corda colorata Painted metal frame, ash seat, backrest with braided color rope						H 88 cm W 55 cm D 63 cm
		396						Units/Box 4
		-OUTDOOR- Struttura in metallo verniciato, sedile in poliuretano integrale, schienale con intreccio in corda colorata -OUTDOOR- Painted metal frame, ash seat, backrest with braided color rope						Lordo/Gross 24 kg
		438						mc 0,30

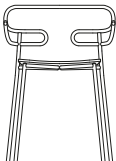


<b>0048-MET</b>								
<b>GENOA</b> design Cesare EHR								
h 73 w 51 d 51 sh 47								
<b>Impilabile/Stackable</b>								
								
		Struttura con braccioli in metallo verniciato, sedile in frassino Painted metal frame with armrests and ash seat						H 88 cm W 55 cm D 63 cm
		350						Units/Box 4
		Struttura con braccioli in metallo in cromo lucido, cromo nero lucido, ottone lucido, e sedile in frassino Metal frame chrome shiny, chrome black shiny, brass shiny, with armrests and ash seat						Lordo/Gross 24 kg
		442						mc 0,30
		Per finiture: rame lucido o opaco, oro lucido o opaco, oro champagne lucido o opaco, ottone opaco, cromo nero opaco, cromo satinato, richiedere offerta For finishes: copper shiny or mat, gold shiny or mat, gold champagne shiny or mat, brass mat, chrome black mat, chrome satin, request offer						




Per finiture e varianti colori vedi pagina 4 del listino / For finishing or colors please consulting page 5 price list






Descrizione Description	Legno/Metallo Wood/Metal	Cat. C	Cat. D	Cat. E	Cat. F Pelle / Cuoio Leather / Thick leather	Luxury	Tessuto Cliente Customer's Fabric	Imballaggio Packaging
<b>0048-MET-IM</b>								
<b>GENOA</b> design Cesare EHR								
h 73 w 51 d 51 sh 47								
Fabric quantity 60 x 60 cm								
<b>Impilabile/Stackable</b>								
		4						
								H 88 cm W 55 cm D 63 cm
								Units/Box 4
Struttura con braccioli in metallo verniciato, sedile imbottito Painted metal frame with armrests, padded seat		389	402	411	421	444	370	
Struttura con braccioli in metallo in cromo lucido, cromo nero lucido, ottone lucido, sedile imbottito Metal frame with armrests in chrome shiny, chrome black shiny, brass shiny and padded seat		470	482	491	502	525	453	Lordo/Gross 24 kg
								mc 0,30




Per finiture: rame lucido o opaco, oro lucido o opaco, oro champagne lucido o opaco, ottone opaco, cromo nero opaco, cromo satinato, richiedere offerta  
For finishes: copper shiny or mat, gold shiny or mat, gold champagne shiny or mat, brass mat, chrome black mat, chrome satin, request offer

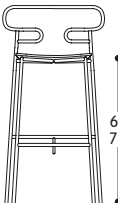

<b>0048-MET-PU</b>								
<b>GENOA</b> design Cesare EHR								
h 73 w 51 d 51 sh 47								
<b>INDOOR / OUTDOOR</b>								
<b>Impilabile/Stackable</b>								
		4						
								H 88 cm W 55 cm D 63 cm
								Units/Box 4
Struttura con braccioli in metallo verniciato, sedile in poliuretano integrale Painted metal frame with armrests, integral polyurethane seat		369						
-OUTDOOR- Struttura in metallo verniciato con braccioli, sedile in poliuretano integrale -OUTDOOR- Painted metal frame with armrests, integral polyurethane seat		418						Lordo/Gross 24 kg
								mc 0,30

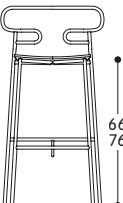

<b>0048-MET-CROSS</b>								
<b>GENOA</b> design Cesare EHR								
h 73 w 51 d 51 sh 47								
<b>Impilabile/Stackable</b>								
		4						
								H 88 cm W 55 cm D 63 cm
								Units/Box 3
Struttura con braccioli in metallo verniciato, sedile in frassino, schienale con intreccio in corda colorata Painted metal frame with armrests, ash seat, backrest with braided color rope		422						
Struttura con braccioli in metallo in cromo lucido, cromo nero lucido, ottone lucido, sedile in frassino, schienale con intreccio in corda colorata Metal frame with armrests chrome shiny, chrome black shiny, brass shiny, ash seat, backrest with braided color rope		529						Lordo/Gross 18 kg
								mc 0,30
Per finiture: rame lucido o opaco, oro lucido o opaco, oro champagne lucido o opaco, ottone opaco, cromo nero opaco, cromo satinato, richiedere offerta For finishes: copper shiny or mat, gold shiny or mat, gold champagne shiny or mat, brass mat, chrome black mat, chrome satin, request offer								

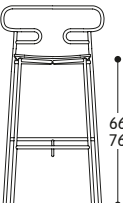

<b>0048-MET-CROSS-IM</b>								
<b>GENOA</b> design Cesare EHR								
h 73 w 51 d 51 sh 47								
Fabric quantity 60 x 60 cm								
<b>Impilabile/Stackable</b>								
		4						
								H 88 cm W 55 cm D 63 cm
								Units/Box 4
Struttura con braccioli in metallo verniciato, sedile imbottito, schienale con intreccio in corda colorata Painted metal frame with armrests, padded seat, backrest with braided color rope		458	468	480	488	514	439	
Struttura con braccioli in metallo cromo lucido, cromo nero lucido, ottone lucido, sedile imbottito, schienale con intreccio in corda colorata Metal frame with armrests chrome shiny, chrome black shiny, brass shiny, padded seat, backrest with braided color rope		557	568	578	586	611	539	Lordo/Gross 24 kg
								mc 0,30
Per finiture: rame lucido o opaco, oro lucido o opaco, oro champagne lucido o opaco, ottone opaco, cromo nero opaco, cromo satinato, richiedere offerta For finishes: copper shiny or mat, gold shiny or mat, gold champagne shiny or mat, brass mat, chrome black mat, chrome satin, request offer								

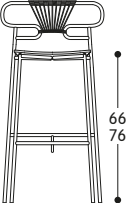

Per finiture e varianti colori vedi pagina 4 del listino / For finishing or colors please consulting page 5 price list

Descrizione Description	Legno/Metallo Wood/Metal	Cat. C	Cat. D	Cat. E	Cat. F Pelle / Cuoio Leather / Thick leather	Luxury	Tessuto Cliente Customer's Fabric	Imballaggio Packaging
<b>0048-MET-CROSS-PU</b> <b>GENOA</b> design Cesare EHR h 73 w 51 d 51 sh 47 <b>INDOOR / OUTDOOR</b> <b>Impilabile/Stackable</b>	 4	Sedile PU PU Seat						 H 88 cm W 55 cm D 63 cm Units/Box 4 Lordo/Gross 24 kg mc 0,30
	Struttura con braccioli in metallo verniciato, sedile in poliuretano integrale, schienale con intreccio in corda colorata Painted metal frame with armrests, integral polyurethane seat, backrest with braided color rope -OUTDOOR- Struttura con braccioli in metallo verniciato, sedile in poliuretano integrale, schienale con intreccio in corda colorata -OUTDOOR- Painted metal frame with armrests, integral polyurethane seat, backrest with braided color rope	452           510						

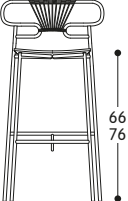

<b>0049-MET</b> <b>GENOA STOOL</b> design Cesare EHR h 90/100 w 51 d 52 sh 66/76		Struttura in metallo verniciato, sedile in frassino Painted metal frame, ash seat  Struttura in metallo cromo lucido, cromo nero lucido, ottone lucido, sedile in frassino Metal frame chrome shiny, chrome black shiny, brass shiny, ash seat	372           474					 H 102 cm W 55 cm D 55 cm Units/Box 1 Lordo/Gross 8 kg mc 0,31
Per finiture: rame lucido o opaco, oro lucido o opaco, oro champagne lucido o opaco, ottone opaco, cromo nero opaco, cromo satinato, richiedere offerta For finishes: copper shiny or mat, gold shiny or mat, gold champagne shiny or mat, brass mat, chrome black mat, chrome satin, request offer								

<b>0049-MET-IM</b> <b>GENOA STOOL</b> design Cesare EHR h 90/100 w 51 d 52 sh 66/76 Fabric quantity 60 x 60 cm		Struttura in metallo verniciato, sedile imbottito Painted metal frame, padded seat  Struttura in metallo cromo lucido, cromo nero lucido, ottone lucido, sedile imbottito Metal frame chrome shiny, chrome black shiny, brass shiny, padded seat	406           502	416           512	428           521	437           531	462           554	387           483	 H 102 cm W 55 cm D 55 cm Units/Box 1 Lordo/Gross 8 kg mc 0,31
Per finiture: rame lucido o opaco, oro lucido o opaco, oro champagne lucido o opaco, ottone opaco, cromo nero opaco, cromo satinato, richiedere offerta For finishes: copper shiny or mat, gold shiny or mat, gold champagne shiny or mat, brass mat, chrome black mat, chrome satin, request offer									

<b>0049-MET-PU</b> <b>GENOA STOOL</b> design Cesare EHR h 90/100 w 51 d 52 sh 66/76 <b>INDOOR / OUTDOOR</b>		Struttura in metallo verniciato, sedile in poliuretano integrale Painted metal frame, integral polyurethane seat  -OUTDOOR- Struttura in metallo verniciato, sedile in poliuretano integrale -OUTDOOR- Painted metal frame, integral polyurethane seat	386           439	Sedile PU PU Seat					 H 102 cm W 55 cm D 55 cm Units/Box 1 Lordo/Gross 8 kg mc 0,31
--	---	--	--	----------------------	--	--	--	--	---

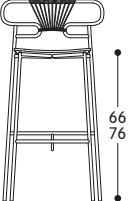

Descrizione Description	Legno/Metallo Wood/Metal	Cat. C	Cat. D	Cat. E	Cat. F Pelle / Cuoio Leather / Thick leather	Luxury	Tessuto Cliente Customer's Fabric	Imballaggio Packaging
<b>0049-MET-CROSS</b>								
<b>GENOA STOOL</b> design Cesare EHR								
h 90/100 w 51 d 52 sh 66/76								
	Struttura in metallo verniciato, sedile in frassino, schienale con intreccio in corda colorata Painted metal frame, ash seat, backrest with braided color rope	439						 H 102 cm W 55 cm D 55 cm
	Struttura in metallo cromo lucido, cromo nero lucido, ottone lucido, sedile in frassino, schienale con intreccio in corda colorata Metal frame chrome shiny, chrome black shiny, brass shiny, ash seat, backrest braided color rope	559						Units/Box 1  Lordo/Gross 8 kg  mc 0,31
Per finiture: rame lucido o opaco, oro lucido o opaco, oro champagne lucido o opaco, ottone opaco, cromo nero opaco, cromo satinato, richiedere offerta For finishes: copper shiny or mat, gold shiny or mat, gold champagne shiny or mat, brass mat, chrome black mat, chrome satin, request offer								

**0049-MET-CROSS-IM**  
**GENOA STOOL** design Cesare EHR  
h 90/100 w 51 d 52 sh 66/76  
Fabric quantity 60 x 60 cm



	Struttura in metallo verniciato, sedile imbottito, schienale con intreccio in corda colorata Painted metal frame, ash seat, backrest with braided color rope	475	485	494	506	530	455	 H 102 cm W 55 cm D 55 cm
	Struttura in metallo cromo lucido, cromo nero lucido, ottone lucido, sedile imbottito, schienale con intreccio in corda colorata Metal frame chrome shiny, chrome black shiny, brass shiny, ash seat, backrest braided color rope	586	598	607	617	641	570	Units/Box 1  Lordo/Gross 8 kg  mc 0,31

Per finiture: rame lucido o opaco, oro lucido o opaco, oro champagne lucido o opaco, ottone opaco, cromo nero opaco, cromo satinato, richiedere offerta  
For finishes: copper shiny or mat, gold shiny or mat, gold champagne shiny or mat, brass mat, chrome black mat, chrome satin, request offer



**0049-MET-CROSS-PU**  
**GENOA STOOL** design Cesare EHR  
h 90/100 w 51 d 52 sh 66/76  
**INDOOR / OUTDOOR**



	Struttura in metallo verniciato, sedile in poliuretano integrale, schienale con intreccio in corda colorata Painted metal frame, ash seat, backrest with braided color rope	466						 H 102 cm W 55 cm D 55 cm
	-OUTDOOR- Struttura in metallo verniciato, sedile in poliuretano integrale, schienale con intreccio in corda colorata -OUTDOOR- Painted metal frame, ash seat, backrest with braided color rope	531						Units/Box 1  Lordo/Gross 8 kg  mc 0,31



**0050**  
**BALÙ** design Emilio Nanni  
h 70 w 68 d 57 sh 48  
Fabric quantity 165 x 140 cm


	Base in faggio, scocca imbottita Beech base with padded shell	879	953	1043	1102	1273	779	 H 76 cm W 65 cm D 70 cm
								Units/Box 1  Lordo/Gross 14 kg  mc 0,35



Per finiture e varianti colori vedi pagina 4 del listino / For finishing or colors please consulting page 5 price list



Descrizione Description	Legno/Metallo Wood/Metal	Cat. C	Cat. D	Cat. E	Cat. F Pelle / Cuoio Leather / Thick leather	Luxury	Tessuto Cliente Customer's Fabric	Imballaggio Packaging
<b>0051</b> <b>BALÙ XL</b> design Emilio Nanni h 97 w 68 d 62 sh 48 Fabric quantity 245 x 140 cm								
	Base in faggio, scocca imbottita Beech base with padded shell	1223	1339	1450	1599	1763	1082	H 100 cm W 65 cm D 70 cm  Units/Box 1  Lordo/Gross 16 kg  mc 0,46




<b>0052</b> <b>BALÙ-MET</b> design Emilio Nanni h 70 w 68 d 57 sh 48 Fabric quantity 165 x 140 cm								
	Base in metallo, scocca imbottita Metal base with padded shell	810	887	975	1040	1206	711	H 76 cm W 65 cm D 70 cm  Units/Box 1  Lordo/Gross 15 kg  mc 0,35




<b>0053</b> <b>BALÙ-XL-MET</b> design Emilio Nanni h 97 w 68 d 62 sh 48 Fabric quantity 245 x 140 cm								
	Base in metallo, scocca imbottita Metal base with padded shell	1140	1254	1364	1514	1680	998	H 100 cm W 65 cm D 70 cm  Units/Box 1  Lordo/Gross 17 kg  mc 0,46



<b>0054</b> <b>BALÙ-XL LOUNGE</b> design Emilio Nanni h 89 w 68 d 62 sh 40 Fabric quantity 245 x 140 cm								
	Base in faggio, scocca imbottita Beech base with padded shell	1223	1339	1450	1599	1763	1082	H 100 cm W 65 cm D 70 cm  Units/Box 1  Lordo/Gross 16 kg  mc 0,46



Descrizione Description	Legno/Metallo Wood/Metal	Cat. C	Cat. D	Cat. E	Cat. F Pelle / Cuoio Leather / Thick leather	Luxury	Tessuto Cliente Customer's Fabric	Imballaggio Packaging
<b>0055</b> <b>BALÙ OFFICE</b> design Emilio Nanni h 70 w 68 d 57 sh 48 Fabric quantity 165 x 140 cm								
Base in metallo girevole, scocca imbottita Swivel metal base with padded shell		858	922	1018	1089	1254	758	H 76 cm W 65 cm D 70 cm  Units/Box 1  Lordo/Gross 15 kg  mc 0,35
								



<b>0056</b> <b>BALÙ CROSS</b> design Emilio Nanni h 70 w 68 d 57 sh 48 Fabric quantity 165 x 140 cm								
Base in metallo girevole con ritorno, scocca imbottita Swivel metal base with return, padded shell		957	1019	1146	1176	1334	862	H 76 cm W 65 cm D 70 cm  Units/Box 1  Lordo/Gross 15 kg  mc 0,35
								



<b>0070-LE</b> <b>EDITH</b> design Massimo Broglio h 76 w 46,5 d 41,5 sh 47 <b>Impilabile/Stackable</b>	 4							
Struttura faggio sedile legno multistrati Beech frame with multilayer wooden seat		491						H 86 cm W 51 cm D 62 cm  Units/Box 2  Lordo/Gross 12 kg  mc 0,27
								
Struttura frassino sedile legno multistrati Ash frame with multilayer wooden seat		505						



<b>0071-IMB</b> <b>EDITH</b> design Massimo Broglio h 76 w 46,5 d 41,5 sh 47 Fabric quantity 60 x 60 cm <b>Impilabile/Stackable</b>	 4							
Struttura faggio sedile legno multistrati imbottito Beech frame with multilayer padded seat		564	578	590	601	620	552	H 86 cm W 51 cm D 62 cm  Units/Box 2  Lordo/Gross 12 kg  mc 0,27
								
Struttura frassino sedile legno multistrati imbottito Ash frame with multilayer padded seat		579	590	603	613	633	563	

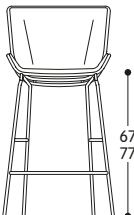

Descrizione Description	Legno/Metallo Wood/Metal	Cat. C	Cat. D	Cat. E	Cat. F Pelle / Cuoio Leather / Thick leather	Luxury	Tessuto Cliente Customer's Fabric	Imballaggio Packaging
<b>0074-LE</b> <b>EDITH STOOL</b> design Massimo Broglio h 89/99 w 51 d 51 sh 66/77								
	Struttura faggio sedile legno multistrati Beech frame with multilayer wooden seat	585						 H 109 cm W 47 cm D 55 cm Units/Box 1 Lordo/Gross 9 kg mc 0,28
	Struttura frassino sedile legno multistrati Ash frame with multilayer wooden seat	624						
	Incluso poggiaiedi in inox Inox footstool included							

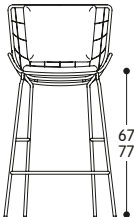

<b>0075-IMB</b> <b>EDITH STOOL</b> design Massimo Broglio h 89/99 w 51 d 51 sh 66/77 Fabric quantity 60 x 60 cm								
	Struttura faggio sedile legno multistrati imbottito Beech frame with multilayer padded seat	655	666	679	689	710	640	 H 109 cm W 47 cm D 55 cm Units/Box 1 Lordo/Gross 9 kg mc 0,28
	Struttura frassino sedile legno multistrati imbottito Ash frame with multilayer padded seat	701	713	725	736	757	689	
	Incluso poggiaiedi in inox Inox footstool included							



<b>0081-MET-LOUNGE</b> <b>SKIN LOUNGE</b> design Giacomo Cattani h 69 w 81 d 72 sh 38 Fabric quantity 300 x 140 cm								
	Struttura in metallo e cuscino imbottito Metal frame and padded cushion	1128	1301	1514	1653	2001	953	 H 70 cm W 82 cm D 82 cm Units/Box 1 Lordo/Gross 17 kg mc 0,47
	-OUTDOOR- Struttura in metallo e cuscino imbottito per outdoor -OUTDOOR- Metal frame and padded cushion for outdoor	1255	1385	1626	1759	2087	977	



<b>0082-MET</b> <b>SKIN</b> design Giacomo Cattani h 80 w 58 d 57 sh 47 Fabric quantity 120 x 140 cm <b>INDOOR / OUTDOOR</b>								
	Struttura in metallo e cuscino imbottito Metal frame and padded cushion	719	765	831	888	1021	650	 H 80 cm W 60 cm D 60 cm Units/Box 1 Lordo/Gross 10 kg mc 0,29
	-OUTDOOR- Struttura in metallo e cuscino imbottito per outdoor -OUTDOOR- Metal frame and padded cushion for outdoor	767	812	879	937	1069	699	

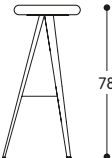

Descrizione Description	Legno/Metallo Wood/Metal	Cat. C	Cat. D	Cat. E	Cat. F Pelle / Cuoio Leather / Thick leather	Luxury	Tessuto Cliente Customer's Fabric	Imballaggio Packaging
<b>0084-MET</b>								
<b>SKIN</b> design Giacomo Cattani								
h 80 w 58 d 57 sh 47								
Fabric quantity 100 x 140 cm								
<b>INDOOR / OUTDOOR</b>								
	Struttura in metallo e cuscino imbottito Metal frame and padded cushion	560	598	646	717	836	504	 H 80 cm W 60 cm D 60 cm
	-OUTDOOR- Struttura in metallo e cuscino imbottito per outdoor -OUTDOOR- Metal frame and padded cushion for outdoor	608	646	694	765	884	551	Units/Box 1 Lordo/Gross 10 kg
								mc 0,29



<b>0083-MET</b>								
<b>SKIN STOOL</b> design Giacomo Cattani								
h 96/106 w 52 d 59 sh 67/77								
Fabric quantity 100 x 140 cm								
<b>INDOOR / OUTDOOR</b>								
	Struttura in metallo e cuscino imbottito Metal frame and padded cushion	732	779	831	888	1008	674	 H 93/103 cm W 60 cm
	-OUTDOOR- Struttura in metallo e cuscino imbottito per outdoor -OUTDOOR- Metal frame and padded cushion for outdoor	779	836	888	945	1060	733	Units/Box 1 Lordo/Gross 10 kg
								mc 0,33/0,37

<b>0085-MET</b>								
<b>SKIN STOOL</b> design Giacomo Cattani								
h 96/106 w 52 d 59 sh 67/77								
Fabric quantity 90 x 140 cm								
<b>INDOOR / OUTDOOR</b>								
	Struttura in metallo e cuscino imbottito Metal frame and padded cushion	580	618	666	713	831	539	 H 93/103 cm W 60 cm
	-OUTDOOR- Struttura in metallo e cuscino imbottito per outdoor -OUTDOOR- Metal frame and padded cushion for outdoor	618	670	717	765	884	585	Units/Box 1 Lordo/Gross 10 kg
								mc 0,33/0,37

<b>0122-H47-MET</b>								
<b>AKY STOOL</b> design Emilio Nanni								
h 48 w 41 d 41 sh 48								
Fabric quantity 60 x 60 cm								
	Base in metallo verniciato, sedile in frassino massello Painted metal base, solid ash seat	241						 H 100 cm W 44 cm D 48 cm
	Cover removibile imbottita in tessuto Removable cover padded in fabric	125	136	152	167	193	107	Units/Box 2 Lordo/Gross 11 kg
								mc 0,21



Descrizione Description	Legno/Metallo Wood/Metal	Cat. C	Cat. D	Cat. E	Cat. F Pelle / Cuoio Leather / Thick leather	Luxury	Tessuto Cliente Customer's Fabric	Imballaggio Packaging
<b>0122-H67-MET</b> <b>AKY STOOL</b> design Emilio Nanni h 67 w 42 d 42 sh 67 Fabric quantity 60 x 60 cm								
	Base in metallo verniciato, sedile in frassino massello Painted metal base, solid ash seat	257						 H 70 cm W 44 cm D 48 cm
	Cover removibile imbottita in tessuto Removable cover padded in fabric	125	136	152	167	193	107	Units/Box 1 Lordo/Gross 7 kg
								mc 0,15



<b>0122-H78-MET</b> <b>AKY STOOL</b> design Emilio Nanni h 78 w 42 d 42 sh 78 Fabric quantity 60 x 60 cm								
	Base in metallo verniciato, sedile in frassino massello Painted metal base, solid ash seat	278						 H 82 cm W 44 cm D 48 cm
	Cover removibile imbottita in tessuto Removable cover padded in fabric	125	136	152	167	193	107	Units/Box 1 Lordo/Gross 7 kg
								mc 0,17



<b>0151-LE-IM</b> <b>MARLEN</b> design EP Studio h 77 w 47 d 52 sh 47 Fabric quantity 100 x 140 cm								
	Struttura in frassino verniciato, sedile e schienale imbottiti Painted ash frame, padded seat and backrest	484	531	583	623	744	440	 H 98 cm W 51 cm D 68 cm
								Units/Box 2 Lordo/Gross 13 kg
								mc 0,34

<b>0153-LE-IM</b> <b>MARLEN STOOL</b> design EP Studio h 88/101 w 50 d 53 sh 67/77 Fabric quantity 100 x 140 cm								
	Struttura in frassino verniciato, sedile e schienale imbottiti Painted ash frame, padded seat and backrest	514	553	605	645	766	462	 H 110 cm W 47 cm D 55 cm
								Units/Box 1 Lordo/Gross 10 kg
								mc 0,28

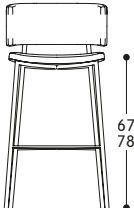



Descrizione Description	Legno/Metallo Wood/Metal	Cat. C	Cat. D	Cat. E	Cat. F Pelle / Cuoio Leather / Thick leather	Luxury	Tessuto Cliente Customer's Fabric	Imballaggio Packaging
<b>0161-MET-IM</b> <b>MARLEN MET</b> design EP Studio h 79 w 52 d 53 sh 47 Fabric quantity 100 x 140 cm								
	Struttura in metallo verniciato, sedile e schienale imbottiti Painted metal frame, padded seat and backrest	407	447	502	541	669	351	 H 98 cm W 51 cm D 68 cm Units/Box 2
	Struttura in metallo cromo lucido, cromo nero lucido, ottone lucido, sedile e schienale imbottiti Metal frame chrome shiny, chrome black shiny, brass shiny, padded seat and backrest	468	502	559	598	719	417	Lordo/Gross 15 kg mc 0,34

<b>0164-MET-IM-STACKABLE</b> <b>MARLEN MET</b> design EP Studio h 79 w 52 d 53 sh 47 Fabric quantity 100 x 140 cm <b>Impilabile/Stackable</b>								
	Struttura in metallo verniciato, sedile e schienale imbottiti Painted metal frame, padded seat and backrest	441	483	536	578	703	387	 H 98 cm W 51 cm D 68 cm Units/Box 2
	Struttura in metallo cromo lucido, cromo nero lucido, ottone lucido, sedile e schienale imbottiti Metal frame chrome shiny, chrome black shiny, brass shiny, padded seat and backrest	504	541	595	633	755	453	Lordo/Gross 15 kg mc 0,34













<b>0162-MET-IM-LOUNGE</b> <b>MARLEN MET LOUNGE</b> design EP Studio h 68 w 57 d 55 sh 42 Fabric quantity 120 x 140 cm								
	Struttura in metallo verniciato, sedile e schienale imbottiti Painted metal frame, padded seat and backrest	499	546	615	660	751	433	 H 80 cm W 60 cm D 60 cm Units/Box 1
	Struttura in metallo cromo lucido, cromo nero lucido, ottone lucido, sedile e schienale imbottiti Metal frame chrome shiny, chrome black shiny, brass shiny, padded seat and backrest	579	625	689	733	818	516	Lordo/Gross 10 kg mc 0,29

Per finiture: rame lucido o opaco, oro lucido o opaco, oro champagne lucido o opaco, ottone opaco, cromo nero opaco, cromo satinato, richiedere offerta  
For finishes: copper shiny or mat, gold shiny or mat, gold champagne shiny or mat, brass mat, chrome black mat, chrome satin, request offer


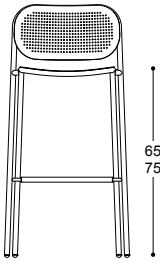
<b>0163-MET-IM</b> <b>MARLEN MET STOOL</b> design EP Studio h 90/100 w 50 d 53 sh 67/78 Fabric quantity 100 x 140 cm								
	Struttura in metallo verniciato, sedile e schienale imbottiti Painted metal frame, padded seat and backrest	447	487	541	583	710	392	 H 104 cm W 56 cm D 56 cm Units/Box 1
	Struttura in metallo cromo lucido, cromo nero lucido, ottone lucido, sedile e schienale imbottiti Metal frame chrome shiny, chrome black shiny, brass shiny, padded seat and backrest	526	563	616	655	776	472	Lordo/Gross 10 kg mc 0,33


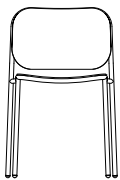
Per finiture: rame lucido o opaco, oro lucido o opaco, oro champagne lucido o opaco, ottone opaco, cromo nero opaco, cromo satinato, richiedere offerta  
For finishes: copper shiny or mat, gold shiny or mat, gold champagne shiny or mat, brass mat, chrome black mat, chrome satin, request offer

Per finiture e varianti colori vedi pagina 4 del listino / For finishing or colors please consulting page 5 price list


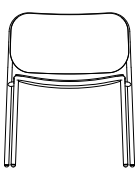
Descrizione Description	Legno/Metallo Wood/Metal	Cat. C	Cat. D	Cat. E	Cat. F Pelle / Cuoio Leather / Thick leather	Luxury	Tessuto Cliente Customer's Fabric	Imballaggio Packaging
0170 <b>METIS DOT</b> design Studio Gabbertas h 80 w 52 d 53 sh 47 <b>INDOOR / OUTDOOR</b> <b>Impilabile/Stackable</b>	 4							 H 91 cm W 56 cm D 56 cm  Units/Box 3  Lordo/Gross 21,75 kg  mc 0,29
  Struttura in metallo verniciato Frame in painted metal  262								
-OUTDOOR- -OUTDOOR-  286								
Cuscino Sedile Seat cushion		88	103	127	146	186	64	
0171-CB <b>METIS DOT</b> design Studio Gabbertas h 80 w 59 d 53 sh 47 <b>INDOOR / OUTDOOR</b> <b>Impilabile/Stackable</b>	 4							 H 88 cm W 54 cm D 62 cm  Units/Box 3  Lordo/Gross 24 kg  mc 0,29
  Struttura con braccioli in metallo verniciato Frame with armrests in painted metal  323								
-OUTDOOR- -OUTDOOR-  349								
Cuscino Sedile Seat cushion		88	103	127	146	186	64	
0172-LOUNGE <b>METIS DOT</b> design Studio Gabbertas h 71 w 60 d 61 sh 40 <b>INDOOR / OUTDOOR</b> <b>Impilabile/Stackable</b>	 3							 H 76 cm W 65 cm D 69 cm  Units/Box 2  Lordo/Gross 17 kg  mc 0,34
  Struttura in metallo verniciato Frame in painted metal  284								
-OUTDOOR- -OUTDOOR-  308								
Cuscino Sedile Seat cushion		101	117	141	161	199	70	
0173-LOUNGE-CB <b>METIS DOT</b> design Studio Gabbertas h 71 w 67 d 61 sh 40 <b>INDOOR / OUTDOOR</b> <b>Impilabile/Stackable</b>	 3							 H 76 cm W 65 cm D 69 cm  Units/Box 2  Lordo/Gross 18 kg  mc 0,34
  Struttura con braccioli in metallo verniciato Frame with armrests in painted metal  341								
-OUTDOOR- -OUTDOOR-  369								
Cuscino Sedile Seat cushion		101	117	141	161	199	70	

Per finiture e varianti colori vedi pagina 4 del listino / For finishing or colors please consulting page 5 price list

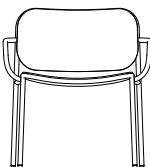


Descrizione Description	Legno/Metallo Wood/Metal	Cat. C	Cat. D	Cat. E	Cat. F Pelle / Cuoio Leather / Thick leather	Luxury	Tessuto Cliente Customer's Fabric	Imballaggio Packaging
<b>0174</b> <b>METIS DOT STOOL</b> design Studio Gabbertas h 91/101 w 50 d 48 sh 65/75 <b>INDOOR / OUTDOOR</b> <b>Impilabile/Stackable</b>								 H 110 cm W 48 cm D 57 cm Units/Box 2 Lordo/Gross 17 kg mc 0,30
 Struttura in metallo verniciato Frame in painted metal 312								
-OUTDOOR- -OUTDOOR- 341								
Cuscino Sedile Seat cushion		88	103	127	146	186	64	


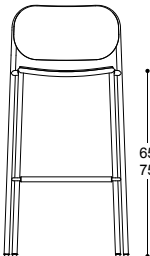

<b>0175-LE</b> <b>METIS WOOD</b> design Studio Gabbertas h 80 w 52 d 53 sh 47 <b>Impilabile/Stackable</b>								 H 91 cm W 56 cm D 56 cm Units/Box 3 Lordo/Gross 21,75 kg mc 0,29
 Struttura in metallo verniciato, sedile e schienale in frassino Frame in painted metal, seat and backrest in ash wood 374								
Struttura in metallo verniciato, sedile e schienale in rovere chiaro, rovere termocotto o anilina nera Frame in painted metal, seat and backrest in light oak, heat-treated oak or black aniline 391								
Per tinte a campione, richiedere offerta For sample colors, please ask offer								




<b>0176-LE-CB</b> <b>METIS WOOD</b> design Studio Gabbertas h 80 w 59 d 53 sh 47 <b>Impilabile/Stackable</b>								 H 88 cm W 54 cm D 62 cm Units/Box 3 Lordo/Gross 24 kg mc 0,29
 Struttura con braccioli in metallo verniciato, sedile e schienale in frassino Frame with armrests in painted metal, seat and backrest in ash wood 414								
Struttura con braccioli in metallo verniciato, sedile e schienale in rovere chiaro, rovere termocotto o anilina nera Frame with armrests in painted metal, seat and backrest in light oak, heat-treated oak or black aniline 430								
Per tinte a campione, richiedere offerta For sample colors, please ask offer								

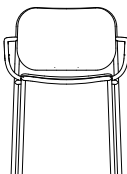


<b>0177-LE-LOUNGE</b> <b>METIS WOOD LOUNGE</b> design Studio Gabbertas h 71 w 60 d 61 sh 40 <b>Impilabile/Stackable</b>								 H 76 cm W 65 cm D 69 cm Units/Box 2 Lordo/Gross 17 kg mc 0,34
 Struttura in metallo verniciato, sedile e schienale in frassino Frame in painted metal, seat and backrest in ash wood 424								
Struttura in metallo verniciato, sedile e schienale in rovere chiaro, rovere termocotto o anilina nera Frame in painted metal, seat and backrest in light oak, heat-treated oak or black aniline 451								
Per tinte a campione, richiedere offerta For sample colors, please ask offer								


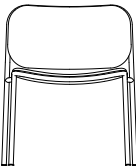

Per finiture e varianti colori vedi pagina 4 del listino / For finishing or colors please consulting page 5 price list




Descrizione Description	Legno/Metallo Wood/Metal	Cat. C	Cat. D	Cat. E	Cat. F Pelle / Cuoio Leather / Thick leather	Luxury	Tessuto Cliente Customer's Fabric	Imballaggio Packaging
0178-LE-LOUNGE-CB								
METIS WOOD LOUNGE design Studio Gabbertas								
h 71 w 67 d 61 sh 40								
Impilabile/Stackable								
	 3							
		Struttura con braccioli in metallo verniciato, sedile e schienale in frassino			441			H 76 cm W 65 cm D 69 cm
		Frame with armrests in painted metal, seat and backrest in ash wood						Units/Box 2
		Struttura con braccioli in metallo verniciato, sedile e schienale in rovere chiaro, rovere termocotto o anilina nera			469			Lordo/Gross 18 kg
		Frame with armrests in painted metal, seat and backrest in light oak, heat-treated oak or black aniline						mc 0,34
Per tinte a campione, richiedere offerta For sample colors, please ask offer								


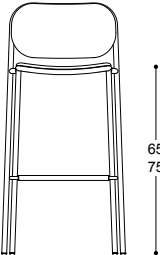

0179-LE						
METIS WOOD STOOL design Studio Gabbertas						
h 91/101 w 50 d 48 sh 65/75						
Impilabile/Stackable						
	Struttura in metallo verniciato, sedile e schienale in frassino			413		
	Frame in painted metal, seat and backrest in ash wood					
	Struttura in metallo verniciato, sedile e schienale in rovere chiaro, rovere termocotto o anilina nera			430		
	Frame in painted metal, seat and backrest in light oak, heat-treated oak or black aniline					
Per tinte a campione, richiedere offerta						
For sample colors, please ask offer						
						
					H 110 cm	
					W 48 cm	
					D 57 cm	
					Units/Box	
					2	
					Lordo/Gross	
					17 kg	
					mc 0,30	


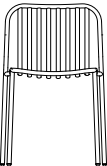

0180-IM										
METIS PAD design Studio Gabbertas										
h 80 w 52 d 53 sh 47										
Fabric quantity 100 x 140 cm										
Impilabile/Stackable										
	 4	Struttura in metallo verniciato, sedile e schienale imbottiti			437	459	490	514	560	404
		Frame in painted metal, padded seat and backrest								
										
			H 91 cm W 56 cm D 56 cm							
			Units/Box 3							
			Lordo/Gross 21,75 kg							
			mc 0,29							

0181-IM-CB										
METIS PAD design Studio Gabbertas										
h 80 w 59 d 53 sh 47										
Fabric quantity 100 x 140 cm										
Impilabile/Stackable										
	 4	Struttura con braccioli, in metallo verniciato, sedile e schienale imbottiti			475	497	529	552	600	442
		Frame with armrests in painted metal, padded seat and backrest								
										
								H 88 cm W 54 cm D 62 cm		
								Units/Box 3		
								Lordo/Gross 24 kg		
								mc 0,29		



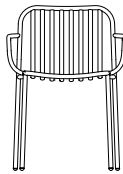


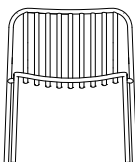





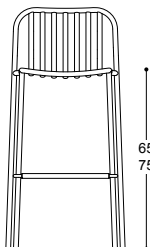
Descrizione Description	Legno/Metallo Wood/Metal	Cat. C	Cat. D	Cat. E	Cat. F Pelle / Cuoio Leather / Thick leather	Luxury	Tessuto Cliente Customer's Fabric	Imballaggio Packaging
<b>0182-IM-LOUNGE</b> <b>METIS PAD LOUNGE</b> design Studio Gabbertas h 71 w 60 d 61 sh 40 Fabric quantity 120 x 140 cm <b>Impilabile/Stackable</b>								
	 3 Struttura in metallo verniciato, sedile e schienale imbottiti Frame in painted metal, padded seat and backrest	490	525	572	607	678	442	H 76 cm W 65 cm D 69 cm  Units/Box 2  Lordo/Gross 17 kg  mc 0,34

<b>0183-IM-LOUNGE-CB</b> <b>METIS PAD LOUNGE</b> design Studio Gabbertas h 71 w 67 d 61 sh 40 Fabric quantity 120 x 140 cm <b>Impilabile/Stackable</b>								
	 3 Struttura con braccioli, in metallo verniciato, sedile e schienale imbottiti Frame in painted metal, with armrests, padded seat and backrest	529	564	612	647	717	482	H 76 cm W 65 cm D 69 cm  Units/Box 2  Lordo/Gross 18 kg  mc 0,34


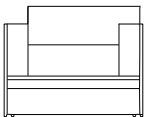
<b>0184-IM</b> <b>METIS PAD STOOL</b> design Studio Gabbertas h 91/101 w 50 d 48 sh 65/75 Fabric quantity 80 x 140 cm <b>Impilabile/Stackable</b>								
	 4 Struttura in metallo verniciato, sedile e schienale imbottiti Frame in painted metal, padded seat and backrest	480	502	532	557	604	447	H 110 cm W 48 cm D 57 cm  Units/Box 2  Lordo/Gross 17 kg  mc 0,30


<b>0190</b> <b>METIS LINE</b> design Studio Gabbertas h 80 w 52 d 53 sh 47 <b>INDOOR / OUTDOOR</b> <b>Impilabile/Stackable</b>								
	 4 Struttura in metallo verniciato Frame in painted metal	249						H 91 cm W 56 cm D 56 cm  Units/Box 3  Lordo/Gross 21,75 kg  mc 0,29
	-OUTDOOR- -OUTDOOR-	272						
Cuscino Sedile Seat cushion		88	103	127	146	186	64	



Per finiture e varianti colori vedi pagina 4 del listino / For finishing or colors please consulting page 5 price list



Descrizione Description	Legno/Metallo Wood/Metal	Cat. C	Cat. D	Cat. E	Cat. F Pelle / Cuoio Leather / Thick leather	Luxury	Tessuto Cliente Customer's Fabric	Imballaggio Packaging
0191-CB <b>METIS LINE</b> design Studio Gabbertas h 80 w 59 d 53 sh 47 <b>Impilabile/Stackable</b> <b>INDOOR / OUTDOOR</b>	 4							 H 88 cm W 54 cm D 62 cm  Units/Box 3  Lordo/Gross 24 kg  mc 0,29
	Struttura con braccioli in metallo verniciato Frame with armrests in painted metal	288						
-OUTDOOR- -OUTDOOR-		311						
Cuscino Sedile Seat cushion		88	103	127	146	186	64	
0192-LOUNGE <b>METIS LINE LOUNGE</b> design Studio Gabbertas h 71 w 60 d 61 sh 40 <b>Impilabile/Stackable</b> <b>INDOOR / OUTDOOR</b>	 3							 H 76 cm W 65 cm D 69 cm  Units/Box 2  Lordo/Gross 17 kg  mc 0,34
	Struttura in metallo verniciato Frame in painted metal	311						
-OUTDOOR- -OUTDOOR-		339						
Cuscino Sedile Seat cushion		101	117	141	161	199	70	
0193-LOUNGE-CB <b>METIS LINE LOUNGE</b> design Studio Gabbertas h 71 w 67 d 61 sh 40 <b>Impilabile/Stackable</b> <b>INDOOR / OUTDOOR</b>	 3							 H 76 cm W 65 cm D 69 cm  Units/Box 2  Lordo/Gross 18 kg  mc 0,34
	Struttura con braccioli in metallo verniciato Frame with armrests in painted metal	351						
-OUTDOOR- -OUTDOOR-		378						
Cuscino Sedile Seat cushion		101	117	141	161	199	70	
0194 <b>METIS LINE STOOL</b> design Studio Gabbertas h 91/101 w 50 d 48 sh 65/75 <b>Impilabile/Stackable</b> <b>INDOOR / OUTDOOR</b>	 4							 H 110 cm W 48 cm D 57 cm  Units/Box 2  Lordo/Gross 17 kg  mc 0,30
	Struttura in metallo verniciato Frame in painted metal	315						
-OUTDOOR- -OUTDOOR-		342						
Cuscino Sedile Seat cushion		88	103	127	146	186	64	



Per finiture e varianti colori vedi pagina 4 del listino / For finishing or colors please consulting page 5 price list


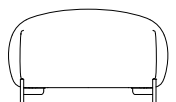
Descrizione Description	Legno/Metallo Wood/Metal	Cat. C	Cat. D	Cat. E	Cat. F Pelle / Cuoio Leather / Thick leather	Luxury	Tessuto Cliente Customer's Fabric	Imballaggio Packaging
<b>0060</b> <b>KIRK</b> design Emilio Nanni h 62 w 80 d 66 Fabric quantity 360 x 140 cm								
	Poltrona con struttura in metallo verniciato e sedile imbottito Armchair with painted metal frame and upholstered seat	1869	2074	2346	2550	2936	1597	H 79 cm W 80 cm D 86 cm  Units/Box 1  Lordo/Gross 40 kg  mc 0,54


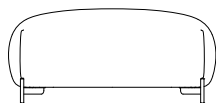
<b>0062</b> <b>KIRK</b> design Emilio Nanni h 62 w 132 d 66 Fabric quantity 500 x 140 cm								
	Divano 2 posti con struttura in metallo verniciato e sedili imbottiti 2 seated sofa with painted metal frame and upholstered seats	2496	2769	3110	3372	3934	2133	H 79 cm W 82 cm D 137 cm  Units/Box 1  Lordo/Gross 50 kg  mc 0,89

<b>0064</b> <b>KIRK</b> design Emilio Nanni h 62 w 184 d 66 Fabric quantity 800 x 140 cm								
	Divano 3 posti con struttura in metallo verniciato e sedili imbottiti 3 seated sofa with painted metal frame and upholstered seats	3139	3509	4271	4761	5579	2923	H 79 cm W 82 cm D 185 cm  Units/Box 1  Lordo/Gross 60 kg  mc 1,20

<b>0065</b> <b>TAVOLETTA KIRK</b> design Emilio Nanni w 52 d 20								
	Tavoletta laterale in metallo verniciato per divano KIRK Side little table in lacquered metal for KIRK sofa	174						H 7 cm W 22 cm D 54 cm  Units/Box 1  Lordo/Gross 5 kg  mc 0,01


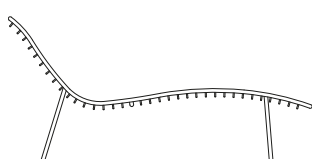

Descrizione Description	Legno/Metallo Wood/Metal	Cat. C	Cat. D	Cat. E	Cat. F Pelle / Cuoio Leather / Thick leather	Luxury	Tessuto Cliente Customer's Fabric	Imballaggio Packaging
<b>0066</b> <b>CUSCINO ORNAZIONALE</b> design Emilio Nanni w 70 d 70 Fabric quantity 60 x 60 cm								
Cuscino ornamentale Decorative cushion		144	163	195	224	263	135	H 10 cm W 50 cm D 50 cm  Units/Box 1  Lordo/Gross 1 kg  mc 0,03
								


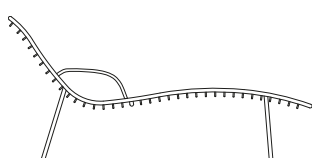

<b>0068</b> <b>MOCHI</b> design Studio Gabbertas h 67 w 67 d 40 Fabric quantity 140 x 140 cm <b>INDOOR / OUTDOOR</b>								
Pouff imbottito con piedini in metallo verniciato Padded pouff with feet in varnished metal		775	818	902	921	1014	714	H 50 cm W 70 cm D 70 cm  Units/Box 1  Lordo/Gross 18 kg  mc 0,25
-OUTDOOR- -OUTDOOR-		811	853	938	957	1049	750	
								

<b>0069</b> <b>MOCHI</b> design Studio Gabbertas h 87 w 87 d 40 Fabric quantity 170 x 140 cm <b>INDOOR / OUTDOOR</b>								
Pouff imbottito con piedini in metallo verniciato Padded pouff with feet in varnished metal		964	1017	1121	1146	1253	889	H 50 cm W 90 cm D 90 cm  Units/Box 1  Lordo/Gross 23 kg  mc 0,41
-OUTDOOR- -OUTDOOR-		999	1053	1157	1181	1288	925	
								

<b>0076-LE</b> <b>TOBIAS COAT RACK</b> design Massimo Broglio h 175 w 57 d 57								
Attaccapanni in frassino massello con base e pioli in metallo verniciato nero Ash coat rack in solid ash wood with base and rungs in black painted metal Per altri colori supplemento 20€ For other colors surcharge of 20€	618							H 180 cm W 58 cm D 58 cm  Units/Box 1  Lordo/Gross 10 kg  mc 0,61
								



Descrizione Description	Legno/Metallo Wood/Metal	Cat. C	Cat. D	Cat. E	Cat. F Pelle / Cuoio Leather / Thick leather	Luxury	Tessuto Cliente Customer's Fabric	Imballaggio Packaging
<b>0086</b> <b>SUNSHINE SUNBED</b> design Giacomo Cattani h 165 w 69 d 80 sh 37 Fabric quantity 200 x 140 cm <b>Impilabile/Stackable</b>								
	 3	1109	1176	1274	1344	1509	1000	H 90 cm W 180 cm D 78 cm  Units/Box 2
Lettino con struttura in metallo verniciato per esterni e materassino Sunbed with metal frame painted for outdoor and mat  Cuscino poggiatesta indoor e outdoor in tessuto Headrest cushion for indoor and outdoor		90	98	106	121	133	81	Lordo/Gross 30 kg  mc 1,26

<b>0087</b> <b>SUNSHINE SUNBED</b> design Giacomo Cattani h 165 w 76 d 80 sh 37 Fabric quantity 200 x 140 cm <b>Impilabile/Stackable</b>								
	 3	1148	1216	1313	1384	1549	1038	H 90 cm W 180 cm D 78 cm  Units/Box 2
Lettino con bracciolo con struttura in metallo verniciato per esterni e materassino Sunbed with armrest with metal frame painted for outdoor and mat Cuscino poggiatesta indoor e outdoor in tessuto Headrest cushion for indoor and outdoor		90	98	106	121	133	81	Lordo/Gross 30 kg  mc 1,26

0101  
**AKY SMALL** design Emilio Nanni  
h 40-50-60 w 48 d 48



Tavolo basso in frassino massello  
Small table in solid ash wood

48 x 48 h 40

416

H 45-55-65 cm  
W 53 cm  
D 53 cm

Units/Box  
1

Lordo/Gross  
10-10,5-11 kg



48 x 48 h 50

436

48 x 48 h 60

451

mc 0,13-  
0,16-0,19

0102-MET  
**AKY SMALL MET** design Emilio Nanni  
h 40-50-60 w 48 d 48



Tavolo basso in metallo, piano in frassino massello  
Small table with metal Struttura tavolo and solid ash top

48 x 48 h 40

371

H 45-55-65 cm  
W 53 cm  
D 53 cm

Units/Box  
1

Lordo/Gross  
10-10,5-11 kg



48 x 48 h 50

391

48 x 48 h 60

406

mc 0,13-  
0,16-0,19

0111  
**AKY SMALL TABLE** design Emilio Nanni  
h 30 w 120-150 d 48



Tavolo basso in frassino massello  
Small table in solid ash wood

120 x 48 h 30


617

H 35 cm  
W 53 cm  
D 125-155 cm

Units/Box  
1

Lordo/Gross  
17-22 kg

mc 0,24-  
0,30



150 x 48 h 30

919

0126  
**SKIN COFFEE TABLE** design Giacomo Cattani  
h 38 w 65 d 40  
**INDOOR / OUTDOOR**

Versione Indoor  
Indoor Version

Versione Outdoor  
Outdoor Version



Tavolino basso in metallo verniciato  
Small table in painted metal

396

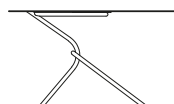
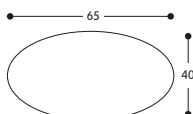
444

H 40 cm  
W 67 cm  
D 45 cm

Units/Box  
1

Lordo/Gross  
10 kg

mc 0,12



**0128**  
**YUKI Little Table** EP Studio  
h 35/45  
**INDOOR / OUTDOOR**  
Tavolino con struttura in metallo  
Coffee table with metal structure



**Piano in legno**  
**Solid wood top**  
Frassino o rovere massello  
Slid ash or oak wood

110 x 76 h 35 ovale / oval	100 x 70 h 35 rettangola- re / rectangular	50 x 30 h 45 quadrato / square	70 x 70 h 45 quadrato / square	65 x 65 h 45 ovale / oval	Ø 50 h 45 rotondo / round	70 x 50 h 45 rettangola- re / rectangular
758	758	622	640	622	622	640

**Piano in HPL**  
**HPL top**

HPL Bianco * White HPL *	651	629	550	562	519	512	562
HPL Nero * Black HPL *	570	550	432	504	441	432	484
HPL colori speciali * HPL special colors *	690	668	590	602	559	550	602

**Piano in marmo**  
**Marble top**

Bianco Carrara * Carrara White *	998	998	550	688	570	550	590
Nero Marquinia * Tarquinia Black *	1201	1201	609	805	652	609	672
Marrone Emperador * Emperador Brown *	1256	1256	629	845	688	629	707
Calacatta Vagli Oro * Calacatta Gold Sifts *	2001	2001	805	1178	883	805	903

**Piano in Vetrocera mica**  
**Ceramic glass top**

Bianco Carrara, Nero Marquinia o Marrone Emperador * Carrara White, Marquinia Black or Emperador Brown *	1385	1385	715	943	747	707	766
---	------	------	-----	-----	-----	-----	-----



\* Versione OUTDOOR con piano in HPL, marmo o vetroceramica, sovrapprezzo €145.  
\* OUTDOOR Version with top in HPL, marble or ceramic glass, surcharge €50.



H 40 L 80 D 120 mc 0,38 69	H 40 L 80 D 110 mc 0,32 61	H 50 L 60 D 60 mc 0,125 33	H 50 L 75 D 75 mc 0,25 47	H 50 L 50 D 70 mc 0,16 36	H 50 L 55 D 55 mc 0,125 30	H 50 L 55 D 75 0,20 39
--	--	--	---------------------------------------	---------------------------------------	--	------------------------------------

0128/S  
**YUKI Little Table** EP Studio  
h 35/45  
**INDOOR / OUTDOOR**

Tavolino con struttura in metallo  
Coffee table with metal structure

**Piano in legno**  
**Solid wood top**

Frassino o rovere massello  
Slid ash or oak wood

110 x 76 h 35 ovale / oval	100 x 70 h 35 rettangola- re / rectangular	50 x 30 h 45 quadrato / square	70 x 70 h 45 quadrato / square	65 x 65 h 45 ovale / oval	Ø 50 h 45 rotondo / round	70 x 50 h 45 rettangola- re / rectangular
876	876	739	758	739	739	758



**Piano in HPL**  
**HPL top**

HPL Bianco \*  
White HPL \*

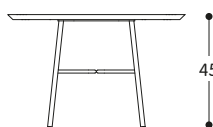
766 747 668 680 637 629 680

HPL Nero \*  
Black HPL \*

688 668 550 622 559 550 602

HPL colori speciali \*  
HPL special colors \*

805 785 707 719 675 668 719



**Piano in marmo**  
**Marble top**

Bianco Carrara \*  
Carrara White \*

1221 1111 668 805 688 668 707

Nero Marquinia \*  
Tarquinia Black \*

1319 1319 727 923 770 727 790

Marrone Emperador \*  
Emperador Brown \*

1374 1374 747 963 805 747 825

Calacatta Vagli Oro \*  
Calacatta Gold Sifts \*

2119 2119 923 1296 1001 923 1021

**Piano in Vetrocera mica**  
**Ceramic glass top**

Bianco Carrara, Nero Marquinia  
o Marrone Emperador \*  
Carrara White, Marquinia Black  
or Emperador Brown \*

1492 1492 825 1060 865 825 883



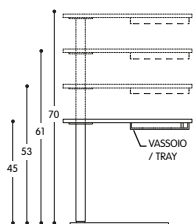
\* Versione OUTDOOR con piano in HPL, marmo o vetroceramica, sovrapprezzo €145.  
\* OUTDOOR Version with top in HPL, marble or ceramic glass, surcharge €145.



H 40 L 80 D 120	H 40 L 80 D 110	H 50 L 60 D 60	H 50 L 75 D 75	H 50 L 50 D 70	H 50 L 55 D 55	H 50 L 55 D 75
mc 0,38 69	mc 0,32 61	mc 0,125 33	mc 0,25 47	mc 0,16 36	mc 0,125 30	mc 0,20 39

**0130**  
**JENS SIDE TABLE** design Massimo Broglio  
h 45-53-61-70 w 55 d 35

Tavolino in metallo verniciato regolabile in altezza con vassoio in metallo nero  
Side table in varnished metal adjustable in height with black metal tray



HPL Nero HPL Black	432
HPL bianco e colori speciali HPL white and special colors	519
HPL laccato HPL varnished	559



H 50 cm  
W 40 cm  
D 60 cm

Units/Box  
1

Lordo/Gross  
20 kg

mc 0,12

**0132**  
**JUMP LITTLE TABLE** design Studio Gabbertas  
h 45 w 49 d 37

**INDOOR / OUTDOOR**

Struttura in metallo e piano HPL o vetroceramica  
Frame in metal and top HPL or glass ceramic

HPL Nero HPL Black	492
HPL bianco e colori speciali HPL white and special colors	554
Vetroceramica o Gres Glass ceramic or Gres	739

**Versione Indoor**  
Indoor Version

**Versione Outdoor**  
Outdoor Version



H 50 cm  
W 40 cm  
D 50 cm

Units/Box  
1

Lordo/Gross  
11 kg

mc 0,10



**0133**  
**JUMP LITTLE TABLE** design Studio Gabbertas  
h 45 w 61 d 37

**INDOOR / OUTDOOR**

Struttura in metallo e piano HPL o vetroceramica  
Frame in metal and top HPL or glass ceramic

HPL Nero HPL Black	542
HPL bianco e colori speciali HPL white and special colors	613
Vetroceramica o Gres Glass ceramic or Gres	817

**Versione Indoor**  
Indoor Version

**Versione Outdoor**  
Outdoor Version



H 50 cm  
W 40 cm  
D 65 cm

Units/Box  
1

Lordo/Gross  
12 kg

mc 0,13



**0134**  
**JUMP LITTLE TABLE** design Studio Gabbertas  
h 31 w 79 d 79

**INDOOR / OUTDOOR**

Struttura in metallo e piano HPL o vetroceramica  
Frame in metal and top HPL or glass ceramic

HPL Nero HPL Black	833
HPL bianco e colori speciali HPL white and special colors	931
Vetroceramica o Gres Glass ceramic or Gres	1362

**Versione Indoor**  
Indoor Version

**Versione Outdoor**  
Outdoor Version



H 40 cm  
W 82 cm  
D 82 cm

Units/Box  
1

Lordo/Gross  
20 kg

mc 0,27



### 0532-3 ROUND TABLE design

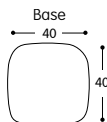
h 40 w 40 d 40

#### INDOOR / OUTDOOR

Struttura tavolo in metallo verniciato  
Varnished metal table structure

Piani consigliati: Ø: cm  
60 / 70 / 80

Recommended tops: Ø:  
cm 60 / 70 / 80



Verniciato nero  
Black varnished

Verniciato speciale  
Special varnished

INOX satinato  
Satin INOX

Cromo  
Chrome

Versione Indoor  
Indoor Version

Versione Outdoor  
Outdoor Version



H 12 cm  
W 42 cm  
D 45 cm

Units/Box  
1

Lordo/Gross  
15,5 kg

mc 0,02

\* Da aggiungere costo piano HPL 0501, piano art. 0098-5-Contract, 0099-5-Contract o 502, versione OUTDOOR piano HPL 0501.  
\* To add cost for HPL top art. 0501, top art. 0098-5-Contract, 0099-5-Contract or 502, OUTDOOR version HPL top art. 0501.

### 0533-3 ROUND TABLE design

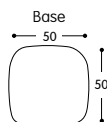
h 40 w 50 d 50

#### INDOOR / OUTDOOR

Struttura tavolo in metallo verniciato  
Varnished metal table structure

Piani consigliati: Ø: cm  
90 / 100

Recommended tops: Ø:  
cm 90 / 100



Verniciato nero  
Black varnished

Verniciato speciale  
Special varnished

INOX satinato  
Satin INOX

Cromo  
Chrome

Versione Indoor  
Indoor Version

Versione Outdoor  
Outdoor Version



H 12 cm  
W 42 cm  
D 45 cm

Units/Box  
1

Lordo/Gross  
15,5 kg

mc 0,02

\* Da aggiungere costo piano HPL 0501, piano art. 0098-5-Contract, 0099-5-Contract o 502, versione OUTDOOR piano HPL 0501.  
\* To add cost for HPL top art. 0501, top art. 0098-5-Contract, 0099-5-Contract or 502, OUTDOOR version HPL top art. 0501.

### 0532-1 ROUND TABLE design

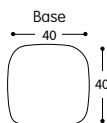
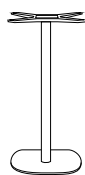
h 72 w 40 d 40

#### INDOOR / OUTDOOR

Struttura tavolo in metallo verniciato  
Varnished metal table structure

Piani consigliati: Ø: cm  
60 / 70; Quadrato: cm  
60 x 60

Recommended tops:  
Ø: cm 60 / 70; : cm  
60 x 60



Verniciato nero  
Black varnished

Verniciato speciale  
Special varnished

INOX satinato  
Satin INOX

Cromo  
Chrome

Versione Indoor  
Indoor Version

Versione Outdoor  
Outdoor Version



H 13 cm  
W 62 cm  
D 13 cm

Units/Box  
1

Lordo/Gross  
17 kg

mc 0,01

\* Da aggiungere costo piano HPL 0501, piano art. 0098-5-Contract, 0099-5-Contract o 502, versione OUTDOOR piano HPL 0501.  
\* To add cost for HPL top art. 0501, top art. 0098-5-Contract, 0099-5-Contract or 502, OUTDOOR version HPL top art. 0501.

### 0533-1 ROUND TABLE design

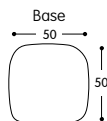
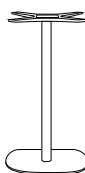
h 72 w 50 d 50

#### INDOOR / OUTDOOR

Struttura tavolo in metallo verniciato  
Varnished metal table structure

Piani consigliati: Ø: cm  
80 / 90; Quadrato: cm 70  
x 70, 80 x 80

Recommended tops: Ø:  
cm 80 / 90; : cm 70 x  
70, 80 x 80



Verniciato nero  
Black varnished

Verniciato speciale  
Special varnished

INOX satinato  
Satin INOX

Cromo  
Chrome

Versione Indoor  
Indoor Version

Versione Outdoor  
Outdoor Version



H 13 cm  
W 62 cm  
D 13 cm

Units/Box  
1

Lordo/Gross  
17 kg

mc 0,01

\* Da aggiungere costo piano HPL 0501, piano art. 0098-5-Contract, 0099-5-Contract o 502, versione OUTDOOR piano HPL 0501.  
\* To add cost for HPL top art. 0501, top art. 0098-5-Contract, 0099-5-Contract or 502, OUTDOOR version HPL top art. 0501.

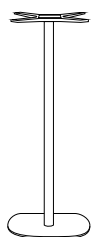
## 0533-2 FAST-FOOD

### ROUND TABLE FAST FOOD design

h 108 w 50 d 50

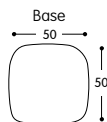
#### INDOOR / OUTDOOR

Struttura tavolo in metallo verniciato  
Varnished metal table structure



Piani consigliati: Ø: cm  
60 / 70; Quadrato: cm  
60 x 60

Recommended tops:  
Ø: cm 60 / 70; : cm  
60 x 60



Verniciato nero  
Black varnished

Verniciato speciale  
Special varnished

INOX satinato  
Satin INOX

Cromo  
Chrome

Versione Indoor  
Indoor Version

Versione Outdoor  
Outdoor Version



H 13 cm  
W 105 cm  
D 50 cm

Units/Box  
1

Lordo/Gross  
18 kg

mc 0,07

\* Da aggiungere costo piano HPL 0501, piano art. 0098-5-Contract, 0099-5-Contract o 502, versione OUTDOOR piano HPL 0501.  
\* To add cost for HPL top art. 0501, top art. 0098-5-Contract, 0099-5-Contract or 502, OUTDOOR version HPL top art. 0501.

## 0094

### AKY-MET Emilio Nanni

h 75

Tavolo fisso con base in metallo  
Fixed table with metal base



#### Piano in legno Solid wood top

Frassino massello  
Solid ash wood

160 x 90 180 x 100 200 x 100 220 x 100 240 x 100 125 x 125 Ø 125 Ø 155

1855 2033 2202 2388 2591 2013 2013 2649

#### Piano in marmo Marble top

Bianco Carrara  
Carrara White

Nero Marquinia  
Tarquinia Black

Marrone Emperador  
Emperador Brown

Calacatta Vagli Oro  
Calacatta Gold Sifts

1940 2243 2534 2769 2989 2208 2208 2829

2243 2619 3056 3372 3626 2619 2619 3417

2364 2765 3237 3577 3857 2765 2765 3632

3698 4439 5566 6100 6646 4675 4675 6358

#### Piano in Vetroceramica Ceramic glass top

Bianco Carrara, Nero Marquinia  
o Marrone Emperador \*  
Carrara White, Marquinia Black  
or Emperador Brown \*

2595 3032 3584 3913 4243 3032 3032 4707



H 20	H 20	H 20	H 20	H 20	H 20	H 20	H 20	H 20
H 100	H 105	H 105	H 105	H 105	H 105	H 130	H 130	H 160
D 170	D 190	D 190	D 210	D 230	D 230	D 130	D 130	D 160
0,30	mc 0,32	mc 0,36	mc 0,46	mc 0,42	mc 0,30	0,30	0,30	mc 0,35
138	164	182	199	212	151	151	151	151

## 0098-3 CONTRACT

### AKY CONTRACT 3 design Emilio Nanni

h 72 w 55 d 55

Struttura tavolo in faggio verniciato, 3 gambe  
Varnished beech table structure, 3 legs

457

Piani consigliati: Ø: cm  
60 / 70 / 80

Recommended tops: Ø:  
cm 60 / 70 / 80



H 80 cm  
W 55 cm  
D 55 cm

Units/Box  
1

Lordo/Gross  
10 kg

mc 0,24

## 0098-4 CONTRACT

### AKY CONTRACT 4 design Emilio Nanni

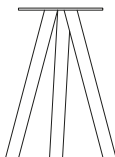
h 72 w 60 d 60

Struttura tavolo in faggio verniciato, 4 gambe  
Varnished beech table structure, 4 legs

477

Piani consigliati: Ø: cm  
80 / 90 / 100; Quadrato:  
cm 80 x 80 / 90 x 90 /  
100 x 100

Recommended tops:  
Ø: cm 80 / 90 / 100; :  
cm 80 x 80 / 90 x 90 /  
100 x 100



H 80 cm  
W 60 cm  
D 60 cm

Units/Box  
1

Lordo/Gross  
12 kg

mc 0,29

## 0099-3 CONTRACT

### AKY CONTRACT 3 MET design Emilio Nanni

h 72 w 55 d 55

INDOOR / OUTDOOR

Struttura tavolo in metallo verniciato, 3 gambe  
Varnished metal table structure, 3 legs

Versione Indoor  
Indoor Version

Versione Outdoor  
Outdoor Version

311

361

Piani consigliati: Ø: cm  
70 / 80 / 90

Recommended tops: Ø:  
cm 70 / 80 / 90



H 83 cm  
W 43 cm  
D 10 cm

Units/Box  
2

Lordo/Gross  
24 kg

mc 0,04

## 0099-3-60 CONTRACT

### AKY CONTRACT 3 MET design Emilio Nanni

h 72 w 50 d 50

INDOOR / OUTDOOR

Struttura tavolo in metallo verniciato, 3 gambe  
Varnished metal table structure, 3 legs

Versione Indoor  
Indoor Version

Versione Outdoor  
Outdoor Version

311

361

Piani consigliati: Ø: cm  
60 / 70

Recommended tops: Ø:  
cm 60 / 70



H 83 cm  
W 43 cm  
D 10 cm

Units/Box  
2

Lordo/Gross  
24 kg

mc 0,04



## 0099-4 CONTRACT

### AKY CONTRACT 4 MET design Emilio Nanni

h 72 w 60 d 60

#### INDOOR / OUTDOOR

Struttura tavolo in metallo verniciato, 4 gambe  
Varnished metal table structure, 4 legs

Piani consigliati: Ø: cm  
100 / 110; Quadrato: cm  
80 x 80 / 90 x 90 / 100  
x 100

Recommended tops: Ø:  
cm 100 / 110; : cm 80 x  
80 / 90 x 90 / 100 x 100



Versione Indoor  
Indoor Version

359

Versione Outdoor  
Outdoor Version

409



H 83 cm  
W 43 cm  
D 10 cm

Units/Box  
2

Lordo/Gross  
24 kg

mc 0,04

## 0121-MET CONTRACT

### AKY FAST FOOD design Emilio Nanni

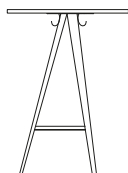
h 108 w 55 d 55

#### INDOOR / OUTDOOR

Struttura tavolo tavolo FAST FOOD in metallo verniciato  
FAST FOOD table table structure in painted metal

Piani consigliati: Ø: cm  
60 / 70; Quadrato: cm 60  
x 60 / 70 x 70

Recommended tops: Ø:  
cm 60 / 70; : cm 60 x  
60 / 70 x 70



Versione Indoor  
Indoor Version

624

Versione Outdoor  
Outdoor Version

694



H 115 cm  
W 50 cm  
D 50 cm

Units/Box  
1

Lordo/Gross  
25 kg

mc 0,29

## 0123-Q

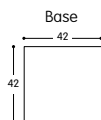
### NIELS TABLE design Massimo Broglio

h 72 w 42 d 42

Struttura tavolo tavolo in frassino massello con piantana in metallo verniciato nero \*  
Table structure in solid ash wood with black painted metal Struttura tavolo \*

Piani consigliati: Quadra-  
to: cm 60 x 60 / 70 x 70  
/ 80 x 80

Recommended tops: :  
cm 60 x 60 / 70 x 70 /  
80 x 80



\* Struttura tavolo in metallo colore nero standard. Per altri colori, richiedere prezzo  
\* Metal table structure in standard black color. For other colors, please request offer



H 75 cm  
W 50 cm  
D 50 cm

Units/Box  
1

Lordo/Gross  
15 kg

mc 0,19

## 0123-R

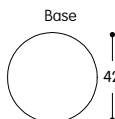
### NIELS TABLE design Massimo Broglio

h 72 w 42 d 42

Struttura tavolo tavolo in frassino massello con piantana in metallo verniciato nero \*  
Table structure in solid ash wood with black painted metal base \*

Piani consigliati: Ø: cm  
60 / 70 / 80

Recommended tops: Ø:  
cm cm 60 / 70 / 80



\* Struttura tavolo in metallo colore nero standard. Per altri colori, richiedere prezzo  
\* Metal table structure in standard black color. For other colors, please request offer



H 75 cm  
W 50 cm  
D 50 cm

Units/Box  
1

Lordo/Gross  
15 kg

mc 0,19

Per finiture e varianti colori vedi pagina 4 del listino / For finishing or colors please consulting page 5 price list

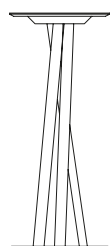
## 0124-Q FAST-FOOD

**NIELS TABLE** design Massimo Broglio

h 110 w 44 d 44

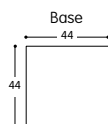
Struttura tavolo in frassino massello con piantana in metallo verniciato nero \*  
Table structure in solid ash wood with black painted metal base \*

547



Piani consigliati: Quadra-  
to: cm 60 x 60 / 70 x 70

Recommended tops: :  
cm 60 x 60 / 70 x 70



\* Struttura tavolo in metallo colore nero standard. Per altri colori, richiedere prezzo  
\* Metal table structure in standard black color. For other colors, please request offer



H 115 cm  
W 50 cm  
D 50 cm

Units/Box  
1

Lordo/Gross  
18 kg

mc 0,29

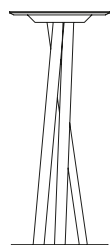
## 0124-R FAST-FOOD

**NIELS TABLE** design Massimo Broglio

h 110 w 44 d 44

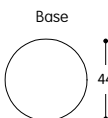
Struttura tavolo in frassino massello con piantana in metallo verniciato nero \*  
Table structure in solid ash wood with black painted metal base \*

547



Piani consigliati: Ø: cm  
60 / 70

Recommended tops: Ø:  
cm cm 60 / 70



\* Struttura tavolo in metallo colore nero standard. Per altri colori, richiedere prezzo  
\* Metal table structure in standard black color. For other colors, please request offer



H 115 cm  
W 50 cm  
D 50 cm

Units/Box  
1

Lordo/Gross  
18 kg

mc 0,29

## 0125-B

**SELF TABLE BASE** design Giacomo Cattani

h 72

**INDOOR / OUTDOOR**

Struttura tavolo in metallo verniciato  
Varnished metal table structure

Versione Indoor \*  
Indoor Version \*

Versione Outdoor \*\*  
Outdoor Version \*\*

301

392



H 75 cm  
W 50 cm  
D 50 cm

Units/Box  
1

Lordo/Gross  
15 kg

mc 0,19



Piani consigliati Ø: cm  
60 / 70; : cm 60 x 60  
/ 70 x 70

Recommended tops Ø:  
cm 60 / 70; : cm 60 x  
60 / 70 x 70

\* Versione INDOOR: aggiungere costo  
piano HPL 0501, piano 0098-5-Contract,

\*\* Versione OUTDOOR: aggiungere costo piano HPL 0501, vetroceramica o lamiera.  
\*\* OUTDOOR Version: add cost for HPL top art. 0501, glass ceramic or metal sheet.

0142

**RAY** Studio Gabbertas

h 75

**INDOOR / OUTDOOR**

Tavolo con struttura in metallo

Table with metal structure



**Piano in legno**  
**Solid wood top**

Frassino naturale, rovere o  
rovere termocotto  
Natural ash, oak or thermotreated oak

Ø 125

Ø 155

3225

4088

**Piano in HPL**  
**HPL top**

HPL \*  
HPL \*

3068

3656

**Piano in marmo**  
**Marble top**

Bianco Carrara \*  
Carrara White \*

3617

4637

Nero Marquinia \*  
Marquinia Black \*

3617

4637

Marrone Emperador \*  
Emperador Brown \*

3715

4852

Bianco Calacatta Vagli Oro \*  
White Calacatta Gold Sifts \*

5245

7578

**Piano in Vetroceramica**  
**Ceramic glass top**

Bianco Carrara, Nero Marquinia  
o Marrone Emperador \*  
Carrara White, Marquinia Black  
or Emperador Brown \*

4033

6029



\* Versione OUTDOOR con piano in HPL, marmo o vetroceramica, sovrapprezzo €145.  
\* OUTDOOR Version with top in HPL, marble or ceramic glass, surcharge €145.



H 75  
W 70  
D 70  
Kg 90  
mc 0,37



H 10  
L 130  
D 130  
mc 0,17

H 10  
L 170  
D 170  
mc 0,29

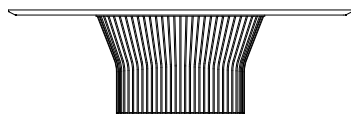
0144

**RAY** Studio Gabbertas

h 75

**INDOOR / OUTDOOR**

Tavolino con struttura  
Table with metal structure



**Piano in legno**  
**Solid wood top**

Frassino naturale, rovere o  
rovere termocotto  
Natural ash, oak or thermotreated oak

200 x 100

220 x 100

240 x 110

260 x 110

3942

4060

4178

4335

**Piano in HPL**  
**HPL top**

HPL \*  
HPL \*

4283

4401

4558

4637

**Piano in marmo**  
**Marble top**

Bianco Carrara \*  
Carrara White \*

4754

4935

5460

5617

Nero Marquinia \*  
Marquinia Black \*

4754

4935

5460

5617

Marrone Emperador \*  
Emperador Brown \*

4912

5107

5676

5892

Bianco Calacatta Vagli Oro \*  
White Calacatta Gold Sifts \*

6068

7460

8402

8754

**Piano in Vetroceramica**  
**Ceramic glass top**

Bianco Carrara, Nero Marquinia  
o Marrone Emperador \*  
Carrara White, Marquinia Black  
or Emperador Brown \*

5363

5598

6911

7205



\* Versione OUTDOOR con piano in HPL, marmo o vetroceramica, sovrapprezzo €180.  
\* OUTDOOR Version with top in HPL, marble or ceramic glass, surcharge €180.



H 75  
W 50  
D 120

Kg 95  
mc 0,45



H 10  
L 110  
P 210  
mc 0,23

H 10  
L 110  
P 230  
mc 0,25

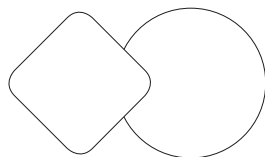
H 10  
L 120  
P 250  
mc 0,30

H 10  
L 120  
P 270  
mc 0,32

## 0098-5-CONTRACT

AKY design Emilio Nanni

Top in frassino massello, spessore 32 mm  
Solid ash top, thickness 32 mm



Bordo / Edge

WH

cm 60 x 60 massello / solid	418
cm 70 x 70 massello / solid	452
cm 80 x 80 massello / solid	615
cm 90 x 90 impiallacciato / veneered	642
cm 100 x 100 impiallacciato / veneered	718

Ø cm 60 massello / solid	418
Ø cm 70 massello / solid	452
Ø cm 80 massello / solid	615
Ø cm 90 impiallacciato / veneered	642
Ø cm 100 impiallacciato / veneered	718

Prezzi colori standard. Per qualsiasi altro colore, maggiorazione 30€ /  
Prices for standard colors. For any other color, 30€ surcharge



Units/Box  
1

9 kg  
mc 0,021

11 kg  
mc 0,028

14,5 kg  
mc 0,036

16 kg  
mc 0,045

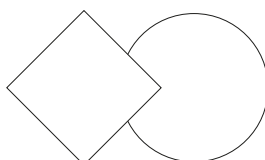
20 kg  
mc 0,06

PIANI / TOPS

## 0099-5-CONTRACT

AKY design Emilio Nanni

Top in legno massello, spessore 25 mm  
Solid wood top, thickness 25 mm



Bordo / Edge

ZA

	Faggio massello Solid beech	Frassino massello Solid ash	Rovere massello Solid oak
cm 60 x 60 / Ø cm 60 massello / solid	264	284	284
cm 70 x 70 / Ø cm 70 massello / solid	323	362	362
cm 80 x 80 / Ø cm 80 massello / solid	392		
cm 90 x 90 / Ø cm 90 impiallacciato / veneered	483		
cm 100 x 100 / Ø cm 100 impiallacciato / veneered	718		

Prezzi colori standard. Per qualsiasi altro colore, maggiorazione 30€ /  
Prices for standard colors. For any other color, 30€ surcharge



Units/Box  
1

9 kg  
mc 0,021

11 kg  
mc 0,028

14,5 kg  
mc 0,036

16 kg  
mc 0,045

20 kg  
mc 0,06

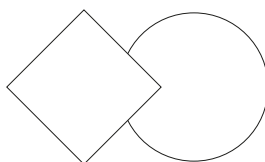
## 0501

PIANI HPL

HPL TOPS

INDOOR / OUTDOOR

Top in stratificati HPL, spessore 10 mm  
Laminated HPL tops, thickness 10 mm



Bordi / Edges

ZA

B

WH

	Cat. G	Cat. H	Cat. I	Cat. L	Cat. M
cm 59 x 59 / Ø 59	175	178	218	260	315
cm 69 x 69 / Ø 69	238	243	264	452	402
cm 79 x 79 / Ø 79	278	287	290	586	480



Units/Box  
1

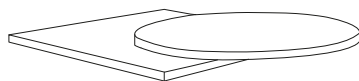
H 2 P 60 D 60  
6 kg  
0,07

H 2 P 70 D 70  
6,5 kg  
0,09

H 2 P 80 D 80  
7 kg  
0,012

## 0502 PIANI IMPIALLACIATI VENEREED TOPS

Top in faggio impiallacciato, spessore 25 mm  
Beech veneered tops, thickness 25 mm



Bordo / Edge

ZA

cm 60 x 60	217
cm 70 x 70	230
cm 80 x 80	245
cm 90 x 90	297
cm 120 x 80 / 120 x 90	340
cm 140 x 80 / 140 x 90	397



Units/Box  
1

12 kg  
mc 0,021

12,5 kg  
mc 0,028

13 kg  
mc 0,036

14 kg  
mc 0,045

15 kg  
0,055

16 kg  
0,060

Ø cm 60	263
Ø cm 70	301
Ø cm 80	340
Ø cm 90	388
Ø cm 100	504

6,5 kg  
mc 0,021

7 kg  
mc 0,028

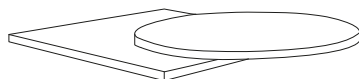
7,5 kg  
mc 0,036

8 kg  
mc 0,045

9 kg  
0,055

## 0503 PIANI VETROCERAMICA CERAMIC GLASS TOPS INDOOR / OUTDOOR

Top in vetroceramica, spessore 14 mm  
Top in ceramic glass, thickness 14 mm



Bordi / Edges

ZA

WH

cm 60 x 60	417
cm 70 x 70	594
cm 80 x 80	1005
cm 90 x 90	1135



Units/Box  
1

13 kg  
mc 0,021

18 kg  
mc 0,028

23 kg  
mc 0,036

29 kg  
mc 0,045

Ø cm 60	417
Ø cm 70	594
Ø cm 80	1005
Ø cm 90	1135

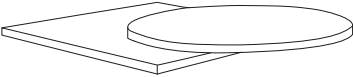
10 kg  
mc 0,021

14 kg  
mc 0,028

18 kg  
mc 0,036

23 kg  
mc 0,045

0504  
PIANI MARMO  
MARBLE TOPS  
INDOOR / OUTDOOR  
Top in marmo, spessore 20 mm  
Marble top, thickness 20 mm




Bordi / Edges

ZA

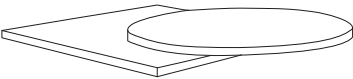
B

WH

	Bianco carrara Carrara White	Nero Marquinia Marquinia black	Marrone Empe- rador Emperador brown	Bianco Calacatta Calacatta white	<div> Units/Box 1</div>
cm 60 x 60	241	323	351	554	20 kg mc 0,021
cm 70 x 70	339	457	495	829	28 kg mc 0,028
cm 80 x 80	629	833	888	1632	36 kg mc 0,036
cm 90 x 90	649	872	946	1700	49 kg mc 0,045

Ø cm 60	241	323	351	554	15 kg mc 0,021
Ø cm 70	339	457	495	829	22 kg mc 0,028
Ø cm 80	629	833	888	1632	29 kg mc 0,036
Ø cm 90	649	872	946	1700	36 kg mc 0,045


0505  
PIANI INOX VERNICIATO  
VARNISHED INOX TOPS  
INDOOR / OUTDOOR  
Top in inox o inox verniciato, spessore 12 mm  
Inox or varnished inox top, thickness 12 mm



Bordi / Edges

ZA

B

		<div> Units/Box 1</div>
cm 60 x 60	323	12 kg mc 0,021
cm 70 x 70	387	13 kg mc 0,028
cm 80 x 80	455	14 kg mc 0,036
cm 90 x 90	585	15 kg mc 0,045

Ø cm 60	329	11 kg mc 0,021
Ø cm 70	414	12 kg mc 0,028
Ø cm 80	503	13 kg mc 0,036
Ø cm 90	633	14 kg mc 0,045

## BORDI E FINITURE PIANI HPL

### Categoria G\*

Unicolor Bianco - anima nera - sp.10 mm  
Unicolor Magnolia 0733 - anima nera - sp.10 mm  
Unicolor Beige 0624 - anima nera - sp.10 mm  
Unicolor Tortora 1027 - anima nera - sp.10 mm  
Unicolor Moka 0648 - anima nera - sp.10 mm  
Unicolor Nero - anima nera - sp.10 mm  
Unicolor Antracite 0077 - anima nera - sp.10 mm  
Unicolor Grigio pastello 0074 - anima nera - sp.10 mm

### Categoria H

Finitura legno f. Aleve' 4604 - anima marrone - sp.10 mm  
Finitura legno f. Aleve' 4606 - anima marrone - sp.10 mm  
Finitura legno f. Aleve' 4384 - anima nera - sp.10 mm  
Finitura Ardesia 1049 f. Moon - anima nera - sp.10 mm  
Finitura Pietra 5125 f. Moon - anima nera - sp.10 mm  
Finitura Cemento 5142 f. Moon - anima nera - sp.10 mm  
Finitura Cemento 5127 f. Moon - anima nera - sp.10 mm

### Categoria I\*

Unicolor Bianco 0001 - anima bianca - sp.10 mm  
Unicolor Beige 0666 - anima beige - sp.10 mm  
Unicolor Grigio 0738 - anima grigia - sp.10 mm  
Unicolor Mattone 0542 - anima mattone - sp.10 mm  
Unicolor Verdone 0760 - anima verdone - sp.10 mm  
Unicolor Tortora/Sabbia 0735 - anima tortora/sabbia - sp.10 mm  
Unicolor Ghiaccio 0527 - anima ghiaccio - sp.10 mm

### Categoria L\*

ALU-COMPACT 0085 Bianco - anima nera + alluminio - sp.10 mm  
ALU-COMPACT 0743 Grigio pietra chiaro - anima nera + alluminio - sp.10 mm  
ALU-COMPACT 0263 Grigio metallizzato - anima nera + alluminio - sp.10 mm  
ALU-COMPACT 0077 Antracite - anima nera + alluminio - sp.10 mm  
ALU-COMPACT 0080 Nero - anima nera + alluminio - sp.10 mm  
ALU-COMPACT 0792 Corten - anima nera + alluminio - sp.10 mm

### Categoria M\*

FENIX NTM nero Ingo 0720 - anima nera - sp.10 mm  
FINITURA MARMO f. 5547 - anima bianca - sp.10 mm

## EDGE AND COLORS HPL TOP

### G category\*

Unicolor White - black core - thick.10 mm  
Unicolor Magnolia 0733 - black core - thick.10 mm  
Unicolor Beige 0624 - black core - thick.10 mm  
Unicolor Tortora 1027 - black core - thick.10 mm  
Unicolor Moka 0648 - black core - thick.10 mm  
Unicolor Black - black core - thick.10 mm  
Unicolor Anthracite 0077 - black core - thick.10 mm  
Unicolor Pastel Grey 0074 - black core - thick.10 mm

### H category

Wood finish f. Aleve' 4604 - brown core - thick.10 mm  
Wood finish f. Aleve' 4606 - brown core - thick.10 mm  
Wood finish f. Aleve' 4384 - black core - thick.10 mm  
Slate finish 1049 f. Moon - black core - thick.10 mm  
Stone finish 5125 f. Moon - black core - thick.10 mm  
Cement finish 5142 f. Moon - black core - thick.10 mm  
Cement finish 5127 f. Moon - black core - thick.10 mm

### I category\*

Unicolor White 0001 - white core - sp.10 mm  
Unicolor Beige 0666 - beige core - sp.10 mm  
Unicolor Grey 0738 - grey core - sp.10 mm  
Unicolor Brick 0542 - brick core - sp.10 mm  
Unicolor Green 0760 - green core - sp.10 mm  
Unicolor Tortora/Sabbia 0735 - tortora/sand core - sp.10 mm  
Unicolor Ice 0527 - ice core - sp.10 mm

### L category\*

ALU-COMPACT 0085 White - black core + aluminium - thick.10 mm  
ALU-COMPACT 0743 Light stone grey - black core + aluminium - thick.10 mm  
ALU-COMPACT 0263 Metallic grey - black core + aluminium - thick.10 mm  
ALU-COMPACT 0077 Anthracite - black core + aluminium - thick.10 mm  
ALU-COMPACT 0080 Black - black core + aluminium - thick.10 mm  
ALU-COMPACT 0792 Corten - black core + aluminium - thick.10 mm

### M category\*

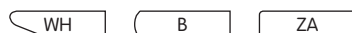
FENIX NTM black Ingo 0720 - black core - thick.10 mm  
MARBLE FINISH f. 5547 - white core - thick.10 mm



### \* VERSIONE OUTDOOR / OUTDOOR VERSION

con trattamento cataforesi o zincatura / with cataphoresis treatment or galvanized

Bordi / Edges







[www.traba.it](http://www.traba.it)