

Customer Churn Analysis

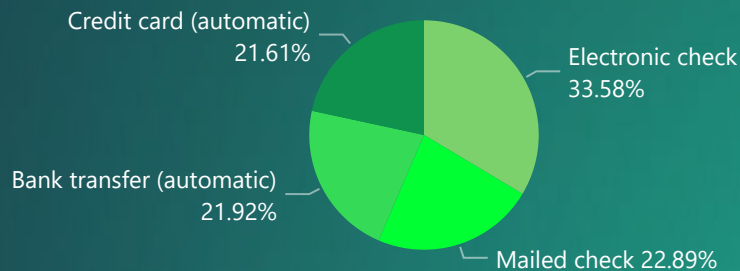
Male

Female

Number Of Customers

7043

Departments



Maximum Monthly Charges

119

Minimum Monthly Charges

18

Number Of Churns

1869

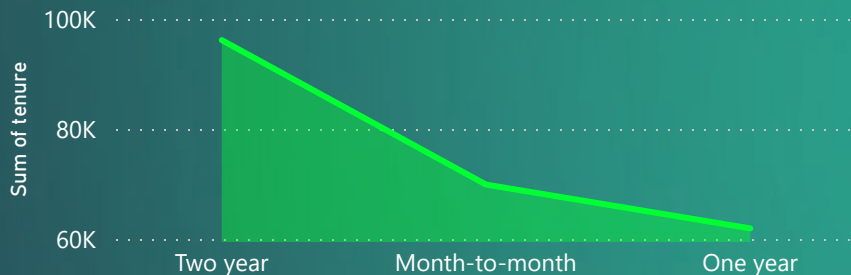
Average Monthly Charges

65

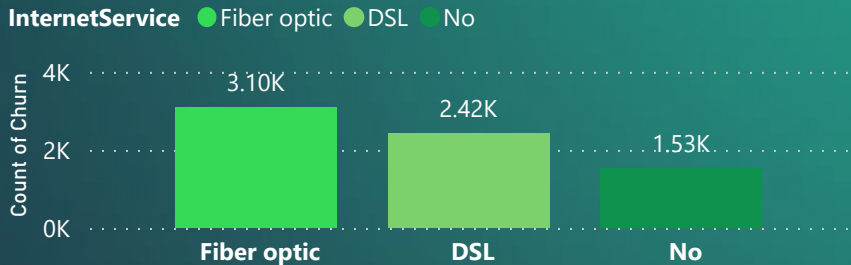
Chuns By Tennure And Payment Method

Contract	Bank transfer (automatic)	Credit card (automatic)	Electronic check	Mailed check	Total
Month-to-month	589	543	1850	893	3875
One year	391	398	347	337	1473
Two year	564	581	168	382	1695
Total	1544	1522	2365	1612	7043

Sum of tenure by Contract

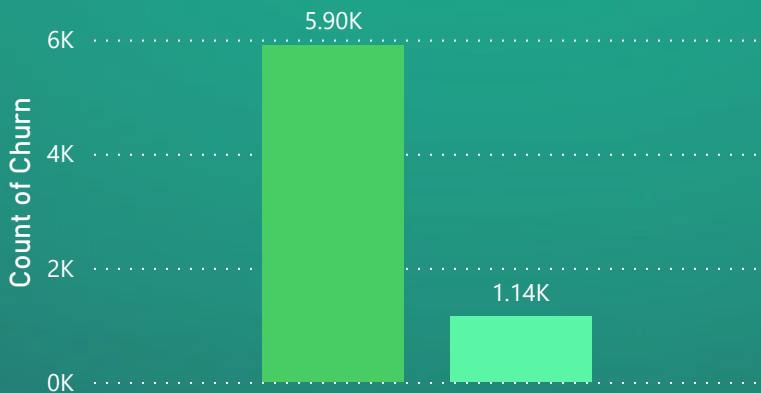


Churn By Internet Service



Churn By Senior Citizen

Senior Citi... ● No ● Yes



Churn By Gender

Gender ● Male ● Female

