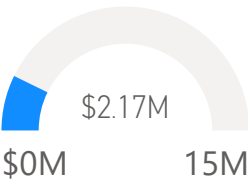
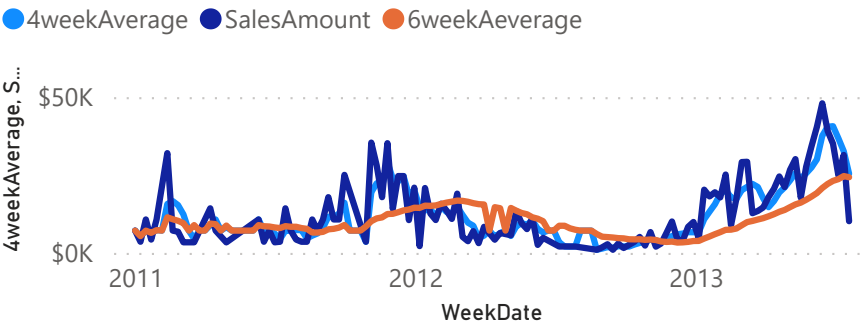


SalesAmount and Goal



4weekAverage, SalesAmount and 6weekAeaverage by WeekDate



31/12/2010 17/07/2013



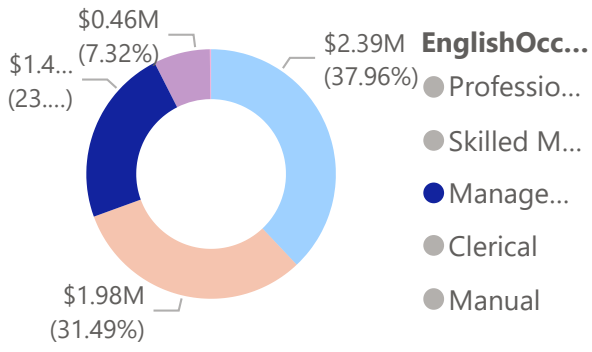
CountryRegionCode

- ☐ AU
- ☐ CA
- ☐ DE
- ☐ FR
- ☐ GB
- ☒ US

\$375.1K

SumIfMaleAndNoChildren

SalesAmount by EnglishOccupation



SalesAmount by StateProvinceName



Manag...

First EnglishOccupation

Sales re...

Title

\$596.7...

Average

F



	SalesAmount
[-] Aaron	\$85,012.9342
[-] Adams	\$117.96
+ 2013	\$117.96
[-] Alexander	\$69.99
+ 2013	\$69.99
+ Allen	\$3,399.99
+ Baker	\$1,750.98
[-] Bryant	\$133.96
+ 2013	\$133.96
+ Butler	\$14.98
+ Campbell	\$1,155.48
+ Carter	\$39.98
+ Chen	\$39.98
+ Coleman	\$61.96
+ Collins	\$6,047.32
+ Diaz	\$6,029.57
+ Edwards	\$94.48
+ Evans	\$2,433.04
+ Flores	\$1,538.5582
+ Foster	\$4,912.47
+ Gonzales	\$1,810.46
+ Gonzalez	\$132.97
+ Green	\$27.28
+ Griffin	\$71.58
+ Hall	\$28.99
+ Hayes	\$3,112.97
+ Henderson	\$27.28
+ Hernandez	\$94.48
+ Hill	\$35.96
+ Hughes	\$4,456.1382
+ Jai	\$574.98
+ Jenkins	\$119.98
+ King	\$4,758.03
+ Kumar	\$2,049.0982
+ Lal	\$2,309.97
Total	\$29,358,677.2207

