

Sales DashBoard

Product

All

City

All

MONTH

☐ January

☐ February

☐ March

☐ April

☐ May

☐ June

☐ July

DAY

☐ Sunday

☐ Monday

☐ Tuesday

☐ Wednesday

☐ Thursday

☐ Friday

☐ Saturday



REVENUE

34.49M



SALES QUANTITY

209K



TOTAL COST

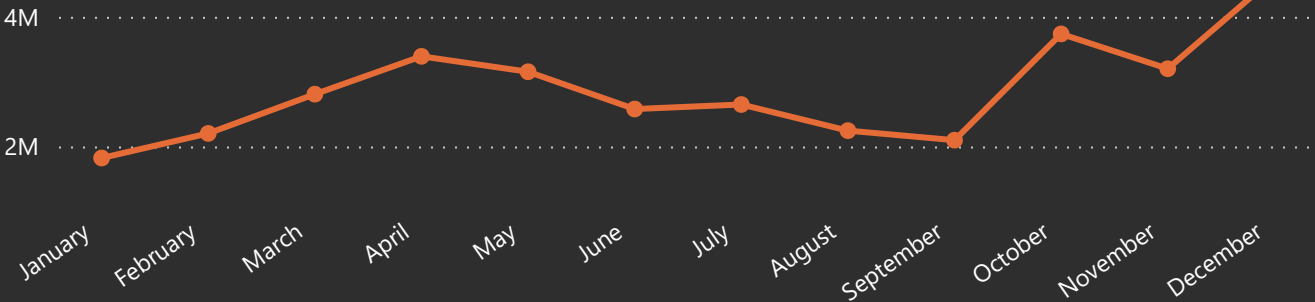
34.29M



PROFIT MARGIN

58.83%

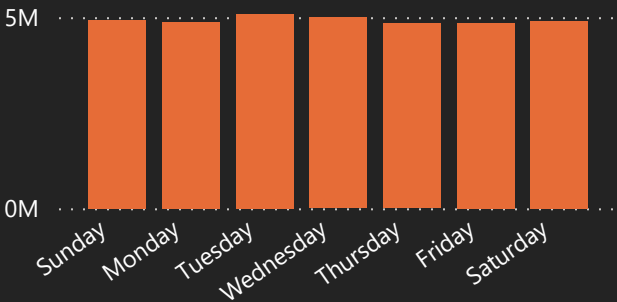
Sales of The Month




Top 5 Cities By Sales



Weekly Sales Distribution By Weekday



Top 5 Products By Sales Count



Top 5 Best Selling Products

