

Midterm Styleguide

Please note:

My pages will follow a similar, somewhat consistent layout, as my website is mainly story-based. However, I plan to integrate some interesting, different elements here and there for the user to view and select. Below you will find the elements I plan to incorporate in my site, including but not limited to: buttons, colors, input boxes, images, and more!

Elements:

BEGIN

NEXT

BACK

SAVE

RESTART

Name

Email

Select * Note about this selection

This is blue, one of the key colors of this site.


This is red, another key color.

Here is green, the third key color.

Finally we have black, the last key color.

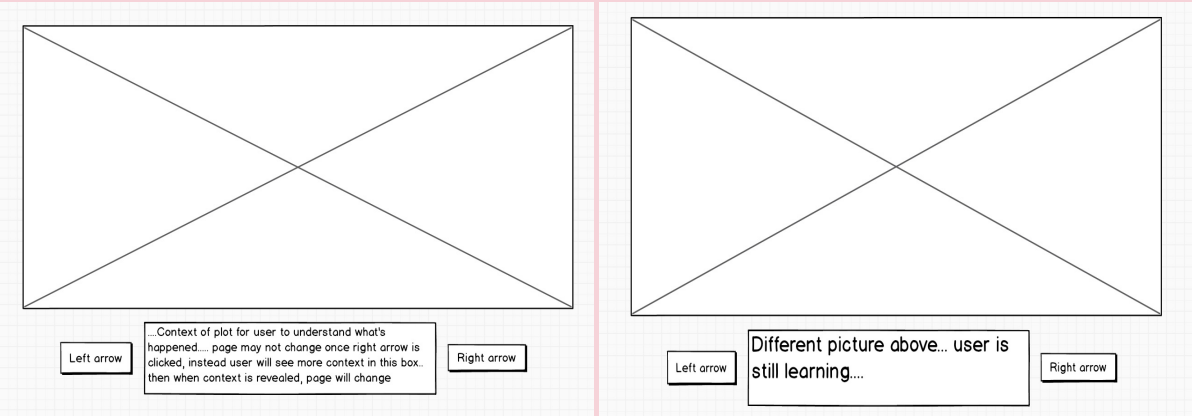
to add an audio source clue

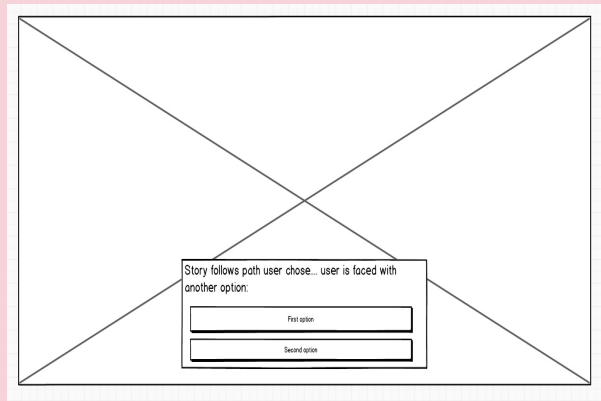
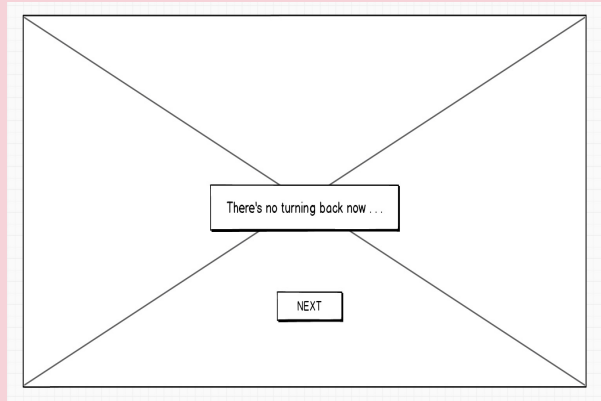
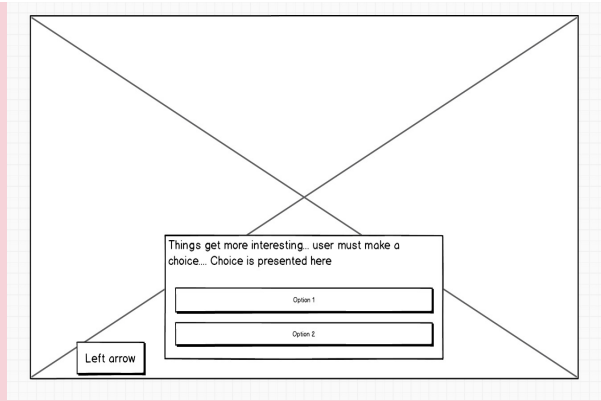
to add a video



to add an image

Wireframe mockups:





Ideas:

Here's some context about my interactive site, Esoteren... The word "Esoteren" comes from the adjective "esoteric", which is defined as: intended for or likely to be understood by only a small number of people with a specialized knowledge or interest. Esoteren is the name of the resistance band that the user joins upon starting the game.

User is woken up by a member of the resistance, told he/she was unconscious above ground, where it was too dangerous. Resistance explains the story of how the man-eating bots came to be, how mankind was demolished, and how there is a way to fight back . . . through knowledge. The goal of the game is to attain the knowledge by making the right decisions and to use it to find and kill the main bot monster.