

UBER TAXI FARE ANALYSIS DASHBOARD

\$2.27M

TOTAL FARE AMOUNT

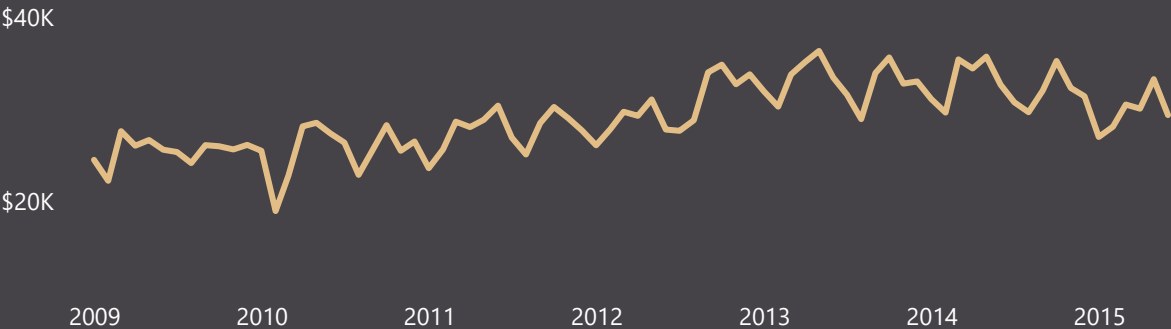
200K

TOTAL TRIPS

337K

TOTAL PASSENGER

FARE AMOUNT BY DATE



\$11.4

AVG FARE PER TRIP


\$6.7

AVG FARE PER PASSENGER

20.90

AVG DISTANCE PER TRIP

TOTAL TRIPS BY PASSENGER



2009

2010

2011

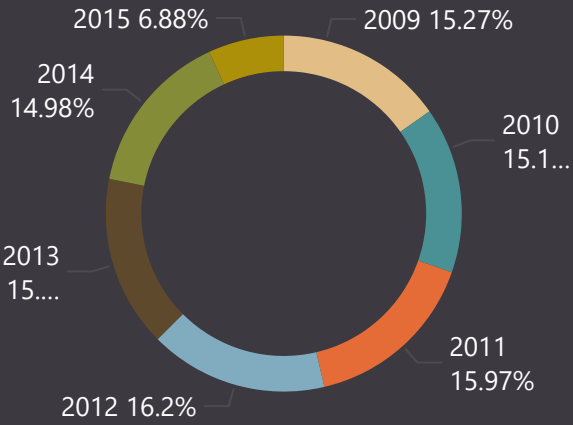
2012

2013

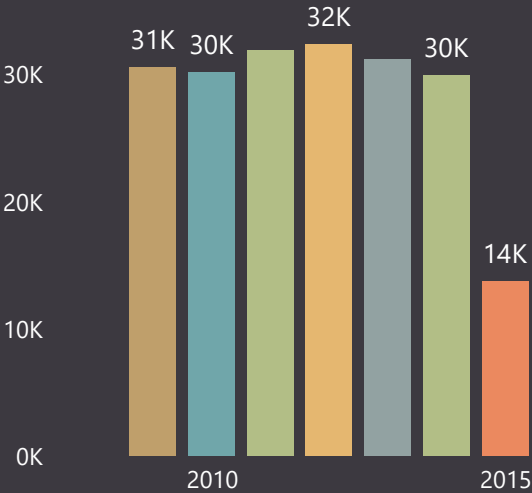
2014

2015

TOTAL TRIPS BY DATE



TOTAL TRIPS BY YEAR



Identity Number	Year	Month	Day	Total Fare Amount(\$)	Total Trips Taken	Total Passenger
93973	2009	January	1	32.65	1	3
375453	2009	January	1	4.90	1	1
1714664	2009	January	1	6.50	1	2
2388476	2009	January	1	5.70	1	2
3069086	2009	January	1	5.00	1	1
3587367	2009	January	1	17.30	1	1
3655020	2009	January	1	5.30	1	3
6014336	2009	January	1	17.70	1	2
6885690	2009	January	1	6.90	1	1
8688426	2009	January	1	10.60	1	2
9494962	2009	January	1	4.50	1	5
Total				2,271,991.05	200000	336907