

ITE 1 - MIDTERM PROJECT: Student Profile Portfolio




Project Overview

Create a **ONE-PAGE STUDENT PROFILE PORTFOLIO** that showcases your personal information using HTML and CSS. This project will demonstrate your understanding of basic web development concepts including HTML structure, CSS styling, Flexbox layout, and hover effects.

CRITICAL REQUIREMENTS - READ CAREFULLY

NO AI TOOLS ALLOWED

THIS IS AN INDIVIDUAL CODING PROJECT - YOU MUST WRITE ALL CODE YOURSELF

-  **DO NOT** use ChatGPT, Claude, Copilot, or ANY AI coding assistants
-  **DO NOT** copy and paste code from AI-generated sources
-  **DO NOT** use AI to generate your HTML or CSS code





I WILL NOTICE AI-GENERATED CODE. AI code has distinct patterns, styling choices, and structure that are easy to identify. Projects that show evidence of AI assistance will receive:

- **Possible zero grade** for complete AI-generated work

PROJECTS CODED BY STUDENTS THEMSELVES WILL RECEIVE BONUS POINTS

Students who clearly demonstrate original, hand-coded work will receive **+10 bonus points** for genuine effort and learning.

What you CAN use:

-  Class notes and sample code from our lessons
-  MDN Web Docs, W3Schools for reference
-  The midterm sample hover code provided in class
-  Asking me questions during class or consultation

Your code should show YOUR learning journey - including any mistakes you make and fix. That's how I know it's authentic!

Computer Lab Access

You can use our **COMPUTER LAB** during scheduled lab time to work on your project:

You have NO EXCUSE for not completing this project. Lab access is available to everyone.

Learning Objectives

By completing this project, you will demonstrate your ability to:

- Write clean, semantic HTML code
 - Apply CSS styling and layout techniques
 - Use Flexbox for responsive layouts
 - Implement interactive hover effects
 - Organize files in a proper folder structure
-

Required Content

Your portfolio must include the following information:

Personal Information

- **Full Name**
- **Profile Picture** (FORMAL PICTURE of yourself - professional looking)
- **Program/Course** (e.g., "BS Computer Science")
- **Year Level** (e.g., "2nd Year")
- **Student ID Number**
- **Email Address**
- **Phone Number** (optional)

About Section

- **Short Bio/Introduction** (3-5 sentences about yourself)
- **Career Goals** (1-2 sentences about your future plans)

Lists

- **Skills** (at least 5 skills - e.g., HTML, CSS, JavaScript, Python, etc.)
- **Hobbies/Interests** (at least 3 items)
- **Favorite Subjects** (at least 3 subjects)

Links

- **Social Media Links** (GitHub, LinkedIn, Facebook, etc.)

IMPORTANT FILE NAMING:

- Main folder: **LASTNAME_MIDTERM_PROJECT** (all capital letters)
- HTML file must be named **index.html**
- CSS folder must be named **css**
- Images folder must be named **images**

Submission Checklist

Before submitting, make sure:

<input type="checkbox"/>	I wrote ALL the code myself (NO AI)
<input type="checkbox"/>	All required content is included
<input type="checkbox"/>	Folder is named correctly: LASTNAME_MIDTERM_PROJECT
<input type="checkbox"/>	HTML file is named index.html
<input type="checkbox"/>	CSS file is in a css folder named style.css
<input type="checkbox"/>	My formal picture is in an images folder

<input type="checkbox"/>	Flexbox layout is properly implemented
<input type="checkbox"/>	Profile image is displaying correctly
<input type="checkbox"/>	No broken links or missing images
<input type="checkbox"/>	Code is properly indented and organized
<input type="checkbox"/>	All hover effects are working
<input type="checkbox"/>	Tested in a web browser

Submission Instructions

Where to Submit:

Find the folder of your **respective section** in **GOOGLE DRIVE**.

Link:

https://drive.google.com/drive/folders/1FmTDkQOvMDxmop6rRrpOL3EEzhHjpzo7?usp=drive_link

Upload your **complete project folder**:

Example:

- DELA_CRUZ_MIDTERM_PROJECT
- SANTOS_MIDTERM_PROJECT
- REYES_MIDTERM_PROJECT

What to Include inside your folder:

- index.html file
- css folder with style.css
- images folder with your profile picture
- All other assets needed for your project

DEADLINE:

November 22, 2024 Until MIDNIGHT (11:59 PM)

NO LATE SUBMISSIONS ACCEPTED

gudlak guys HEHEHEHE 😊