

INCOME-TAX RULES, 1962

¹FORM NO. 15G

[See section 197A(1), 197A(1A) and rule 29C]

Declaration under section 197A(1) and section 197A(1A) to be made by an individual or a person (not being a company or firm) claiming certain incomes without deduction of tax

PART I

1. Name of Assessee (Declarant)		2. PAN of the Assessee ¹	
3. Status ²	4. Previous year(P.Y.) ³ (for which declaration is being made)		5. Residential Status ⁴
6. Flat/Door/Block No.	7. Name of Premises	8. Road/Street/ Lane	9. Area/Locality
10. Town/City/District	11. State	12. PIN	13. Email
14. Telephone No. (with STD Code) and Mobile No.		15 (a) Whether assessed to tax under the Income-tax Act, 1961 ⁵ : <div style="display: inline-block; width: 100px; text-align: center;"> Yes <input type="checkbox"/> </div> <div style="display: inline-block; width: 100px; text-align: center;"> No <input type="checkbox"/> </div>	
		(b) If yes, latest assessment year for which assessed	
16. Estimated income for which this declaration is made		17. Estimated total income of the P.Y. in which income mentioned in column 16 to be included ⁶	
18. Details of Form No. 15G other than this form filed during the previous year, if any ⁷			
Total No. of Form No. 15G filed		Aggregate amount of income for which Form No.15G filed	
19. Details of income for which the declaration is filed			
Sl. No.	Identification number of relevant investment/ account, etc. ⁸	Nature of income	Section under which tax is deductible
			Amount of income

.....
*Signature of the Declarant*⁹

Declaration/Verification¹⁰

*I/We..... do hereby declare that to the best of *my/our knowledge and belief what is stated above is correct, complete and is truly stated. *I/We declare that the incomes referred to in this form are not includible in the total income of any other person under sections 60 to 64 of the Income-tax Act, 1961. *I/We further declare that the tax *on my/our estimated total income including *income/incomes referred to in column 16 *and aggregate amount of *income/incomes referred to in column 18 computed in accordance with the provisions of the Income-tax Act, 1961, for the previous year ending on relevant to the assessment year will be *nil*. *I/We also declare that *my/our *income/incomes referred to in column 16 *and the aggregate amount of *income/incomes referred to in column 18 for the previous year ending on relevant to the assessment year will not exceed the maximum amount which is not chargeable to income-tax.

Place:

Date:

.....
*Signature of the Declarant*⁹

1. Substituted by IT (Fourteenth Amdt.) Rules 2015, w.e.f. **1-10-2015**. Earlier Form No. 15G was inserted by the IT (Fifth Amdt.) Rules, 1982, w.e.f. 21-6-1982 and later on amended by the IT (Fifth Amdt.) Rules, 1989, w.r.e.f. 1-4-1988, IT (Fourteenth Amdt.) Rules, 1990, w.e.f. 20-11-1990 and IT (Twelfth Amdt.) Rules, 2002, w.e.f. 21-6-2002 and substituted by the IT (Eighth Amdt.) Rules, 2003, w.e.f. 9-6-2003 and IT (Second Amdt.) Rules, 2013, w.e.f. 19-2-2013.

PART II

[To be filled by the person responsible for paying the income referred to in column 16 of Part I]

1. Name of the person responsible for paying		2. Unique Identification No. ¹¹	
3. PAN of the person responsible for paying	4. Complete Address		5. TAN of the person responsible for paying
6. Email	7. Telephone No. (with STD Code) and Mobile No.		8. Amount of income paid ¹²
9. Date on which Declaration is received (DD/MM/YYYY)		10. Date on which the income has been paid/credited (DD/MM/YYYY)	

Place:

Date:

.....

*Signature of the person responsible for paying
the income referred to in column 16 of Part I*

*Delete whichever is not applicable.

¹As per provisions of section 206AA(2), the declaration under section 197A(1) or 197A(1A) shall be invalid if the declarant fails to furnish his valid Permanent Account Number (PAN).

²Declaration can be furnished by an individual under section 197A(1) and a person (other than a company or a firm) under section 197A(1A).

³The financial year to which the income pertains.

⁴Please mention the residential status as per the provisions of section 6 of the Income-tax Act, 1961.

⁵Please mention "Yes" if assessed to tax under the provisions of Income-tax Act, 1961 for any of the assessment year out of six assessment years preceding the year in which the declaration is filed.

⁶Please mention the amount of estimated total income of the previous year for which the declaration is filed including the amount of income for which this declaration is made.

⁷In case any declaration(s) in Form No. 15G is filed before filing this declaration during the previous year, mention the total number of such Form No. 15G filed along with the aggregate amount of income for which said declaration(s) have been filed.

⁸Mention the distinctive number of shares, account number of term deposit, recurring deposit, National Savings Schemes, life insurance policy number, employee code, etc.

⁹Indicate the capacity in which the declaration is furnished on behalf of a HUF, AOP, etc.

¹⁰Before signing the declaration/verification, the declarant should satisfy himself that the information furnished in this form is true, correct and complete in all respects. Any person making a false statement in the declaration shall be liable to prosecution under section 277 of the Income-tax Act, 1961 and on conviction be punishable-

- (i) in a case where tax sought to be evaded exceeds twenty-five lakh rupees, with rigorous imprisonment which shall not be less than six months but which may extend to seven years and with fine;
- (ii) in any other case, with rigorous imprisonment which shall not be less than three months but which may extend to two years and with fine.

¹¹The person responsible for paying the income referred to in column 16 of Part I shall allot a unique identification number to all the Form No. 15G received by him during a quarter of the financial year and report this reference number along with the particulars prescribed in

rule 31A(4)(vii) of the Income-tax Rules, 1962 in the TDS statement furnished for the same quarter. In case the person has also received Form No.15H during the same quarter, please allot separate series of serial number for Form No.15G and Form No.15H.

¹²The person responsible for paying the income referred to in column 16 of Part I shall not accept the declaration where the amount of income of the nature referred to in sub-section (1) or sub-section (1A) of section 197A or the aggregate of the amounts of such income credited or paid or likely to be credited or paid during the previous year in which such income is to be included exceeds the maximum amount which is not chargeable to tax. For deciding the eligibility, he is required to verify income or the aggregate amount of incomes, as the case may be, reported by the declarant in columns 16 and 18.

A Simple PDF File

This is a small demonstration .pdf file -

just for use in the Virtual Mechanics tutorials. More text. And more text. And more text. And more text. And more text.

And more text. And more text. And more text. And more text. And more text. And more text. Boring, zzzzz. And more text. And more text. And more text. And more text. And more text. And more text. And more text.

And more text. And more text. And more text. And more text. And more
text. And more text. And more text. Even more. Continued on page 2 ...

Simple PDF File 2

...continued from page 1. Yet more text. And more text. And more text.
And more text. And more text. And more text. And more text. And more
text. Oh, how boring typing this stuff. But not as boring as watching
paint dry. And more text. And more text. And more text. And more text.
Boring. More, a little more text. The end, and just as well.

How to Download Our Manuals in PDF

There is an easy way to save a PDF copy of our manuals. To get started, visit the [Manuals and Guides](#) and select the manual you wish to download. Follow the steps below to save a PDF version:

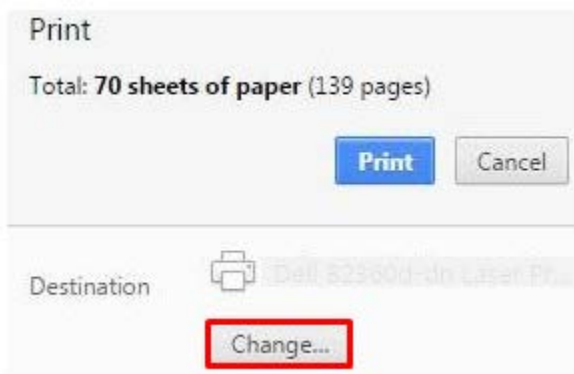
1. Click “Print Manual.”



2. Once the page loads with the print version of the manual you selected, click “Print.”



3. **Chrome only:** A Print Preview box will appear. Under “Destination,” click “Change.”

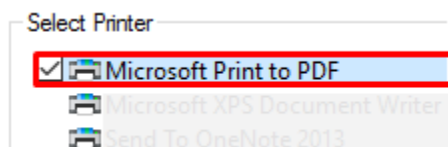


4. Select “Save as PDF” or “Microsoft Print to PDF.”

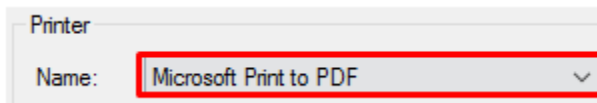
Chrome:



Internet Explorer:

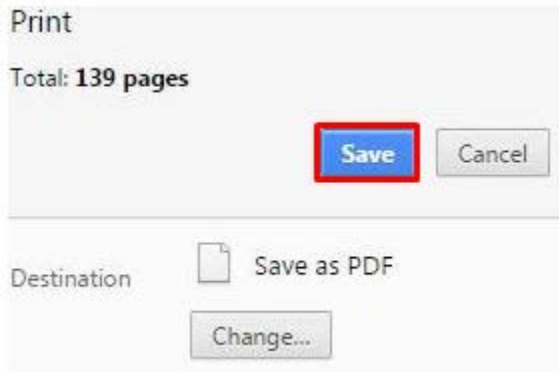


Firefox:

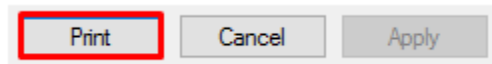


5. Click “Save,” “Print,” or “OK.”

Chrome:



Internet Explorer:



Firefox:



6. On the “Save As” screen, select the location where you want to save the file.



7. Type a file name for this document. (You may either save it as the default file name or enter a file name to your liking.)



8. Click “Save.”

