

Filter by City

All

Filter by Room Type

All

Jul 22

Jun 22

May 22

Select all

W 23

W 24

W 25

W 26

W 27

Revenue
553.93M

RevAPR
7,304

DSRN
2,528



-0.15



0.19



0.00

Occupancy, %

57.60%

ADR

12.68K

Realisation, %

70.05%



0.18



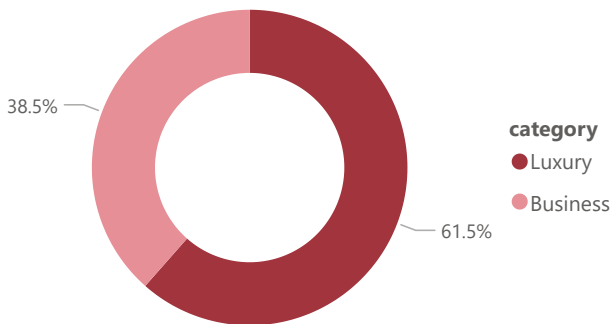
0.01



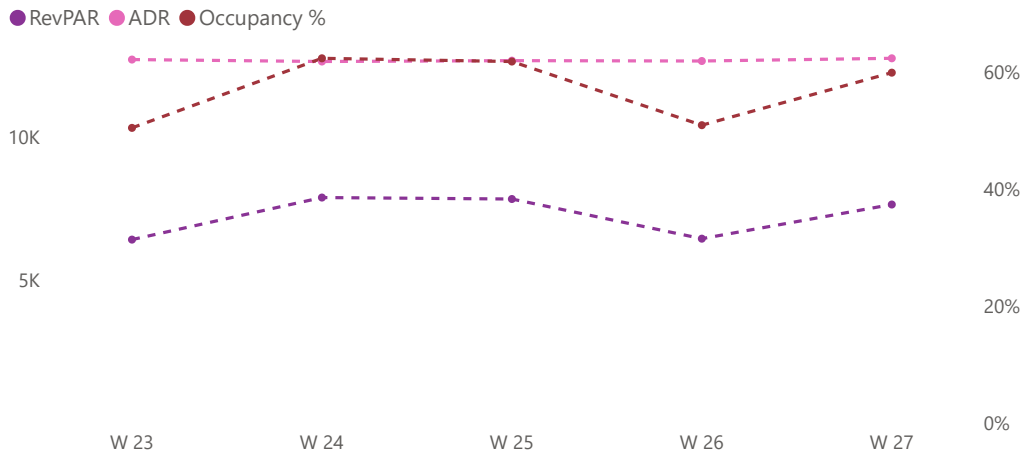
0.01

Day Type	RevPAR	Occupancy %	ADR	Realisation %
Weekend	7,794.43	61.49%	12676	70.37%
Weekday	7,125.61	56.18%	12683	69.93%
Total	7,303.96	57.60%	12681	70.05%

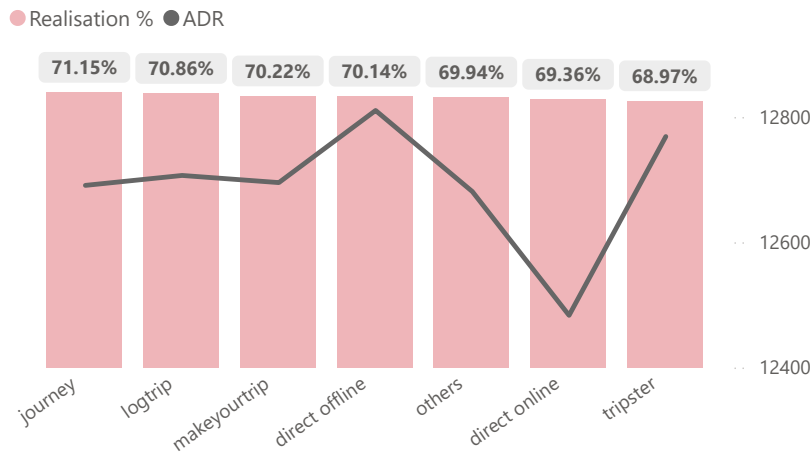
% Revenue by category



Trends by Key Metrics



Realisation % and ADR by booking_platform



Property Key Metrics

property_id	property_name	city	Revenue	Total Bookings	RevPA R	Occupancy %	ADR	DSRN	DBRN	DURN	Realisation %	Cancellation %	Average Rating
19558	Atliq Grands	Bangalore	17M	1414	5,428	44.05%	12323	107	47	32	68.32%	26.17%	2.39
19559	Atliq Exotica	Bangalore	20M	1537	6,943	53.93%	12874	95	51	37	72.54%	23.03%	3.00
19560	Atliq City	Bangalore	26M	1933	8,918	65.08%	13702	99	64	44	67.67%	27.32%	4.26
19561	Atliq Blu	Bangalore	24M	1851	6,719	52.74%	12741	117	62	43	70.18%	24.15%	3.11
19562	Atliq Bay	Bangalore	27M	1869	9,214	64.90%	14199	96	62	44	70.89%	24.08%	4.25
19563	Atliq Palace	Bangalore	22M	1770	6,781	53.64%	12642	110	59	41	69.44%	25.82%	3.03
16558	Atliq Grands	Delhi	12M	1022	7,457	65.51%	11382	52	34	23	68.20%	26.32%	4.21
16560	Atliq City	Delhi	18M	1523	6,314	53.44%	11816	95	51	36	71.31%	23.57%	3.00
16561	Atliq Blu	Delhi	19M	1430	8,609	65.30%	13185	73	48	34	71.12%	24.76%	4.33
16562	Atliq Bay	Delhi	19M	1578	6,333	53.67%	11800	98	53	37	70.34%	24.46%	3.08
16563	Atliq Palace	Delhi	29M	2340	8,308	66.67%	12462	117	78	54	69.53%	26.03%	4.28
18558	Atliq Grands	Hyderabad	15M	1453	5,417	53.22%	10179	91	48	33	68.89%	26.98%	3.08
18559	Atliq Exotica	Hyderabad	15M	1705	4,009	44.40%	9028	128	57	40	70.44%	24.81%	2.29
18560	Atliq City	Hyderabad	20M	2166	6,069	65.43%	9217	109	72	51	71.06%	23.16%	4.38
Total			554M	43683	7,304	57.60%	12681	2,528	1456	1020	70.05%	25.09%	3.62



RevPAR - Revenue per available room | DSRN - Daily sellable room nights | ADR - Average Daily Rate | DBRN - Daily Booked Room Nights | DURN - Daily Utilized Room Nights