

Layoffs Trend (2021 - 2023)

Total Layoff

345.49K

No. of Companies

1.11K

Total Fund Raised

1.04M

Year

All

Quarter


1

2

3

4

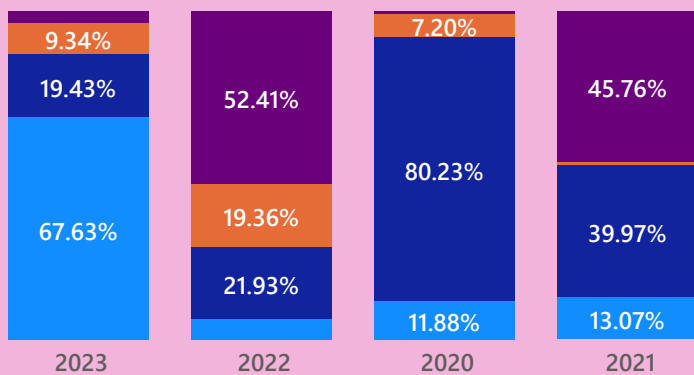
Total Layoffs & Total Fund Raised w.r.t Year



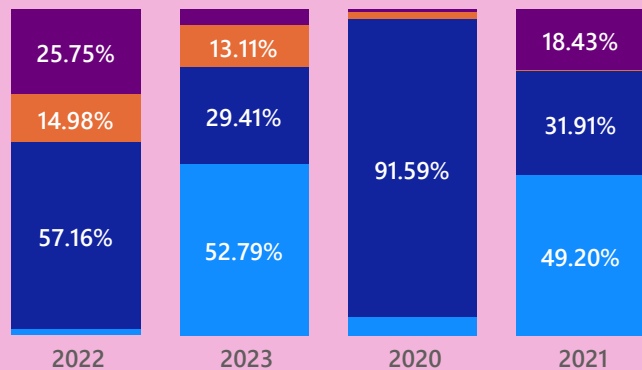
Industry wise Layoffs

industry	Sum of total_laid_off	Bar Chart
Retail	41659	41.7K
Consumer	40516	40.5K
Other	36857	36.9K
Transportation	32818	32.8K
Food	29169	29.2K
Finance	26778	26.8K
Real Estate	14831	14.8K

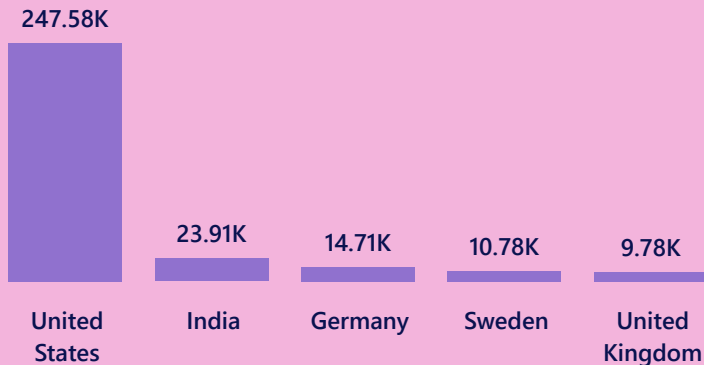
Total layoff by Year and Quarter



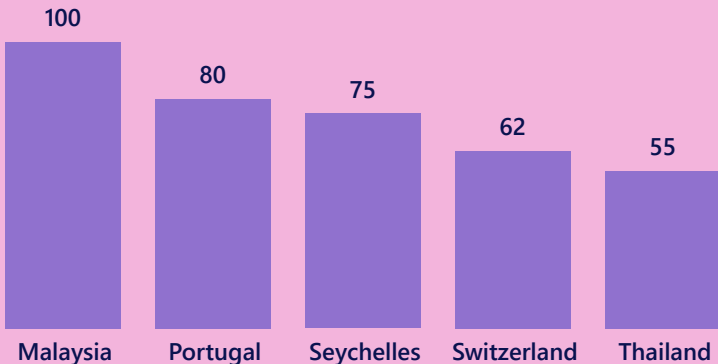
Total Fund Raised by Year and Quarter



Top Five Countries



Bottom Five Countries



Year wise Layoffs

