

Games on this Date



Date

2016-08-01

2016-04-02

2016-04-03

2016-04-04

2016-04-05

2016-04-06

2016-04-07

2016-04-08

2016-04-09

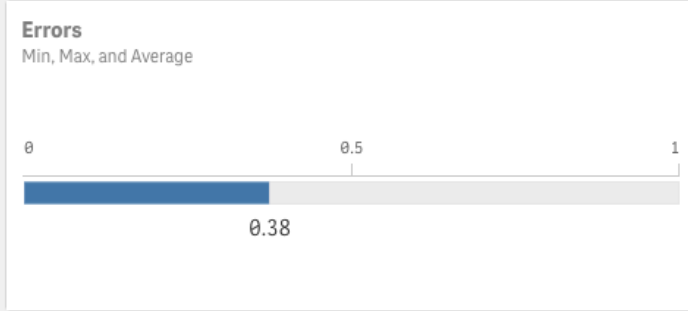
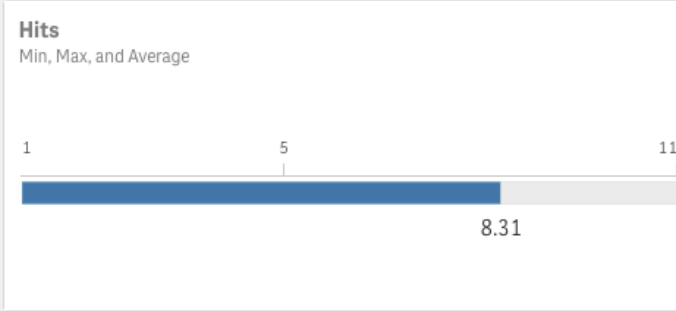
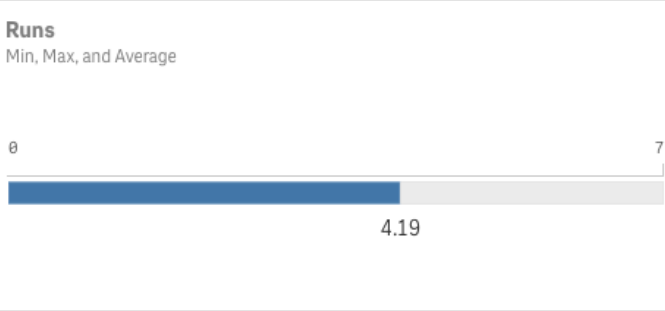
2016-04-10

2016-04-11

2016-04-12

2016-04-13

Date	Home Team	Values						
		Runs	Hits	Errors	Away Team	Runs	Hits	Errors
2016-08-01	Astros	2	7	0	Blue Jays	1	6	1
	Cubs	5	10	1	Marlins	0	7	0
	Diamondbacks	1	5	1	Nationals	14	19	0
	Indians	5	7	0	Twins	12	19	0
	Mariners	1	4	0	Red Sox	2	5	0
	Mets	5	11	1	Yankees	6	7	0
	Padres	7	10	0	Brewers	3	6	1
	Rays	0	1	0	Royals	3	9	1



Standings on this Date



Date									
2016-08-01	Date	League	Division	Team	Values				
2016-08-02					Record	Games Back	Winning Percentage	Home Record	Away Record
2016-08-03	2016-08-01	AL	Central	Indians	60-43	0	0.583	30-18	30-25
2016-08-04				Tigers	57-48	4	0.543	29-19	28-29
2016-08-05				White Sox	51-54	10	0.486	28-24	23-30
2016-08-06				Royals	50-55	11	0.476	32-19	18-36
2016-08-07				Twins	41-64	20	0.390	23-32	18-32
2016-08-08			East	Orioles	59-45	0	0.567	37-16	22-29
2016-08-09				Red Sox	58-46	1	0.558	34-25	24-21
2016-08-10				Blue Jays	59-47	1	0.557	32-24	27-23
2016-08-11				Yankees	53-52	6.5	0.505	29-22	24-30
2016-08-12				Rays	42-62	17	0.404	22-31	20-31
2016-08-13		NL	West	Rangers	62-44	0	0.585	34-17	28-27
2016-08-14				Astros	56-49	5.5	0.533	33-21	23-28
2016-08-15				Mariners	52-52	9	0.500	25-24	27-28
				Angels	47-58	14.5	0.448	24-28	23-30
				Athletics	47-58	14.5	0.448	24-29	23-29
				Cubs	64-41	0	0.610	35-17	29-24
			Central	Cardinals	56-49	8	0.533	25-30	31-19
				Pirates	52-51	11	0.505	20-23	23-28
Best AL Record			Worst AL Record			Best NL Record			Worst NL Record
Rangers			Twins			Cubs			Braves
62-44			41-64			64-41			37-68

Playoff Picture on this Date



Date	AL Central	AL East	AL West
	Indians 60-43 <sup>(55)</sup> Magic Number	Orioles 59-45 <sup>(58)</sup> Magic Number	Rangers 62-44 <sup>(52)</sup> Magic Number
	2016-08-01 ✓		
	2016-04-02		
	2016-04-03	NL East	NL West
	Cubs 64-41 <sup>(50)</sup> Magic Number	Nationals 62-44 <sup>(52)</sup> Magic Number	Giants 61-44 <sup>(56)</sup> Magic Number
	2016-04-04		
	2016-04-05		
	2016-04-06		

Wild Card Standings

Date League Team			Values			
			Wild Card Place	Record	Games Back	Winning Percentage
2016-08-01	AL	Red Sox	1	58-46	0.0	0.558
		Blue Jays	2	59-47	0.0	0.557
		Tigers	3	57-48	1.5	0.543
		Astros	4	56-49	2.5	0.533
		Yankees	5	53-52	5.5	0.505
		Mariners	6	52-52	6.0	0.500
		White Sox	7	51-54	7.5	0.486
		Royals	8	50-55	8.5	0.476
		Angels	9	47-58	11.5	0.448
		Athletics	10	47-58	11.5	0.448
		Rays	11	42-62	16.0	0.404
		Twins	12	41-64	17.5	0.390
	NL	Dodgers	1	59-46	0.0	0.562

Top two teams from each league make the Wild Card game