

# Super Market Sales

Date

1/1/2019



2/11/2019



Product line	Sum of Quantity
Electronic accessories	453
Fashion accessories	469
Food and beverages	496
Health and beauty	360
Home and lifestyle	478
<b>Total</b>	<b>2730</b>

Product line	Average of Rating
Sports and travel	6.85
Home and lifestyle	6.86
Health and beauty	7.22
Food and beverages	7.20
Fashion accessories	7.18
Electronic accessories	7.11
<b>Total</b>	<b>7.06</b>

## Sports and travel

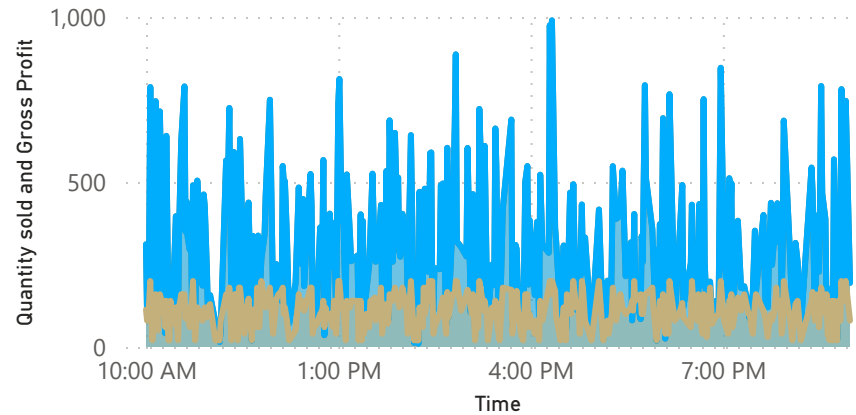
2730

Products Sold

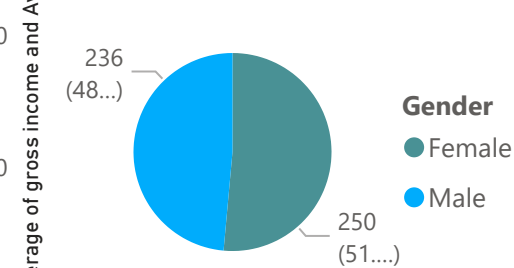
Highest Sold Product Line

Average sales quantity and profit

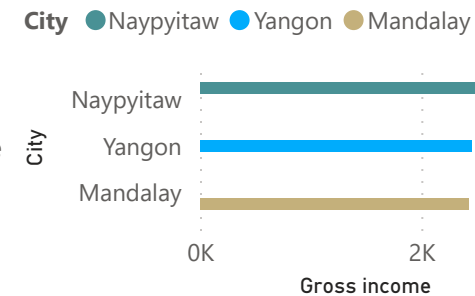
● Gross Profit ● Average of gross income ● Average of Quantity



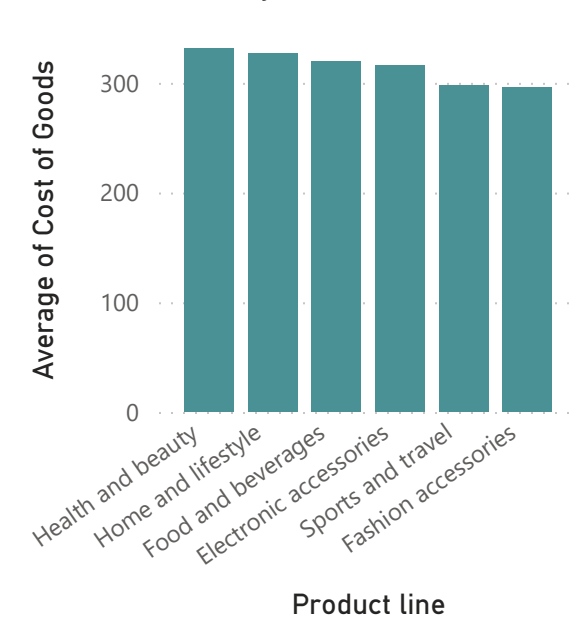
Gender of Customers




Sales by City



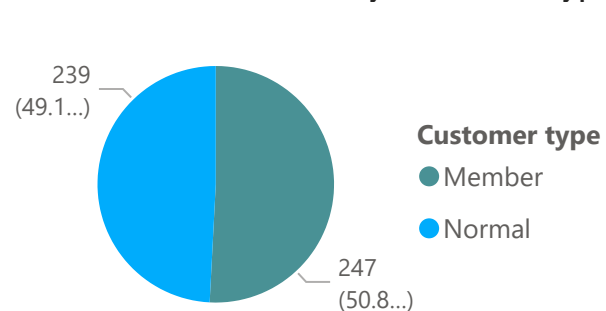
Cost of Goods by Product line



Average of Quantity by Payment



Member/Non Member by Customer type



Profit by Branch

