



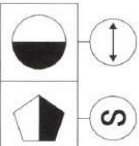


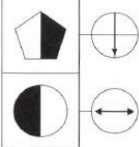


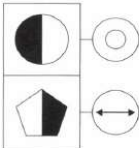
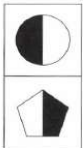

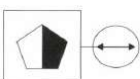


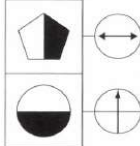


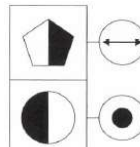


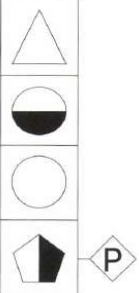
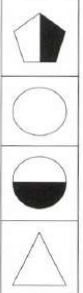

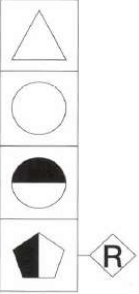





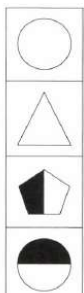
APPENDIX

Command Table

	Turn the figure upside down		
	Replace with the previous figure		
	Erase the next figure		
	Cancel the next command		

	Turn left and right upside down		
	Erase the previous figure		
	Cancel the previous command		

	Change the order of the figures as shown below $\begin{matrix} 1 & 4 \\ 2 & \Rightarrow 3 \\ 3 & \Rightarrow 2 \\ 4 & 1 \end{matrix} \quad \text{For 3 shapes} \quad \begin{pmatrix} 1 & 3 \\ 2 & \Rightarrow 2 \\ 3 & 1 \end{pmatrix}$		
	Change the order of the figures as shown below $\begin{matrix} 1 & 3 \\ 2 & \Rightarrow 4 \\ 3 & \Rightarrow 1 \\ 4 & 2 \end{matrix}$		

	Change the order of the figures as shown below $\begin{matrix} 1 & 2 \\ 2 & \Rightarrow 1 \\ 3 & \Rightarrow 4 \\ 4 & 3 \end{matrix} \quad \text{For 3 shapes} \quad \begin{pmatrix} 1 & 3 \\ 2 & \Rightarrow 1 \\ 3 & 2 \end{pmatrix}$		
-------------------------------------------------------------------------------------	--------------------------------------------------------------------------------------------------------------------------------------------------------------------------------------------------------------------------------------------	---------------------------------------------------------------------------------------	---------------------------------------------------------------------------------------