

# Credit Card Customer Report

Week\_Start\_Date  
All

57M

Sum of Revenue

46M

Sum of Total\_Tr...

588M

Sum of Income

3.19

Average of C...


Q4 Q3 Q2 Q1

Gold 743.60M Silver 743.56M Blue 742.60M Platinum 729.88M

M 31M F 26M

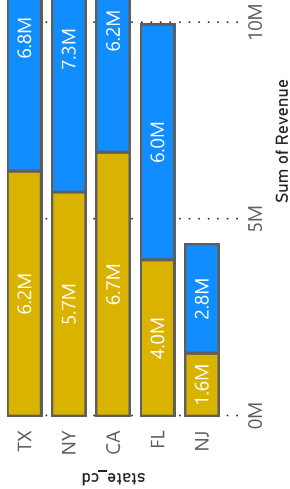
Swipe 743.50M Online 740.94M Chip 740.36M

## Sum of Revenue by Week Num 2 and Gender

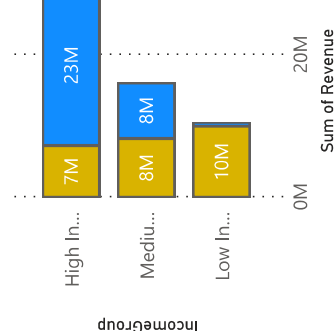


Customer_Job	Sum of Revenue	Sum of Interest_Earned	Sum of Income
Blue-collar	7040606	967,751.42	735169
Businessman	17697472	2,584,604.01	1903504
Govt	8335534	1,182,230.84	908347
Retirees	4617448	641,692.22	496193
Selfemployed	8542826	1,141,510.40	776599
White-collar	10283124	1,464,690.92	1056184
<b>Total</b>	<b>56517011</b>	<b>7,982,479.81</b>	<b>5875997</b>

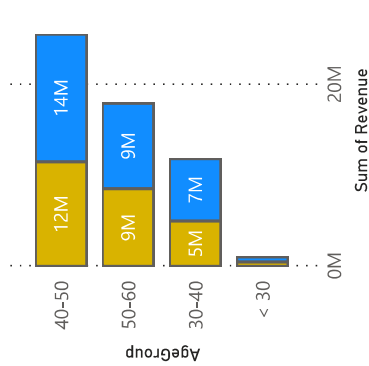
## Sum of Revenue by state\_cd and Gender



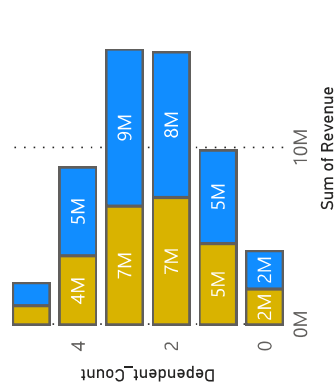
## Sum of Revenue by IncomeGroup and Gender



## Sum of Revenue by AgeGroup and Gender



## Sum of Revenue by Dependent\_Count and Gender



## Sum of Revenue by Education\_Level and Gender

