

HR ANALYTICS DASHBOARD

Count of Employee

1356

Attrition Count

201

Attrition Rate %

14.8%

Avg Age of Employee

37.60

Average Salary

6.69K

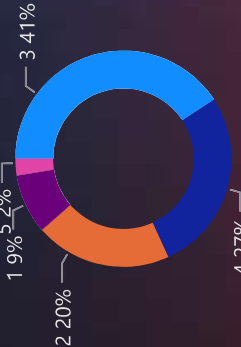
Avg Working Year

7.28


Gender



Attrition by Education



Attrition by Age Group



Job Role

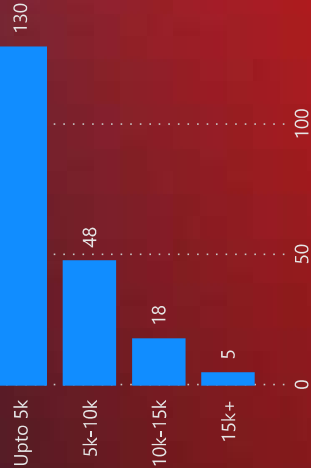
Job Role	1	2	3	4	Total
Healthcare Representative	2	2	1	4	9
Human Resources	5	2	3	1	11
Laboratory Technician	15	8	17	11	51
Manager	1	2	1	1	5
Manufacturing Director	2	2	2	2	8
Research Director	0	1	1	0	2
Research Scientist	9	8	13	7	37
Sales Executive	16	9	18	12	55
Sales Representative	6	5	7	5	23
Total	56	39	63	43	201

Departments

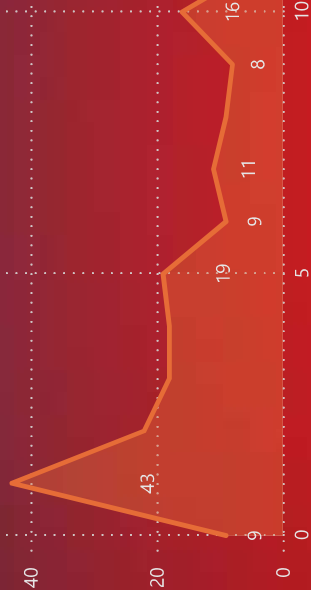
Department



Attrition by Salary



Attrition by Year At Company



Attrition By Job Roll

