

Credit Card Transaction Report

Week_Start_Date

All

F

M

Q4

Q3

Q2

Q1

Revenue

58M

Total Interest

8.12M

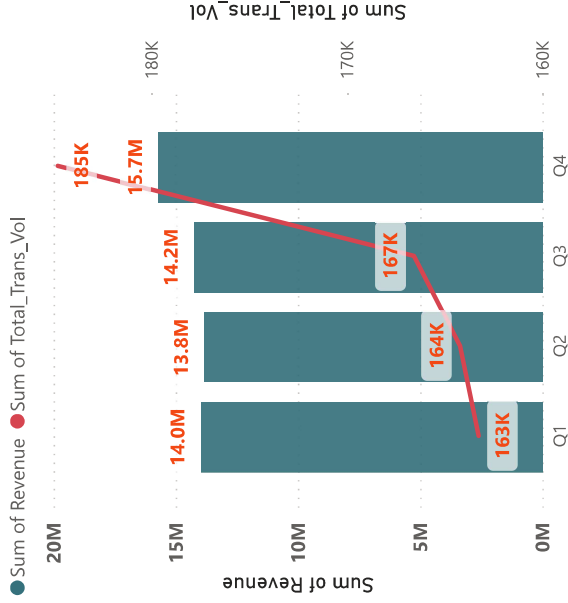
Amount

47M

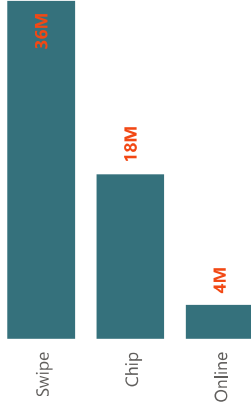
Count

679K

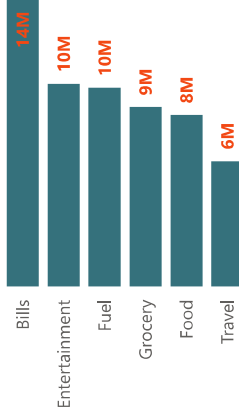
QTR Revenue and Total_Trans_Count



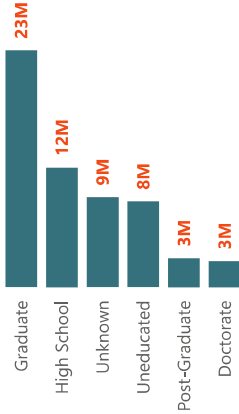
Revenue by Card Category



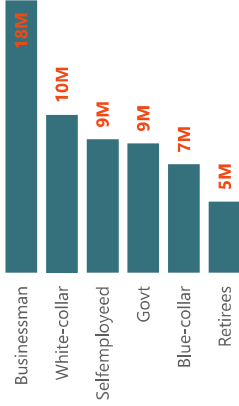
Revenue by Exp Type



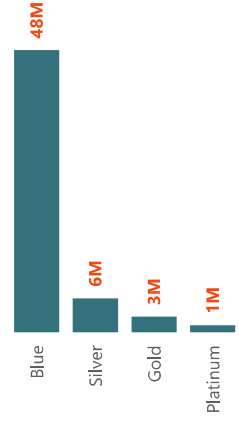
Revenue by Education



Revenue by Customer Jobs



Revenue by Card Category



Card_Category Sum of Revenue Sum of Total_Trans_Amt Sum of Interest_Earned

| | | | |
|----------|----------|----------|--------------|
| Blue | 48237825 | 38723623 | 67,32,457.50 |
| Silver | 5731886 | 4708446 | 8,31,764.68 |
| Gold | 2613292 | 2158646 | 3,95,726.16 |
| Platinum | 1135608 | 953314 | 1,61,629.05 |
| Total | 57718611 | 46544029 | 81,21,577.39 |