

# INSURANCE RISK AND CLAIM ANALYSIS

Select Measure

Total Policies

Total Policies

37542

Total Claim Amount

\$187.8M

Average of Claim Freq

0.5

Avg Claim Amount

\$5.0K



Male

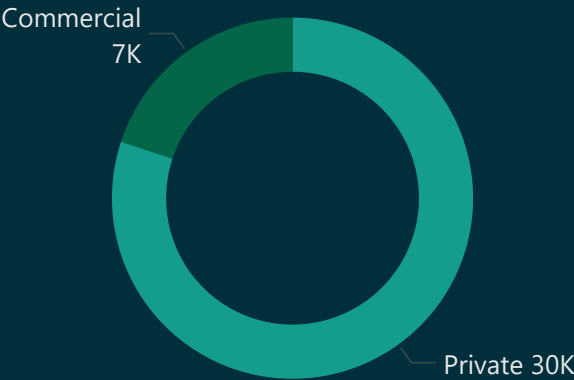
18.7K



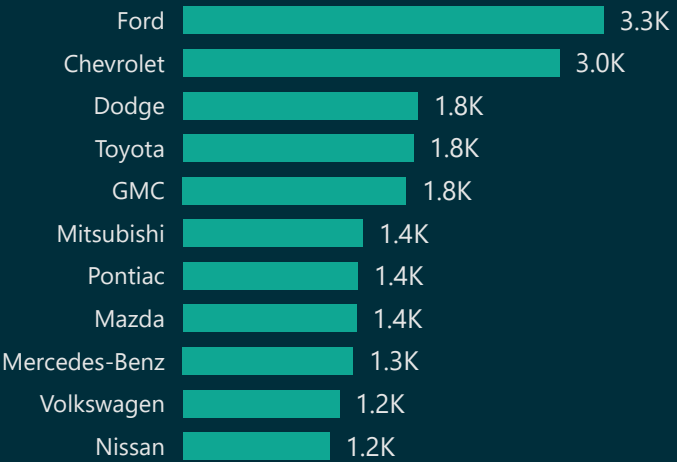
Female...

18.8K

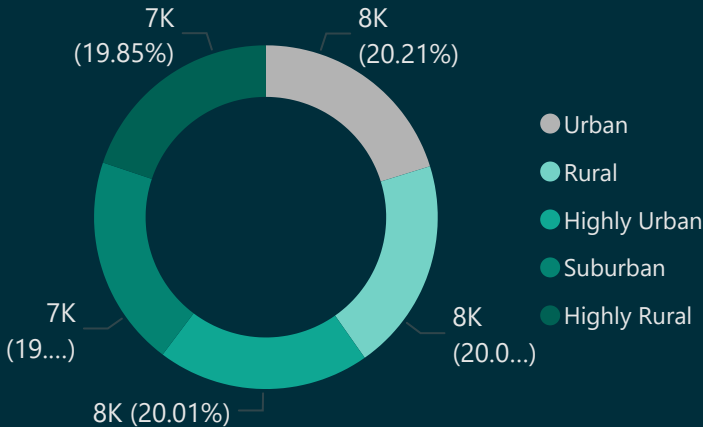
Total Policies by Car Use



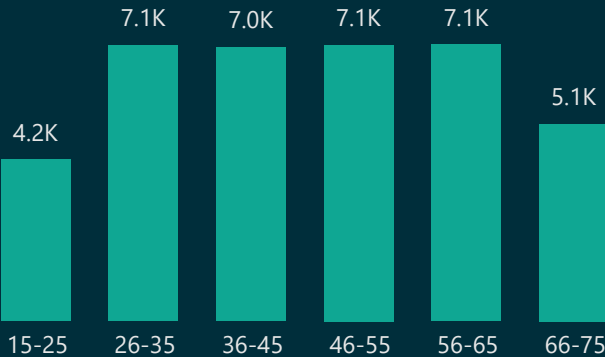
Total Policies by Car Make



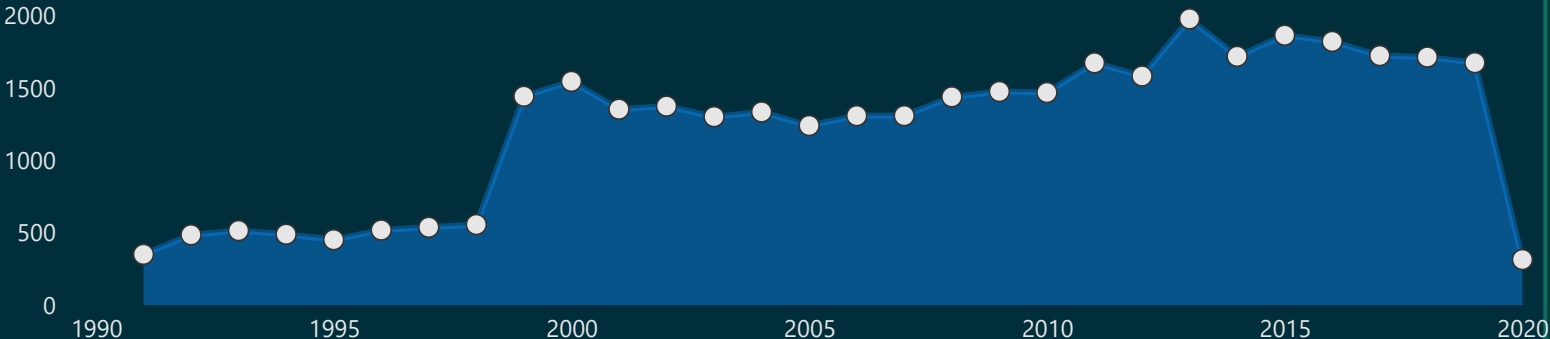
Total Policies by Coverage Zone



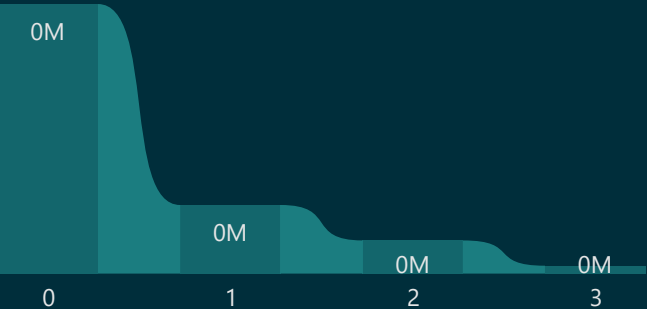
Total Policies by Age Group



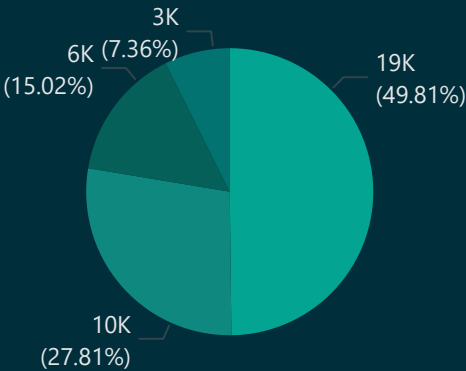
Total Policies by Car Year



Total Policies by Kids Driving



Total Policies by Education



Claim Amount by Education and Marital Status

Education	Divorced	Married	Seperated	Single
Bachelors	\$16.5M	\$31.1M	\$7.7M	\$38.7M
High School	\$2.9M	\$5.2M	\$3.5M	\$40.2M
Masters	\$4.6M	\$9.5M	\$2.2M	\$11.9M
PhD	\$2.3M	\$4.8M	\$1.1M	\$5.5M
Total	\$26.4M	\$50.6M	\$14.5M	\$96.3M