

# ROAD CRASH DATA ANALYSIS

Road surface condition

All

Weather Conditions

All

Total CY Casualties

195.7K

-11.9%

Total CY Casualties

144.4K

-11.7%

CY Fatal Casualties

2855

-35.6%

CY Serious Casualties

27.0K

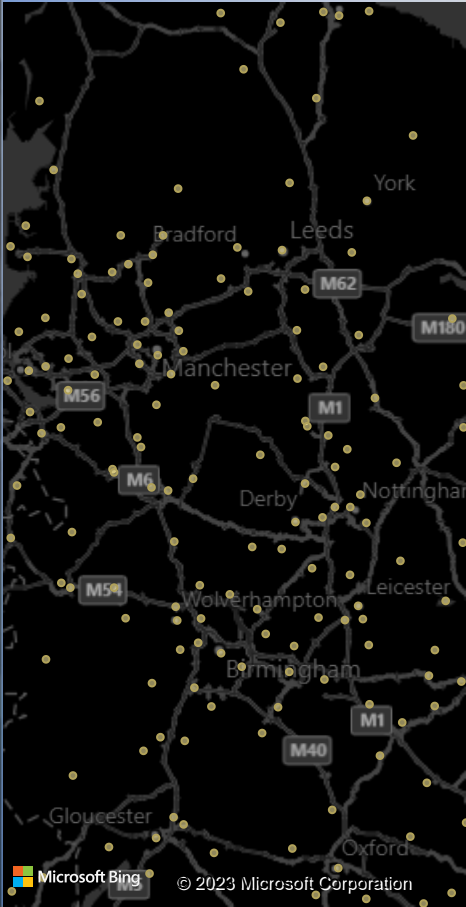
-14.5%

CY Slight Casualties

165.8K

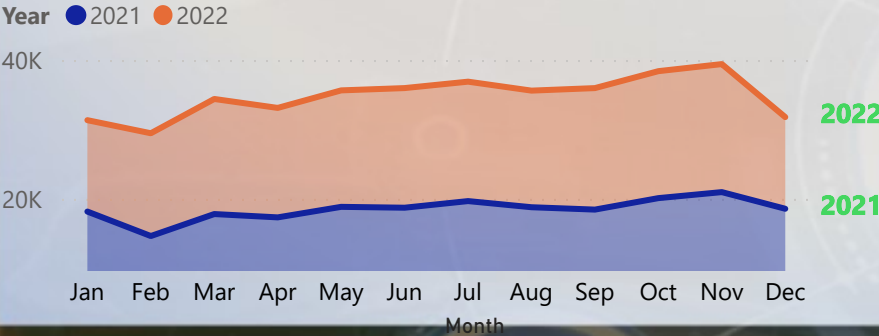
-10.8%

## Casualties by Location

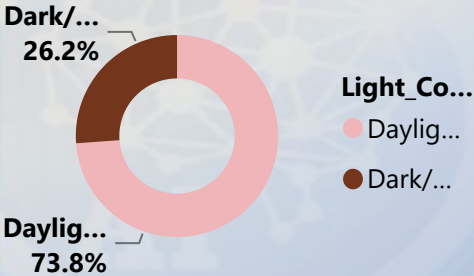


## CY Casualties vs PY Casualties

Monthly Trend



## Casualties by Day/Night Condition



## Casualties on Vehicle type

Cars

155804

Vans

15905

Bikes

15610

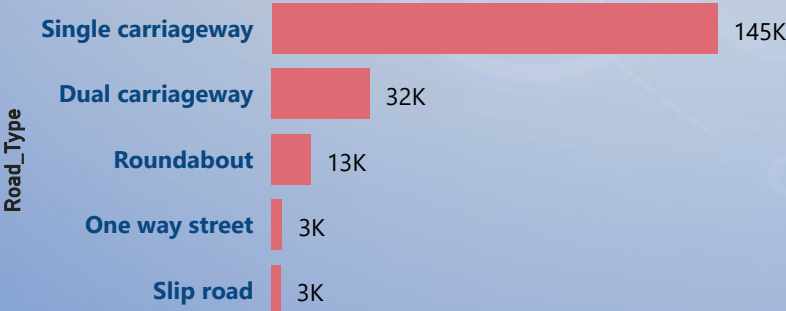
Buses

6573

Others

1845

## Casualties by Road Type



## Urban/ Rural CY Casualties

