

### Build

Suggestions

Data

+Add data

### Data

Search

- ☐ Customer ID
- ☐ Customer Name
- ☐ Delivery Time
- ☐ Discount
- ☐ Last Month Profit
- > ☐ Order Date
- ☐ Order ID
- ☐ Postal Code
- ☐ Product ID
- ☐ Product Name
- ☐ Profit
- ☐ Profit Diff
- ☐ Profit\_Margin
- ☐ Quantity
- ☐ Region
- ☐ Row ID
- ☐ Sales
- ☐ Segment
- > ☐ Ship Date
- ☐ Ship Mode
- ☐ State
- ☐ Sub-Category
- ☐ Total Profit

**Count of Ship Mode by Category**

Ship Mode	Count	Percentage
Standard Class	5.97K	(59.72%)
Second Class	1.95K	(19.53%)
First Class	1.54K	(15.39%)
Same Day	-	-

**Average of Delivery Time by Ship Mode**

Ship Mode	Average of Delivery Time
Standard Class	~5.0
Second Class	~3.2
First Class	~2.2
Same Day	~0.1

**Sum of Profit by Ship Mode**

Ship Mode	Sum of Profit
Standard Class	~0.18M
Second Class	~0.05M
First Class	~0.04M
Same Day	~0.01M

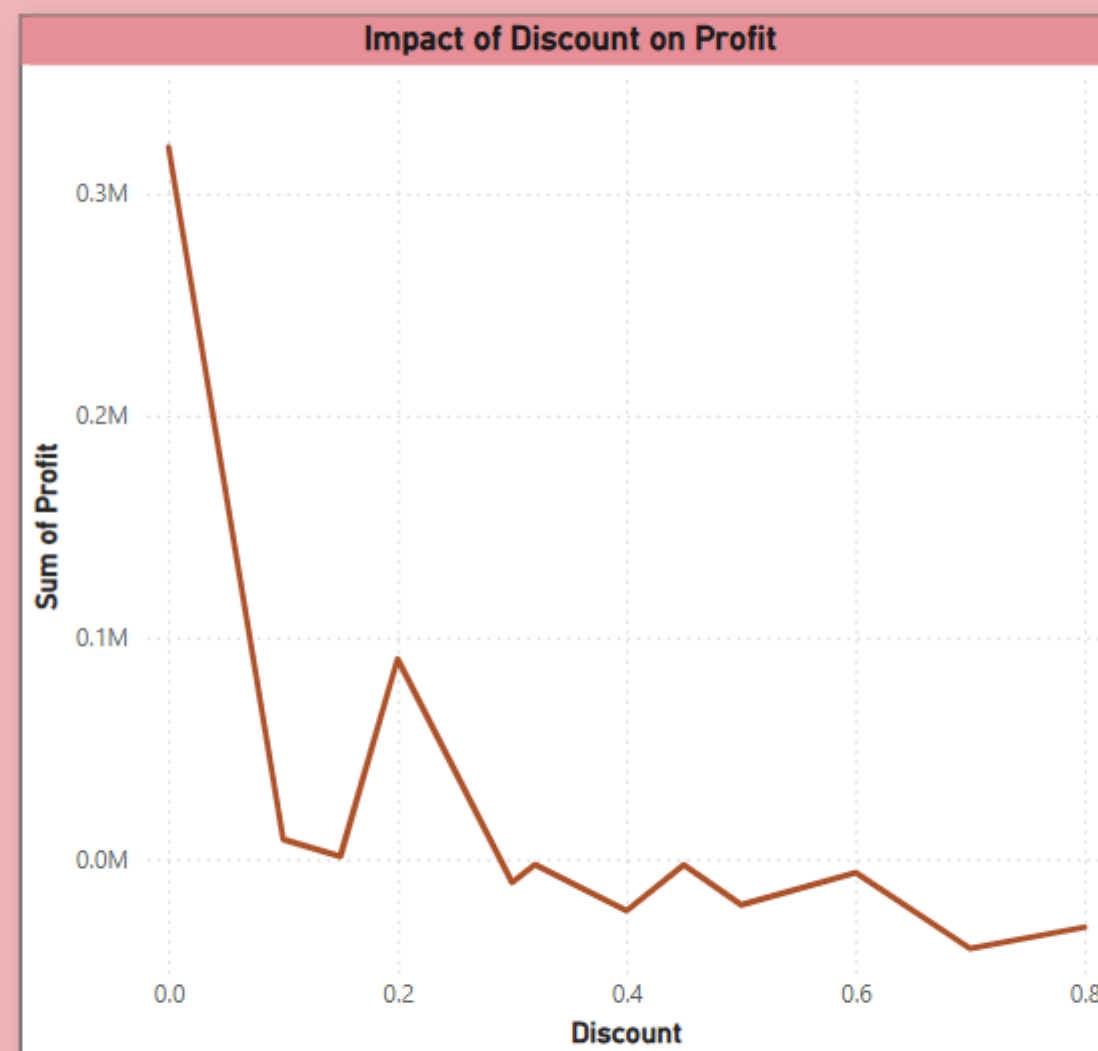
**Top Locations by Orders**

City or State	Count of Order ID
New York City	915
Los Angeles	747
Philadelphia	537
San Francisco	510
Seattle	428
Houston	377
Chicago	314
Columbus	222
San Diego	170
Springfield	163
Dallas	157
Jacksonville	125
Detroit	115
Newark	95
Richmond	90
Jackson	82
Columbia	81
Aurora	68
Phoenix	63
Long Beach	61
Arlington	60
San Antonio	59

[illegible]

The screenshot shows the top toolbar of the application with the following elements from left to right:

- Page view**: Icon of a document with a vertical double-headed arrow. A dropdown arrow is next to the text.
- Mobile layout**: Icon of a smartphone.
- Page options**: Three checkboxes, each with a label:
  - ☐ Gridlines
  - ☐ Snap to grid
  - ☐ Lock objects
- Filters**: Icon of a funnel.
- Pane manager**: Icon of a window with a blue tab. A dropdown arrow is next to the text.
- Show panes**: A group of three buttons:
  - Data**: Icon of a database cylinder.
  - Build**: Icon of two overlapping documents.
  - Format**: Icon of a paintbrush.
- Sync slicers**: Icon of a document with a refresh arrow.
- Page visuals**: Icon of a document with a blue square.







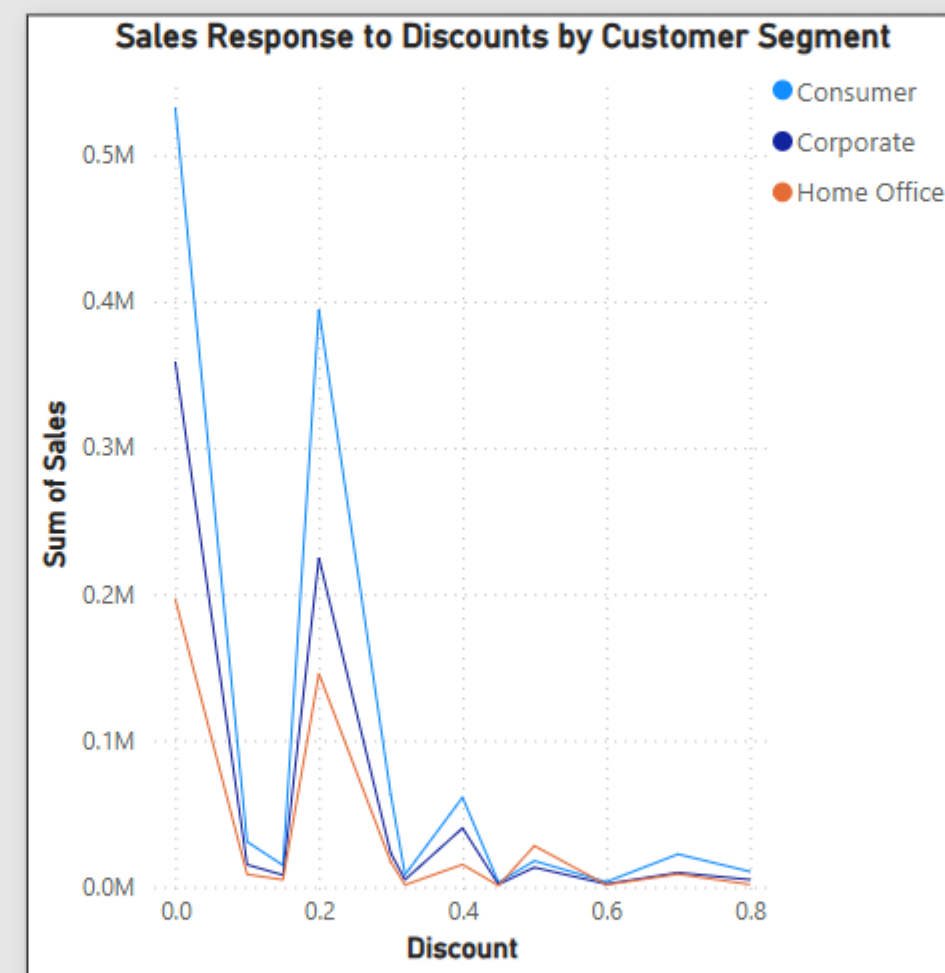
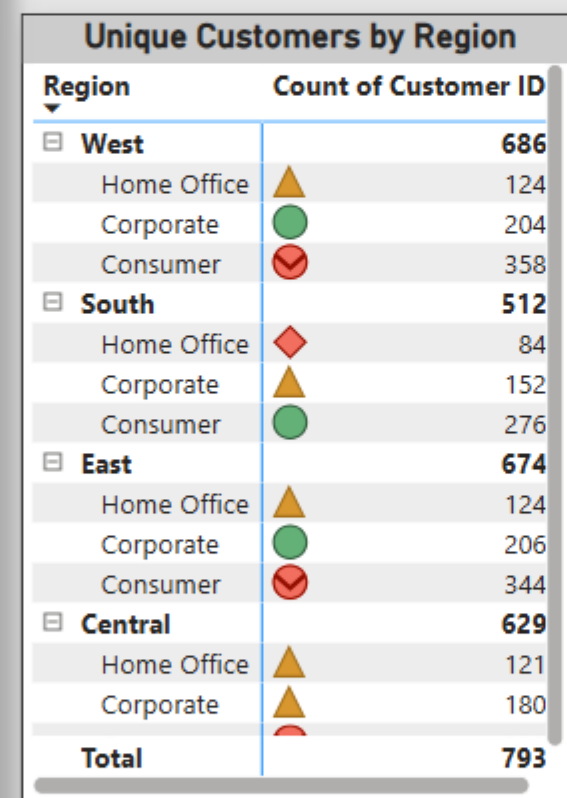
### Profit Margin by Product Sub-Category

Sub-Category	Profit Margin (K)
Paper	58
Art	20
Accessories	18
Labels	16
Furnishings	14
Envelopes	12
Phones	10
Storage	10
Fasteners	8
Chairs	7
Copiers	3
Supplies	2
Machines	2
Bookcases	-1
Tables	-3
Appliances	-5
Binders	-30

### Sales by Segment and Region

Segment	Central	East	South	West	Total
Consumer	2,52,031.43	3,50,908.17	1,95,580.97	3,62,880.77	11,61,401.35
Corporate	1,57,995.81	2,00,409.35	1,21,885.93	2,25,855.27	7,06,146.37
Home Office	91,212.64	1,27,463.73	74,255.00	1,36,721.78	4,29,653.15
<b>Total</b>	<b>5,01,239.89</b>	<b>6,78,781.24</b>	<b>3,91,721.91</b>	<b>7,25,457.82</b>	<b>22,97,200.86</b>

Page 5 of 8



<<
Build
... >>

Filters

Suggestions

...

Data

+Add data

<<
Data
... >>

<input type="checkbox"/>	Customer ID
<input type="checkbox"/>	Customer Na...
<input type="checkbox"/>	Delivery Time
<input type="checkbox"/>	$\Sigma$ Discount
<input type="checkbox"/>	Last Month Pr...
> <input checked="" type="checkbox"/>	Order Date
<input type="checkbox"/>	Order ID
<input type="checkbox"/>	$\Sigma$ Postal Code
<input type="checkbox"/>	Product ID
<input type="checkbox"/>	Product Name
<input type="checkbox"/>	$\Sigma$ Profit
<input type="checkbox"/>	Profit Diff
<input type="checkbox"/>	$\Sigma$ Profit_Margin
<input type="checkbox"/>	$\Sigma$ Quantity
<input type="checkbox"/>	Region
<input type="checkbox"/>	$\Sigma$ Row ID
<input type="checkbox"/>	$\Sigma$ Sales
<input type="checkbox"/>	Segment
> <input checked="" type="checkbox"/>	Ship Date
<input type="checkbox"/>	Ship Mode
<input type="checkbox"/>	State
<input type="checkbox"/>	Sub-Category
<input type="checkbox"/>	Total Profit

File

Home

Insert

Modeling

View

Optimize

Help

Paste

Cut

Copy

Format painter

Clipboard

Get data

Excel workbook

OneLake catalog

SQL Server

Enter data

Dataverse

Recent sources

Data

Transform data

Refresh data

Queries

New visual

Insert

Text box

More visuals

New visual calculation

New measure

Quick measure

Calculations

Sensitivity

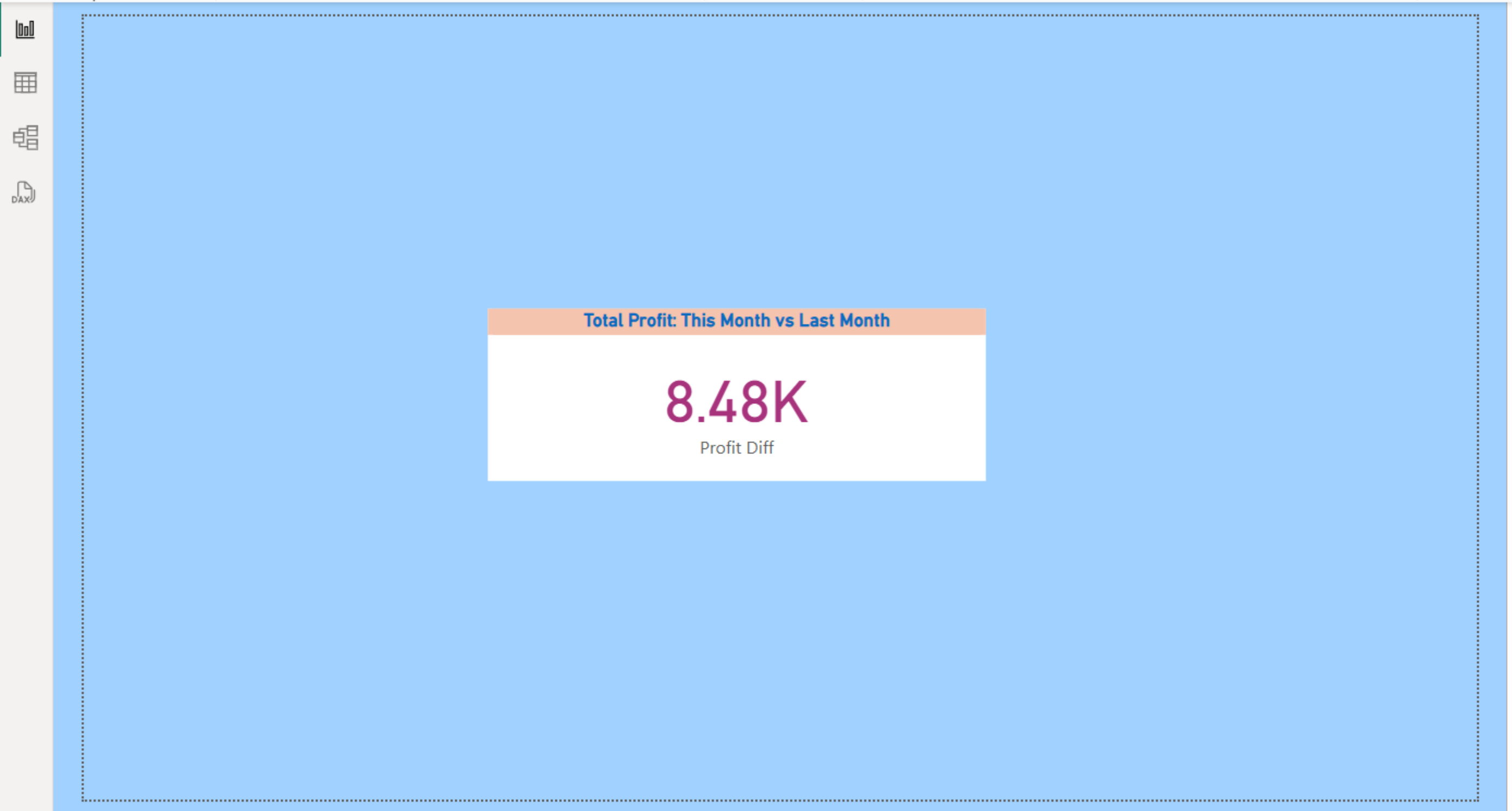
Sensitivity

Publish

Share

Prep data for Copilot AI

Copilot



Build

Filters

Suggestions

Data

+Add data

Data

Customer ID

Customer Na...

Delivery Time

Discount

Last Month Pr...

Order Date

Order ID

Postal Code

Product ID

Product Name

Profit

Profit Diff

Profit\_Margin

Quantity

Region

Row ID

Sales

Segment

Ship Date

Ship Mode

State

Sub-Category

Total Profit

