



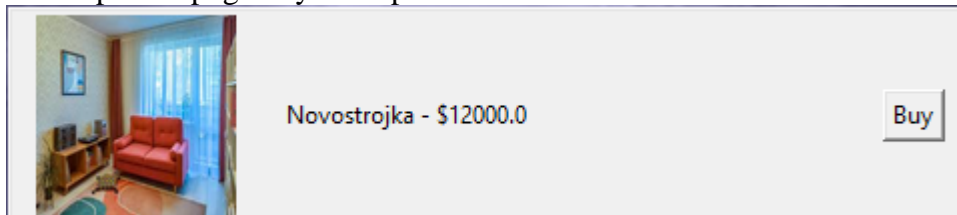


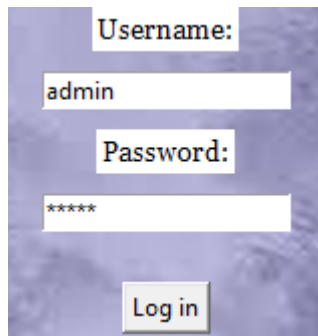
Lietotāja ceļvedis (Māklers; skat. Pielikums 5.)

1. Atvērot programmu spiediet main 
2. Ievādiet lietotājvārdu un paroli un spiediet pogu Log in 
3. Ievādiet savu budžetu 
4. Spiediet pogu Next 
5. Spiediet pogu buy lai nopirktu sev istabu

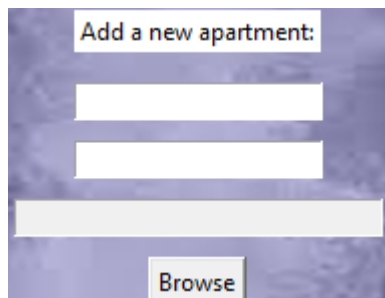


Administrators ceļvedis

1. Atvērot programmu ievadīt administratora paroli (admin; admin).



2. Uzrakstīt istabu nosaukumu, to cenu un pielāgot atbilstošo bildi.



3. Spiest pogu Add apartment, lai pievienotu istabu. 