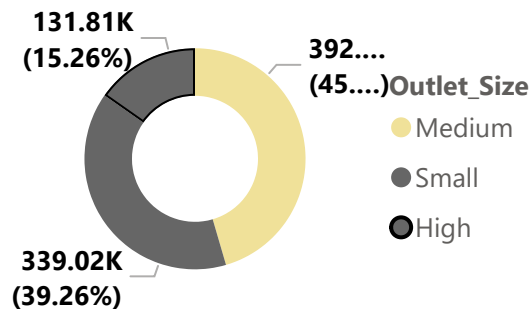
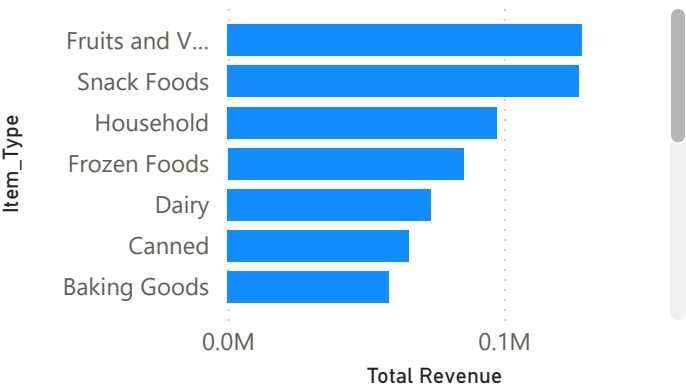


Blinkit Sales Performance Analysis | Executive Dashboard (2026)

Total Revenue by Outlet_Size

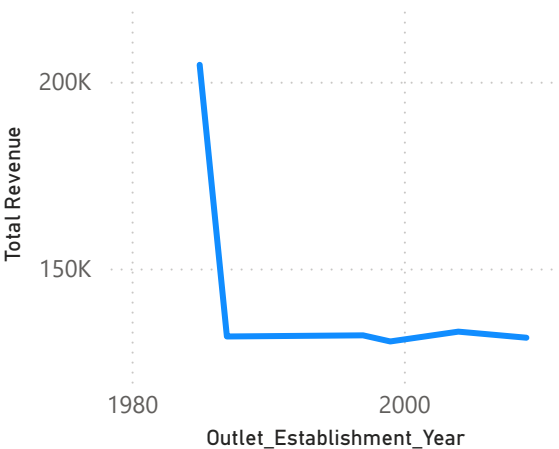


Total Revenue by Item_Type



863.50K
Total Revenue

Total Revenue by Outlet_Establishment_Year



Outlet_Location_Type

- ☐ Tier 1
- ☐ Tier 2
- ☐ Tier 3

Item_Fat_Content

- ☐ Low Fat
- ☐ Regular