

A FIELD PROJECT REPORT  
on  
**“SMART CROP ADVISOR”**

**Submitted**

by

221FA04180

**Sri Rama Sai Venkatesh**

221FA04206

**Lavanya**

221FA04250

**Siva Dinesh**

221FA04607

**Hari Krishna Sri**

**Under the guidance of:**

**Mrs.B.Suvarna**

Assistant professor, Department of CSE



**DEPARTMENT OF COMPUTER SCIENCE & ENGINEERING**  
**VIGNAN'S FOUNDATION FOR SCIENCE, TECHNOLOGY AND RESEARCH (Deemed**  
**to be UNIVERSITY)**  
Vadlamudi, Guntur.  
ANDHRA PRADESH, INDIA, PIN-522213.

## CERTIFICATE

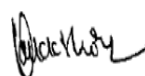
This is to certify that the Field Project entitled “**Smart Crop Advisor**” that is being submitted by 221FA04180 (Venkatesh), 221FA04206 (Lavanya), 221FA04250 (Dinesh), 201FA04607 (Hari Krishna Sri) for partial fulfilment of Field Project is a bonafide work carried out under the supervision of Mrs.B.Suvarna, Department of CSE.



Mrs.B.Suvarna

Guide name& Signature

Assistant/Associate/Professor,  
CSE



Dr.K.V. Krishna Kishore

Dean, SoCI



Dr. S. V. Phani Kumar

HOD,CSE

## DECLARATION

We hereby declare that the Field Project entitled “**Smart Crop Advisor**” is being submitted by 221FA04180 (Venkatesh), 221FA04206 (Lavanya), 221FA04250 (Dinesh), 201FA04607 (Krishna Sri), in partial fulfilment of Field Project course work. This is our original work, and this project has not formed the basis for the award of any degree. We have worked under the supervision of Mrs.B.Suvarna, M.Tech., Assistant Professor, Department of CSE

**By:**

221FA04180 (Sri Rama Sai Venkatesh),  
221FA04206 (Lavanya),  
221FA04250 (Siva Dinesh),  
221FA04607 (Hari Krishna Sri)

Date: 07-11-2024

# ABSTRACT

Agricultural productivity is significantly influenced by the choice of crops suitable for the local soil and environmental conditions. The “Smart Crop Advisor” uses machine learning to assist farmers in selecting the best crop for cultivation based on real-time environmental and soil parameters. This research uses a dataset containing various attributes related to the soil and weather conditions of the farmer’s field. The dataset is pre-processed and scaled using Standard Scalar normalization, and multiple classification algorithms, are trained and evaluated. The Random Forest emerged as the most accurate model for predicting crop suitability with 99.7% followed by Catboost and Naive Bayes with 99.2% and 99% respectively, all other models also performed well with predicting accuracy around 90%-98%. The proposed solution accepts user input for environmental parameters, scales the data appropriately, and predicts the most suitable crop using the trained model. This system provides a practical and efficient tool for farmers to make informed decisions about crop cultivation, thereby enhancing yield, optimizing resource usage, and contributing to sustainable agriculture practices. The results demonstrate the effectiveness of machine learning in agricultural decision-making, underscoring its potential to revolutionize crop management and planning.

*Index Terms*—Smart Crop Advisor, Machine Learning, Data Scaling, Random Forest Classifier, Predictive Modeling.

# TABLE OF CONTENTS

<b>1 Introduction</b>	<b>3</b>
1.1 What is a Smart Crop Advisor System and What Causes the Need for It??	3
1.2 The Consequences of Ineffective Crop Recommendations	3
1.3 Economic and Environmental Impacts of Inefficient Crop Recommendation Systems	3
1.4 Current Methodologies in Crop Prediction	3
1.5 Applications of Machine Learning in Addressing Agricultural Challenges	3
<b>2 Literature Survey</b>	<b>4</b>
2.1 Literature Review on Crop Recommendation Models	4
2.2 Motivation for Developing a Smart Crop Advisor System	4
<b>3 Proposed System</b>	<b>10</b>
3.1 Overview of the Smart Crop Advisor System. . . . .	10
3.2 Input Dataset . . . . .	10
3.2.1 Detailed Features of the Crop Dataset. . . . .	10
3.3 Data Pre-processing . . . . .	10
3.3.1 Normalization . . . . .	10
3.3.2 Data Augmentation and Enhancement Techniques . . . . .	10
3.4 Model Building for Crop Prediction . . . . .	10
3.4.1 Machine Learning Algorithms Used (e.g., Random Forest, CatBoost) . . . . .	10
3.5 Methodology of the System . . . . .	10
3.6 Model Evaluation . . . . .	10
3.7 Constraints . . . . .	10
3.8 Cost and Sustainability Impact . . . . .	10
<b>4 Implementation</b>	<b>15</b>
Steps Involved in Implementation . . . . .	15
Sample Code for Preprocessing and Model Prediction . . . . .	15
<b>5 Cost and Sustainability Impact</b>	<b>19</b>
<b>6 Conclusion</b>	<b>23</b>
<b>7 References</b>	<b>25</b>

## **LIST OF FIGURES**

Figure 1. Architecture of the Smart Crop Advisor System	7
Figure 2. Key Features of the Crop Dataset	19
Figure 3. Pre-processing Steps Applied to the Dataset	11
Figure 4. Loaded Machine Learning Models in the System	22

## LIST OF TABLES

Table1. PERFORMANCE METRICS OF VARIOUS MODELS ON CROP RECOMMENDATION DATASET	23
---	----

# **CHAPTER-1**

## **INTRODUCTION**



Agriculture is a crucial part of economies around the world, playing a key role in ensuring food security, supporting rural communities, and promoting sustainable development. However, farming today faces many challenges, including unpredictable weather, soil degradation, water shortages, and pest infestations. These problems are made worse by climate change, making traditional farming methods less reliable and effective. Farmers need to make important decisions about which crops to grow to get the best yield and profit while minimizing environmental impact. Traditionally, these decisions have been based on experience, intuition, or general guidelines that may not consider the specific conditions of a particular location, often leading to less-than-ideal results.

Advanced technologies and data science offer new solutions to these challenges, and machine learning (ML) has become a powerful tool for improving decision-making in agriculture. A "Smart Crop Advisor" system uses machine learning algorithms to analyze various types of data, such as soil properties, weather forecasts, past crop performance, and market trends, to suggest the best crops for a specific location and time. These systems can adjust to local conditions, providing recommendations that are more accurate than traditional methods.



Machine learning models have shown great potential in this area because they can learn patterns from large amounts of data. Techniques such as Gradient Boosting Machines (GBM), CatBoost, Linear Discriminant Analysis (LDA), and Quadratic Discriminant Analysis (QDA), and Ensemble Learning have been successfully used in agriculture for tasks like predicting yields, detecting crop diseases, and modeling climate.

For crop recommendations, these models can analyze factors like soil pH, nutrient levels (such as nitrogen, phosphorus, and potassium), temperature, rainfall, and humidity to predict which crops will perform best in certain conditions. Research shown that machine learning models can achieve high levels of accuracy in recommending crops. For example, methods that combine multiple algorithms, known as ensemble learning, have been found to reach accuracies over 95%. These advancements highlight the potential of machine learning to improve crop selection by providing reliable, data-driven details related to local environments. Smart crop recommendation systems can help farmers maximize yields, reduce input costs, and promote sustainable farming practices by making better use of resources like water, fertilizer, and labor.

This research aims to develop a strong crop recommendation model using the latest machine-learning techniques. The study will use a detailed dataset that includes different environmental and farming variables from various regions to build a model that is both flexible and applicable in different contexts. The research will focus on selecting the most important variables, fine-tuning the model to improve performance, and validating it with independent datasets to ensure it works well in real-world situations.

By examining different machine learning methods and how they can be applied to crop recommendations, this paper contributes to the growing field of precision agriculture. The ultimate goal is to develop a smart crop recommendation system that helps farmers make informed decisions, reduce uncertainty in crop planning, and support sustainable agricultural practices that can adapt to changing climate and economic condition.

# **CHAPTER-2**

## **LITERATURE SURVEY**

## 2.1 LITERATURE REVIEW

The research [1] explores the use of machine learning to improve agricultural decision-making in India, focusing on crop selection and yield prediction to help farmers make informed choices. The study developed two modules: one for predicting suitable crops and another for estimating yields. For crop prediction, various algorithms were tested. The Naive Bayes classifier achieved the highest accuracy with a Cohen's Kappa score of 95.13%. For yield prediction, models including Multiple Linear Regression, Random Forest Regression, Support Vector Regression, and KNN Regression were evaluated. The Random Forest Regressor performed best, with R-squared values of 82.85% and 91.79% across two datasets, indicating strong predictive capability. The researchers also developed a web application using Flask, enabling farmers to input specific conditions to receive tailored crop recommendations and yield predictions.

Paper [2] investigates the use of ML for crop prediction, which is vital for agricultural planning. It compares three algorithms—K-Nearest Neighbor (KNN), Decision Tree, and Random Forest Classifier—using the crop recommendation dataset. The dataset was divided into 80% training and 20% testing data, and the models were assessed based on various metrics. Results showed that the Random Forest Classifier performed best, achieving a 99.32% accuracy, followed by the Decision Tree Classifier with 98.86% (Gini criterion) and 97.95% (Entropy criterion). KNN had the lowest accuracy at 97.04%. The study highlights the potential of machine learning in aiding farmers with crop selection based on environmental factors. Future research could involve using more advanced techniques like Artificial Neural Networks (ANN) or Convolutional Neural Networks (CNN) to expand crop classification.

The study [3] presents a Machine Learning-based Crop Recommendation System that addresses challenges like unpredictable climate, diverse soil types, and limited modern farming access. The researchers evaluated nine machine learning algorithms, including Logistic Regression, Support Vector Machine, K-Nearest Neighbors, Decision Tree, and Random Forest, using historical data on climate, soil properties, and crop yields. Data preprocessing and fine-tuning techniques like cross-validation were applied to optimize the models. The Random Forest algorithm achieved the highest accuracy at 99.31%. The study highlights the system's potential to improve crop productivity, manage risks from climate and market changes, and promote sustainable practices. While recognizing limitations in capturing land quality and climate variations, the authors suggest future research to address these gaps, contributing to global food security and precision agriculture.

The paper [4] introduces an AI-enabled crop recommendation system that uses ML to suggest optimal crops based on soil composition and weather patterns, aiming to help farmers maximize yields and profitability. Using a dataset from Kaggle containing soil parameters and climate factors, the researchers

tested seven machine learning models, including Decision Tree, Naive Bayes, Random Forest, k-nearest Neighbors (k- NN), Support Vector Machine (SVM), XGBoost, and Logistic Regression. Naive Bayes and XGBoost achieved the highest accuracy of 99.55%, while Random Forest and SVM followed with 99.31%. The system's high accuracy suggests it could effectively support precision agriculture by optimizing resource use, reducing crop failures, and boosting productivity. The study also discusses potential enhancements, like integrating IoT and remote sensing technologies, and suggests future research involving diverse datasets and deep learning methods.

Research [5] explores the use of ML for crop recommendation in smart farming the authors tested seven algorithms, including Logistic Regression, Decision Trees, Random Forests, K-Nearest Neighbors, Naive Bayes, Support Vector Machines, and Neural Networks, using a Kaggle dataset with various soil and weather features. The Random Forest algorithm achieved the highest accuracy at 99.5%, while the Neural Network reached 97.73% with 1000 epochs. The study highlights the potential of these models to improve crop yields, sustainability, and profitability, and discusses challenges like climate change, water scarcity, and data quality. Future directions include assessing the economic impact through farmer surveys, developing mobile apps, and incorporating real-time sensor data.

The research paper [6] introduces a new approach to crop recommendation using ML through a hybrid model called the Wrapper-PART-Grid method. This model combines a wrapper feature selection method to identify key soil features, grid search (GS) for hyperparameter optimization, and the PART (partial C4.5 decision tree) classifier for crop prediction. Using a dataset of 2,200 instances with various soil and weather parameters, the model achieved the highest accuracy of 99.31%, outperforming other ML models such as multilayer perceptron, instance-based learning, and decision trees. The study demonstrates that this method improves prediction accuracy and reliability.

The paper [7] presents a system that combines machine learning (ML) and deep learning (DL) models to improve crop recommendations for farmers. Utilizing a crop recommendation dataset available in Kaggle, the study evaluated models including Decision Trees, Random Forests, XGBoost, SVM, KNN, Naive Bayes, ANN, DNN, and Temporal Convolutional Networks (TCN). The TCN model achieved the highest accuracy of 99.9% by effectively capturing temporal dependencies, while the Random Forest model also performed well with 99.2% accuracy. The study emphasized parameter optimization for XGBoost and TCN, highlighting their precision. A web-based interface was developed to allow farmers to input soil and environmental data and receive immediate crop recommendations.

The study [8] develops a crop recommendation system to help farmers choose suitable crops based on various environmental factors. Using ML algorithms like K-Nearest Neighbors (KNN), Support Vector Machine (SVM), Logistic Regression (LR), Decision Tree (DT), and Naïve Bayes (NB)—on a dataset of

2,200 records covering these factors and 22 crop types, the study found Naïve Bayes to be the most accurate with 99% precision. Logistic Regression followed with 98%, KNN with 97%, Decision Tree with 94%, and SVM with 82.27%. A Google Assistant-based platform was also created to offer real-time crop recommendations by inputting environmental data, aiming to boost agricultural productivity and assist especially young farmers in making informed crop choices.

The research [9] examines the use of ML algorithms—PART, JRip (RIPPER), and Decision Table—for crop recommendation in precision agriculture. Using a Kaggle dataset with 2,200 instances featuring attributes like soil composition, weather conditions, and crop details, the data was divided into 60% for training and 40% for testing. The PART algorithm performed best, achieving a prediction accuracy of 98.33% and a model-building time of 0.05 seconds, along with high precision, recall, and F-measure scores. JRip and Decision Table also showed good performance with accuracies of 95.90% and 87.42%, respectively. The study highlights the potential of these models in offering precise crop recommendations, helping farmers make better decisions, optimize resources, and increase yields, particularly in regions impacted by climate change and resource limitations.

The study [10] introduces a web-based recommendation system for farmers using ML to improve agricultural decisions. The researchers employed random forest and decision tree algorithms to develop highly accurate predictive models for temperature and rainfall, achieving near-perfect R-squared values (0.9999) and low error rates (MAE of 0.003223 for temperature and 0.002021 for rainfall). The system, accessible via a user-friendly web platform, provides real-time insights to help farmers optimize crop management and resource allocation. Additionally, a Power BI dashboard visualizes agricultural trends, aiding in data interpretation. The paper suggests future enhancements, such as incorporating pest and soil moisture predictions, to further support sustainable farming practices.

The research paper [11] presents an ML-based system for crop and fertilizer recommendations, it uses algorithms like linear regression, random forests, k-nearest neighbors, and SVM to provide personalized suggestions based on soil composition, pH, moisture, temperature, and precipitation. The study utilized a dataset from Kaggle and achieved high accuracy, with SVM showing particularly strong performance. The system is accessible via a user-friendly website where farmers can input soil data to receive recommendations, potentially increasing crop yields and promoting sustainable farming. The authors propose future enhancements, including deep learning for plant disease prediction and IoT integration for real-time analysis.

This research paper [12] provides a review of machine learning techniques used in crop recommendation systems based on soil characteristics and crop yield prediction. It focuses on supervised algorithms like K-Nearest Neighbors (KNN), Random Forest, Decision Trees, Naive Bayes, Support Vector Machines (SVM), and Artificial Neural Networks (ANN), analyzing their effectiveness

and limitations. The study discusses various research efforts, noting that some models, like SVM, achieved up to 96% accuracy, while ensemble models combining multiple algorithms reached up to 99% accuracy. The paper highlights the importance of considering factors like soil pH, NPK ratios, temperature, and rainfall, and suggests that future research could benefit from incorporating more data sources, using hybrid models, and applying deep learning techniques to enhance prediction accuracy and provide better crop recommendations to farmers

## 2.2 Motivation

### Relevance to Real-World Applications

Smart Crop Advisor is one among the latest initiatives that are aimed at solving the deep need of agriculture in terms of advanced machine learning to control crop management and decision-making processes. Traditional farming methodologies have faced some formidable challenges related to productivity and efficiency nowadays in an atmosphere characterized by increased food demands and climate variability. This project will be provided with the actual rights of machine learning, empowering the farmers to take the right decisions for crop selection, pest management, and yield optimization. It is important not just for better crop health and production but also for the sustainability of agriculture and its efficient resource utilization.

Smart agriculture is very much needed in present times when there is climate change, soil degradation, and scarcity of water resources. Data types which can be analyzed by Smart Crop Advisor include soil composition, weather conditions, crop history, and market trends—all for providing customized guidance to the farmer. It can even use Decision Trees, Random Forests, or CNNs over images related to pest identification. This promotes early and appropriate interventions, in addition to higher yields, which are also conducive to environments less dependent upon intensive applications of pesticides to survive, hence to the good of the environment as well as crop quality.

A further ramification of the Smart Crop Advisor on food security and rural development is that this makes empowered farmers more capable of improving profit margins and responding better to environmental stresses. Our project aims to help small, medium, and large-scale farms. It will represent a step toward sustainable agriculture all over the world and toward supporting the economic stability of rural areas. It should make us part of technological evolution that strengthens the backbone of food production systems around the world with resilient, profitable, and sustainable farming practices.



# **CHAPTER-3**

## **PROPOSED SYSTEM**

### ***A. Data Collection***

The foundational step in developing the "Smart Crop Advisor" is the collection of relevant data that encompasses both environmental and soil parameters crucial for crop growth. The "Crop recommendation" dataset available in Kaggle is used which includes various features such as Nitrogen (N), Phosphorus (P), Potassium (K), temperature, humidity, pH, and rainfall, which are essential for understanding the conditions that influence crop suitability. Additionally, the dataset contains crop labels that indicate which crops are most suitable under specific conditions. This dataset provides a comprehensive basis for training and evaluating machine learning models, enabling the system to learn patterns and relationships between environmental factors and crop types. The quality and representativeness of the data are vital as they directly impact the accuracy and reliability of the predictions made by the "Smart Crop Advisor."

### ***B. Data Preprocessing***

Data preprocessing is a critical step in preparing the raw dataset for machine learning analysis. Initially, categorical crop labels in the dataset are converted into numerical values using a mapping dictionary. This transformation is necessary because ML algorithms generally require numerical inputs to perform computations. After encoding the crop labels, the dataset is divided into features and target variables. Features include the environmental and soil attributes, while the target variable is the crop label. Following this, the data is split into training and testing sets, with 80% of the data allocated for training the models and the remaining 20% for testing. This separation ensures that the model can be trained on a subset of the data and evaluated on an independent subset, providing a realistic assessment of its performance.

### ***C. Feature Scaling***

Feature scaling is an essential preprocessing step that normalizes the range of feature values, ensuring that all features contribute equally to the model's learning process. In the "Smart Crop Advisor" system, Standard Scalar Normalization is employed to rescale the features such that they have a mean of 0 and a standard deviation of 1. This normalization helps to address issues related to features with different units or scales, which can otherwise lead to biased model performance. For instance, features with larger numerical ranges can dominate the learning process, overshadowing features with smaller ranges. By applying Standard Scalar Normalization, each feature is standardized to have a consistent distribution around zero, thus enhancing the stability and effectiveness of the machine learning algorithms. This preprocessing step is crucial for achieving accurate and reliable predictions from the models, as it ensures that all input features are treated uniformly during the training and evaluation phases.

#### *D. Model Training and Evaluation*

Once the data has been preprocessed and scaled, the next step is to train and evaluate various ML models to determine which offers the best crop recommendations based on environmental conditions. In this research, nine models are used: Gradient Boosting Machines (GBM), CatBoost, Linear Discriminant Analysis (LDA), Quadratic Discriminant Analysis (QDA), Nearest Centroid (NC), Decision Tree, Support Vector Machine (SVM), Naive Bayes and Random Forest. Each model contributes uniquely to the recommendation process by leveraging different approaches. GBM is an ensemble technique that builds decision trees sequentially, where each tree corrects the errors of the previous ones, leading to high predictive accuracy and robustness. CatBoost is another powerful gradient-boosting algorithm that efficiently handles categorical features, providing strong performance by reducing overfitting and improving accuracy. Both GBM and CatBoost excel in modeling complex, nonlinear relationships between environmental features like soil type, rainfall, and temperature. LDA is used to find linear combinations of features that best separate different crop classes, reducing dimensionality and projecting data into a lower-dimensional space. QDA extends LDA by assuming that each class follows a different covariance structure, allowing for more flexible decision boundaries and better classification performance when crop classes exhibit nonlinear separability. Nearest Centroid (NC) offers a simple yet effective approach by classifying crops based on proximity to the average environmental conditions for each crop class, making it computationally efficient and useful for large-scale or real-time applications. The Decision Tree model creates a series of splits based on environmental conditions, offering easy-to-interpret decisions and performing well with low-variance data.

The Support Vector Machine (SVM) finds an optimal hyperplane that separates different crop classes, excelling in high-dimensional spaces and ensuring robust performance with nonlinear relationships. Lastly, Random Forest, an ensemble of decision trees, enhances prediction stability and accuracy by averaging the results from multiple trees, reducing overfitting. Together, these models offer diverse methodologies that account for the variability in environmental factors affecting crop growth, leading to accurate, reliable, and efficient crop recommendations.

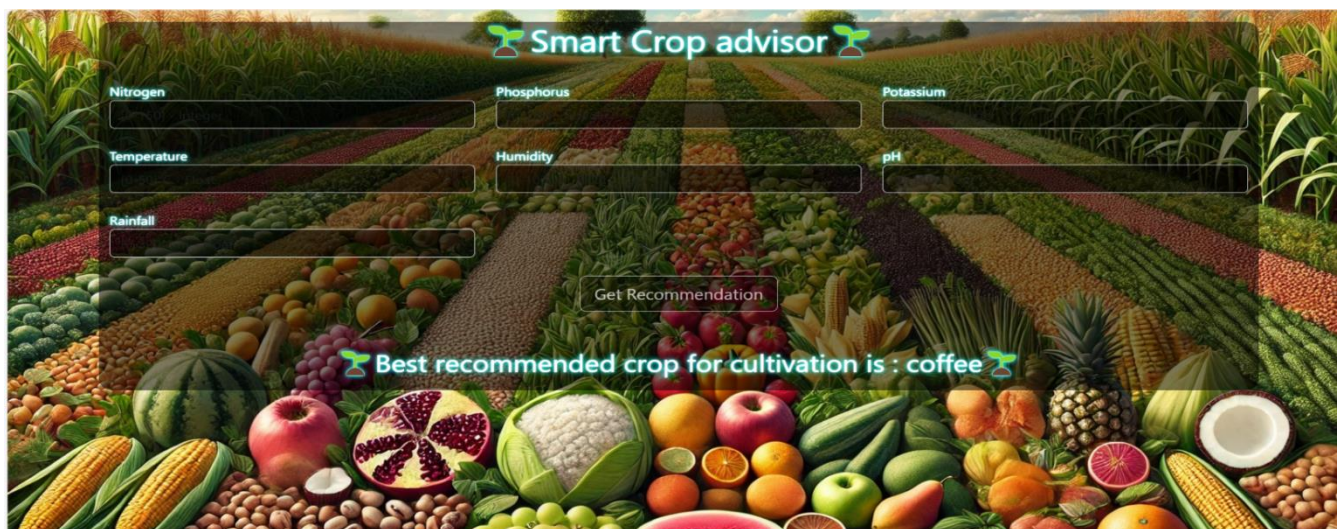
#### *E. Model Selection*

After training and evaluating all the machine learning models, the selection of the most suitable model is based on performance metrics such as accuracy and confusion matrix. Accuracy measures the proportion of correct predictions made by the model, while the confusion matrix provides detailed information on the types of errors—true positives, true negatives, false positives, and false negatives.

Among the models tested, the one with the highest accuracy and the most favorable confusion matrix results is selected. This chosen model is considered the best fit for making accurate crop predictions based on the given environmental conditions. The selection process ensures that the final model is reliable and performs well in providing crop recommendations, which is crucial for the effectiveness of the "Smart Crop Advisor."

#### ***F. Recommendation System***

The Recommendation System utilizes the selected ML model to provide crop suggestions based on user inputs from a web interface. The system takes various environmental parameters—Nitrogen (N), Phosphorus (P), Potassium (K), temperature, humidity, pH, and rainfall—from the user. It normalizes these inputs using the same scaling method applied during preprocessing. The input data from the web interface is normalized and then fed into the trained machine-learning model by using Flask to generate a prediction. This prediction, represented by a numerical value, is mapped to the corresponding crop label using a predefined dictionary. The system's output is a specific crop recommendation tailored to the user's environmental conditions which is displayed on the web interface. This approach ensures that the "Smart Crop Advisor" delivers accurate and relevant crop suggestions, aiding users in making informed agricultural decisions.



7.2 Advisor1



## 7.2 Advisor 2

### 3.2 Model Evaluation

**Accuracy** Exactness is an ML metric that measures the extent of redress expectations made by a demonstrate over the add up to number of forecasts made. It is one of the most broadly utilized measurements to assess the execution of a classification show. The ratio of correctly predicted instances to the total instances. Suitable for balanced datasets.

**Precision** Exactness is the extent of genuine positive expectations out of all positive forecasts made by the demonstrate. It essentially measures the exactness of positive expectations. The ratio of true positive predictions to the total predicted positives. Useful in cases where false positives are costly.

**Recall Review** (sensitivity/true positive rate) is the extent of genuine positive forecasts from all real positive tests in the dataset. It measures the model's capacity to distinguish all positive occurrences and is basic when the taken a toll of untrue negatives is tall.

**F1 score** The F1 score is a degree of a model's exactness that takes into account both exactness and review, where the objective is to classify occurrences accurately as positive or negative. The harmonic mean of precision and recall, providing a balance between the two metrics. Useful for imbalanced datasets.

### Confusion Matrix

- **Definition:** A matrix that summarizes the performance of a classification model by showing true positives, false positives, true negatives, and false negatives.
- This matrix helps visualize the model's performance and identify specific areas for

# **CHAPTER-4**

## **IMPLEMENTATION**

## IMPLEMENTATION

The research centers on implementing machine learning models to detect fraudulent transactions, utilizing Python (v.3.7) on Google Colab as the integrated development environment. Python was chosen for its simplicity, extensive library support, and strong online community, which facilitate data handling and preprocessing. The dataset, freely available in CSV format, includes 11 features, one of which indicates whether a transaction is fraudulent. After loading the data into a pandas DataFrame, it was cleaned, scaled, and visualized to uncover patterns and relationships between features and the target variable. One-hot encoding was applied to convert categorical variables, making them suitable for machine learning algorithms. The dataset was split into training, validation, and test sets, ensuring comprehensive model evaluation. Due to a significant class imbalance, undersampling was performed on the majority class to balance the dataset and prevent the models from overfitting.

Several classifiers were tested, including Random Decision Forest, Decision Tree Classifier, and Gaussian Naïve Bayes, utilizing the Python sklearn library. The features "namedest" and "nameorig" were excluded from the analysis following the guidelines of Kolodiziev et al. (2020). Performance evaluation metrics such as specificity, accuracy, precision, recall, F1-score, and AUC-ROC score were used to assess the models. The results were further examined using a confusion matrix to identify false positives and false negatives, crucial indicators for evaluating the reliability and accuracy of the models' predictions in detecting fraudulent transactions.

### **Two fold Classification Metrics:**

True Positive(TP):demonstrate accurately predicts the positive class

True Negative (TN): show accurately predicts the negative classFalse

Positive (FP): demonstrate predicts positive, but it's negative. False

Negative (FN): show predicts negative, but it's positive

## Accuracy:

$$\text{Accuracy} = \frac{TP+TN}{TP+TN+FP+FN} \dots\dots\dots (1)$$

## Precision:

$$\text{Precision} = \frac{TP}{TP+FP} \dots\dots\dots (2)$$

## Recall:

$$\text{Recall} = \frac{TP}{TP+FN} \dots\dots\dots (3)$$

## F1Score:

$$\text{F1Score} = 2 \times \frac{\text{Precision} \times \text{recall}}{\text{Precision} + \text{recall}} \dots\dots\dots (4)$$



## **CHAPTER 5**

# **EXPERIMENTATION AND RESULT ANALYSIS**

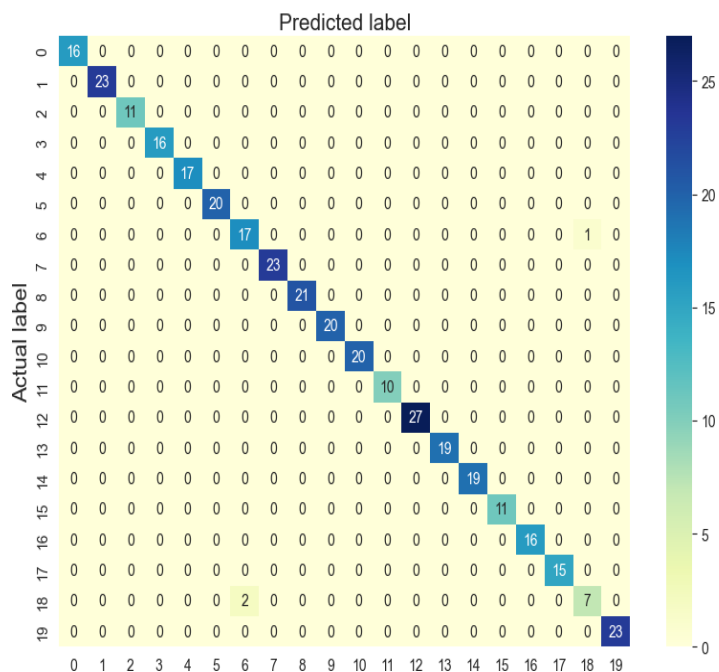
I. TABLE  
PERFORMANCE METRICS OF VARIOUS MODELS ON CROP  
RECOMMENDATION DATASET

Model	Accuracy	Precision	Recall	F1 Score
Random Forest	99.7%	0.997	0.997	0.997
Naive Bayes	99.2%	0.992	0.992	0.992
Cat boost	99.2%	0.991	0.992	0.991
GBM	98.9%	0.990	0.989	0.989
QDA	98.9%	0.989	0.989	0.989
SVM	97.7%	0.982	0.977	0.974
Decision Tree	97.2%	0.974	0.972	0.970
LDA	97.2%	0.972	0.972	0.972
NC	89.8%	0.911	0.898	0.898

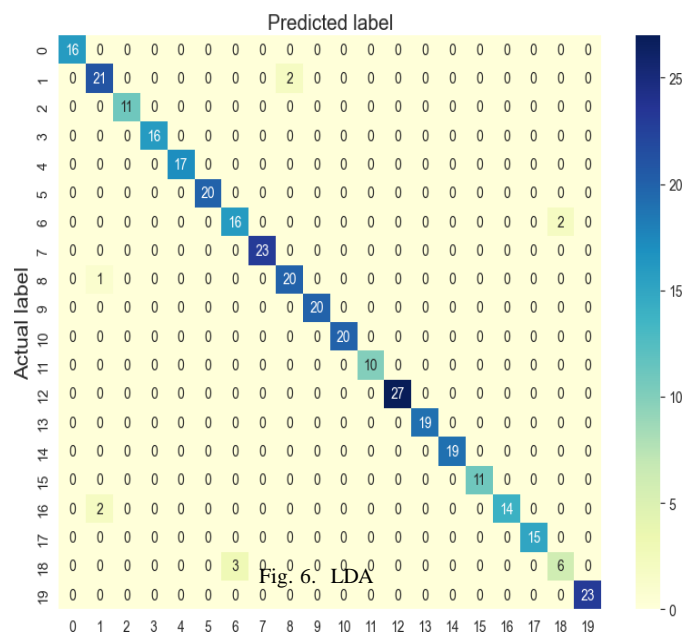
Table 1 presents the performance metrics of various machine learning models trained on the Crop Recommendation Dataset available on Kaggle. These models were evaluated to recommend crops efficiently based on soil and weather conditions, with metrics including accuracy, precision, recall, and F1 score. Among the models, Random Forest achieved the highest accuracy of 99.7%, with nearly perfect precision, recall, and F1 score, indicating its robustness in predicting the most suitable crops. Naive Bayes and CatBoost also performed exceptionally well, both achieving high validation accuracies of 99.2%. On the other hand, the Nearest Centroid (NC) model had the lowest accuracy at 89.8%, though it still demonstrated a reasonable performance. Models like GBM and QDA also showed strong results with accuracies of 98.9%. These results highlight the varying capabilities of different models in predicting crop recommendations based on the dataset, providing valuable insights for future research and applications in agriculture.

Confusion Matrices of various trained models are shown in Fig4-Fig12. They show the classification capacity and efficiency of each model in learning the dataset and predicting

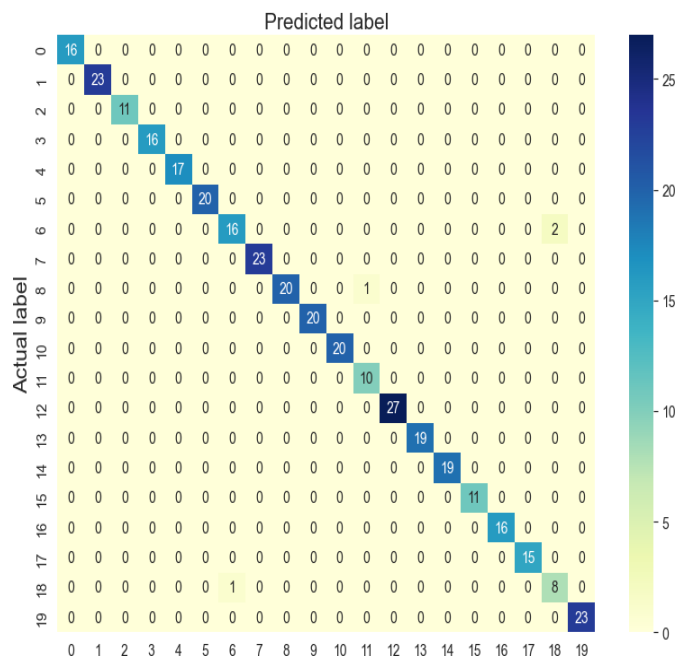
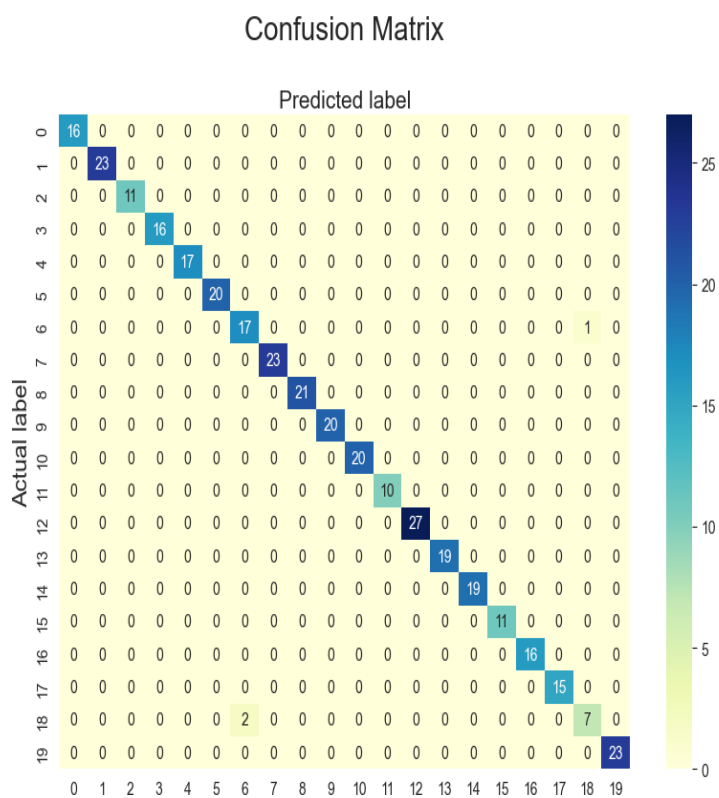
Confusion Matrix



Confusion Matrix



Confusion Matrix



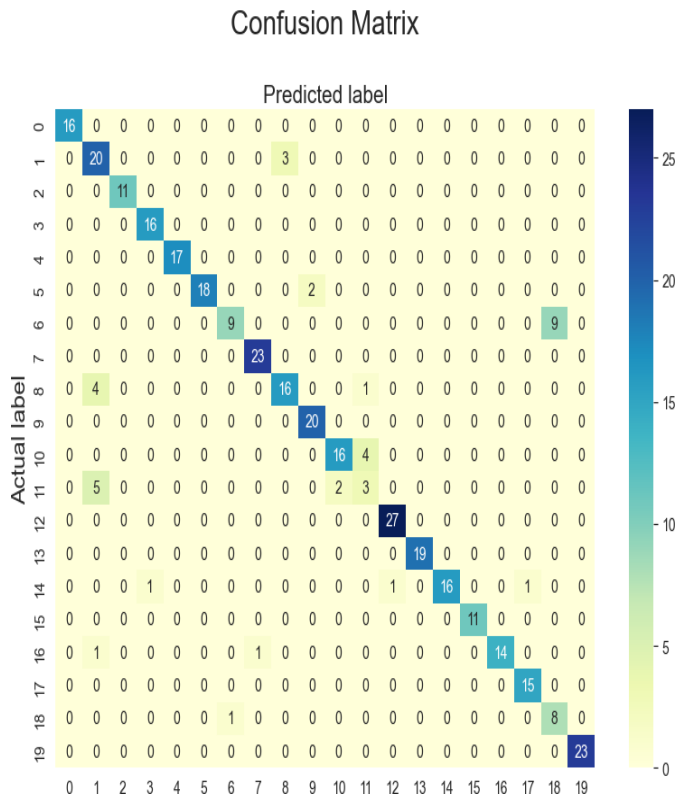


Fig. 8. Nearest Centroid

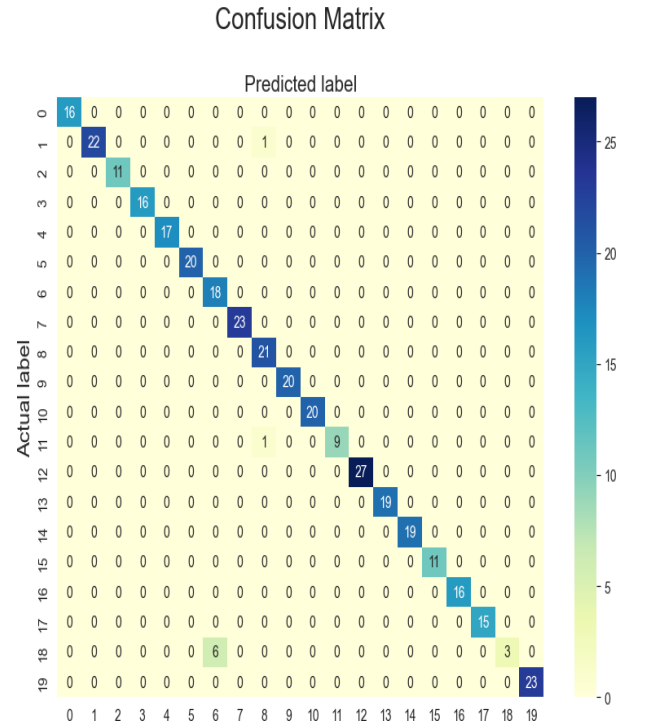


Fig. 10. Support Vector Machine

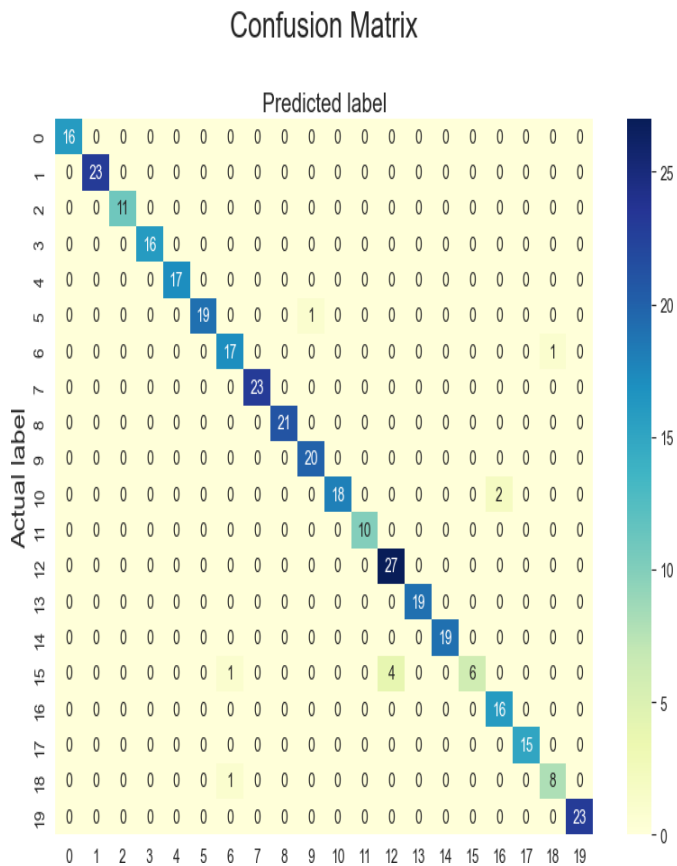


Fig. 9. Decision Tree

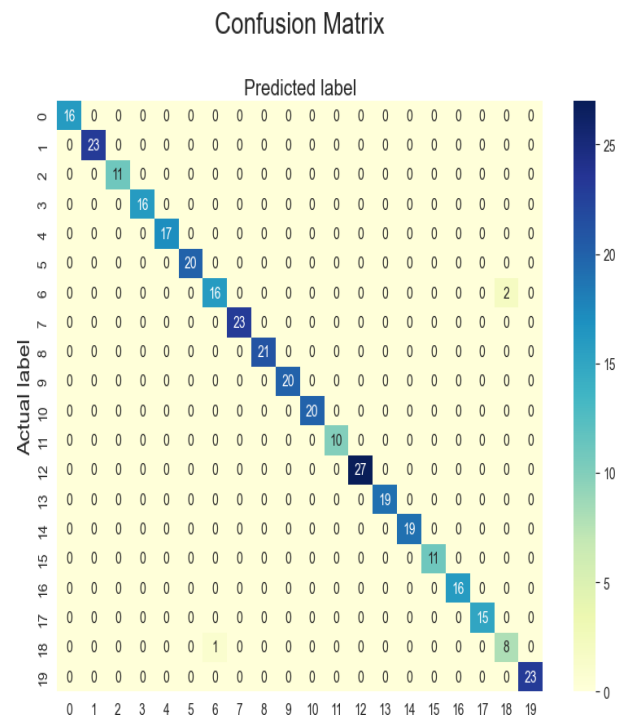
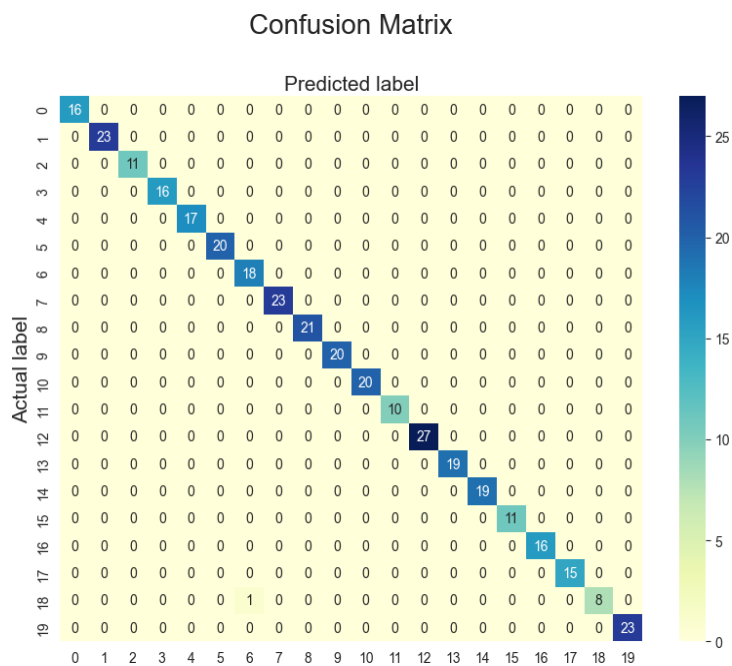


Fig. 11. Naive Bayes



**Fig. 12. Random forest**

# **CHAPTER-6**

## **CONCLUSION**

## **CONCLUSION:**

In this research, Smart Crop Advisor is a novel innovation that can potentially change agriculture through the application of data-driven insights and advanced algorithms using machine learning. This is optimized both in the use of water, fertilizers, and pesticides by informing farmers' decisions that promote crop yield with minimal environmental impact. On the implementation base, there are many cost considerations starting from hardware investment during initial stages up to operational costs over time.

Besides, sustainability is paramount, in that the success of the project directly depends on minimizing energy use and lessening deterioration of the environment to be sustained over a long period of time. Summary In brief, the crop advisor is an innovation technology that has much in store for the modern farmer, particularly in terms of improving productivity and sustainability. Appropriate costing and resource efficiency and social impacts are a step that should be taken seriously to ensure the right implementation of the Smart Crop Advisor. If done right in terms of ethics and responsibility, this technology will play an important part in what is coming for future farms-that is, sustainable, efficient, and resilient agricultural systems

# **CHAPTER 7**

## **REFERENCES**



## REFERENCES

- [1] Pawar, Shubham, et al. "Smart farming using machine learning." *Smart Comput* (2021): 73-81.
- [2] Rao, Madhuri Shripathi, et al. "Crop prediction using machine learning." *Journal of Physics: Conference Series*. Vol. 2161. No. 1. IOP Publishing, 2022.
- [3] Prity, F.S., Hasan, M.M., Saif, S.H. et al. *Enhancing Agricultural Productivity: A Machine Learning Approach to Crop Recommendations*. Hum-Cent Intell Syst (2024).
- [4] Sharma, Priyanka, Pankaj Dadheech, and AV Senthil Kumar Senthil. "AI-Enabled Crop Recommendation System Based on Soil and Weather Patterns." *Artificial Intelligence Tools and Technologies for Smart Farming and Agriculture Practices*. IGI Global, 2023. 184-199.
- [5] Dahiphale, Devendra, et al. "Smart farming: Crop recommendation using machine learning with challenges and future ideas." *Authorea Preprints* (2023).
- [6] Garg, Disha, and Mansaf Alam. "An effective crop recommendation method using machine learning techniques." *International Journal of Advanced Technology and Engineering Exploration* 10.102 (2023): 498.
- [7] Ghosh, Asit, et al. "A Comprehensive Crop Recommendation System Integrating Machine Learning and Deep Learning Models." *2024 1st International Conference on Cognitive, Green and Ubiquitous Computing (IC-CGU)*. IEEE, 2024.
- [8] ReenaSri, S., U. Dhanushree, and K. Sivadhanu. "Crop Recommendation Systems using Machine Learning Algorithms." *2023 International Conference on Recent Advances in Science and Engineering Technology (ICRASET)*. IEEE, 2023.
- [9] Parameswari, Ponnusamy, N. Rajathi, and K. J. Harshanaa. "Machine learning approaches for crop recommendation." *2021 international conference on advancements in electrical, electronics, communication, computing and automation (ICAECA)*. IEEE, 2021.
- [10] Mewar, Amritya, et al. "Design of Web Based Recommendation System for Farmers using Machine Learning." *2024 International Conference on Innovations and Challenges in Emerging Technologies (ICICET)*. IEEE, 2024.
- [11] Iniyana, S., et al. "Crop and Fertilizer Recommendation System Applying Machine Learning Classifiers." *2023 International Conference on Emerging Research in Computational Science (ICERCS)*. IEEE, 2023.
- [12] Shedthi, Shabari, et al. "Machine Learning Techniques in Crop Recommendation based on Soil and Crop Yield Prediction System–Review." *2022 International Conference on Artificial Intelligence and Data Engineering (AIDE)*. IEEE, 2022.