

Lappeenrannan teknillinen yliopisto
School of Technology

Software Development Skills

Maria Beata Malysa 003005037

LEARNING DIARY

Software Development Skills: Mobile

LEARNING DIARY

12.05.2025

Video:

Android Studio For Beginners Part 1

Content:

Introduction to Android Studio.

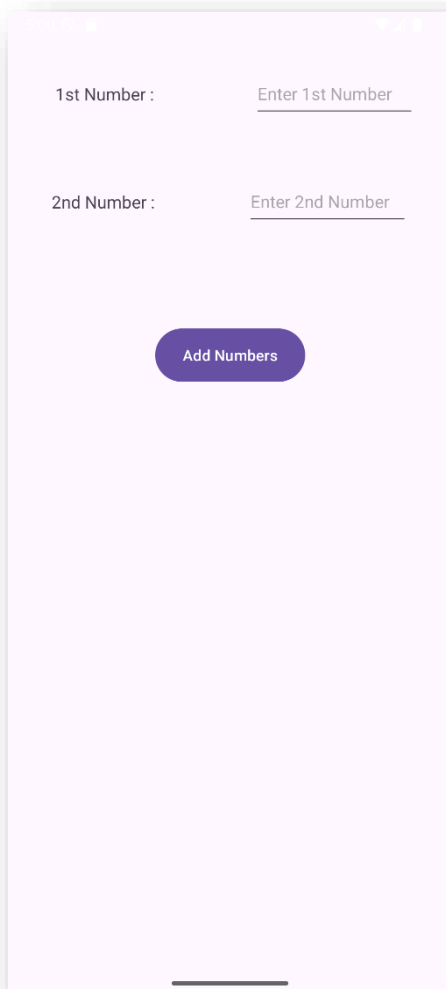
Android Studio as Integrated Development Environment.

Setting up project.

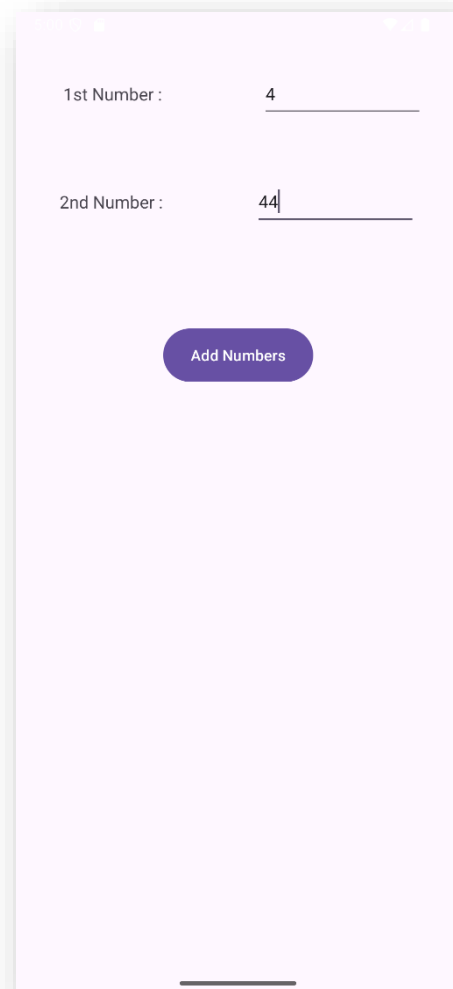
How to use Android Studio.

Debugging and running app.

First app – adding numbers



A screenshot of an Android application interface. It has a light purple background. At the top, there are three status bar icons. Below them, the text "1st Number :" is followed by a text input field containing the placeholder "Enter 1st Number". Further down, the text "2nd Number :" is followed by another text input field containing the placeholder "Enter 2nd Number". At the bottom center, there is a dark purple rounded rectangular button with the text "Add Numbers" in white.



A screenshot of the same Android application interface as the previous one, but with values entered. The "1st Number" input field now contains the number "4", and the "2nd Number" input field now contains the number "44". The "Add Numbers" button remains at the bottom center.

Results:

10:12 93%

1st Number : 4

2nd Number : 44

Add Numbers

Result will be : 48.0

<https://youtube.com/shorts/sZBNsOSATew>

14.05.2025

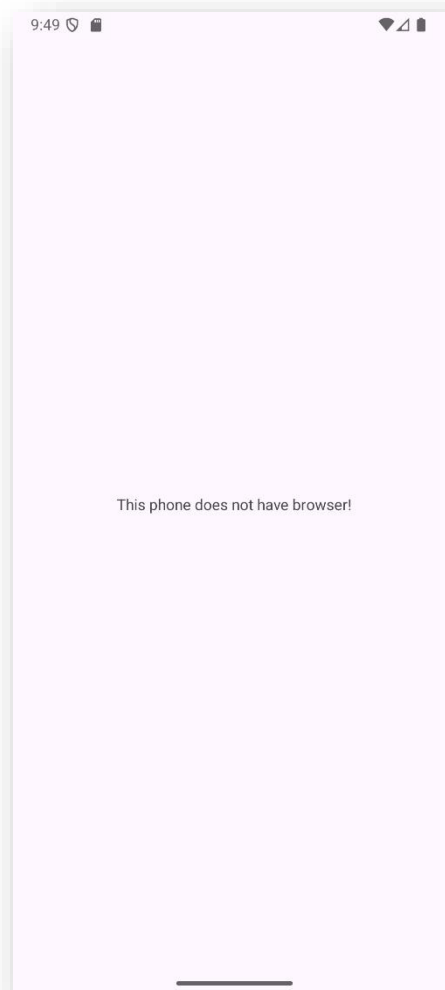
Video:

Android Studio For Beginners Part 2

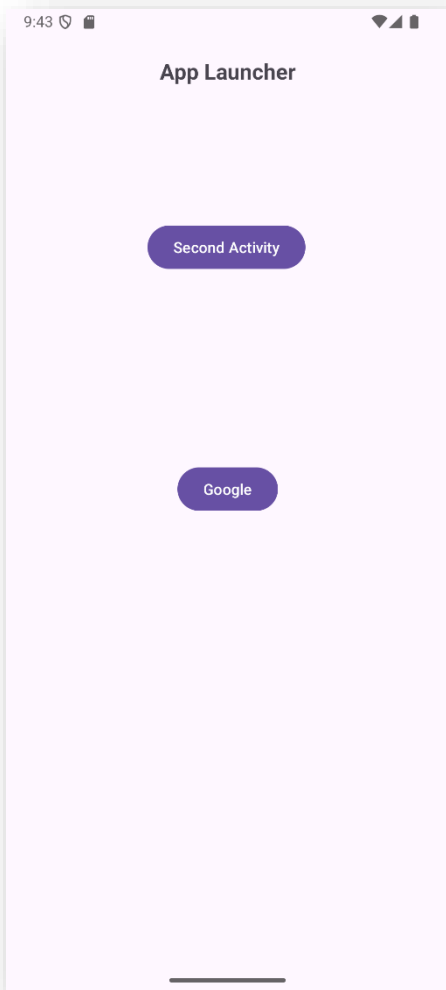
Content:

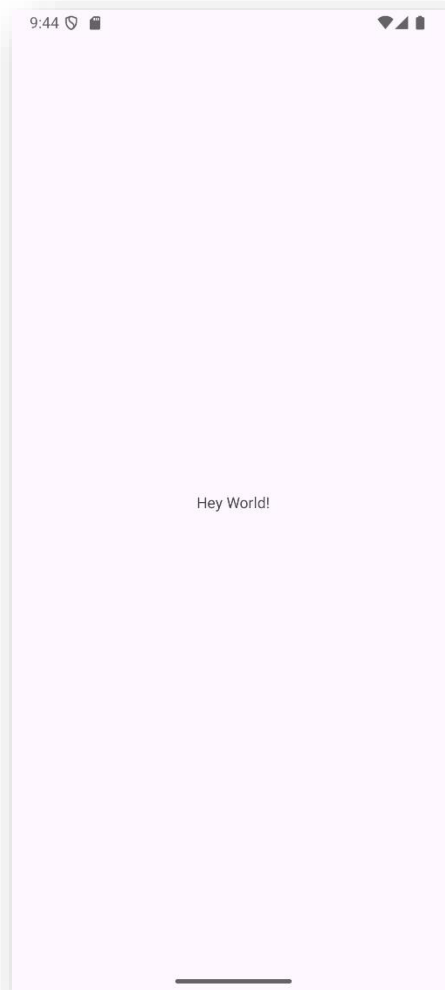

Making Quick App Launcher.

I had problem with google button. I didn't have appropriate packages so I also added feature that shows "This phone does not have browser!". This way I could see what I needed to add for app to work.



Results: <https://youtube.com/shorts/oNH2mRLTq8k>





15.05.2025

Video:

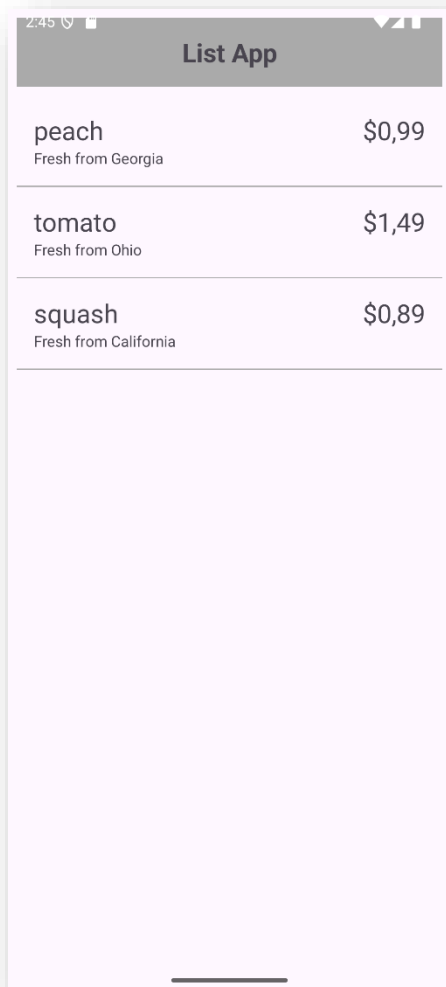
Android Studio For Beginners Part 3


Content:

Making list app with ListView

Custom layouts.

Displaying images with ImageView.





<https://youtube.com/shorts/UeZhHKLUG2Y?feature=share>

6.05.2025 - 14.05.2025

Developing my app.

I came up with notes app.

App Structure:

For all activities I am using Java.

1. MainActivity (Main page)
2. DetailActivity (Opening notes – open button)
3. AddNoteActivity (Making new notes)
4. MyAdapter (List Item)

Layouts:

activity_main: main page

list_item: list item

activity_detail: opening notes in full page

activity_add_note: for adding notes

My project: <https://youtube.com/shorts/8qak7XRJdqE>

