



D Mart Sales 2024

Avg sales qty per order

25

Select State

All

Select Month

All

Total Revenue 2024

11.23M

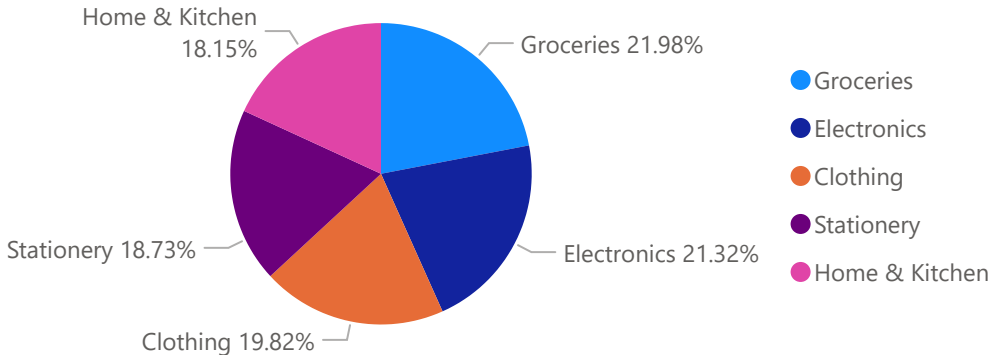
Avarage Day sell

5.62K

Avarage Discount

14.8

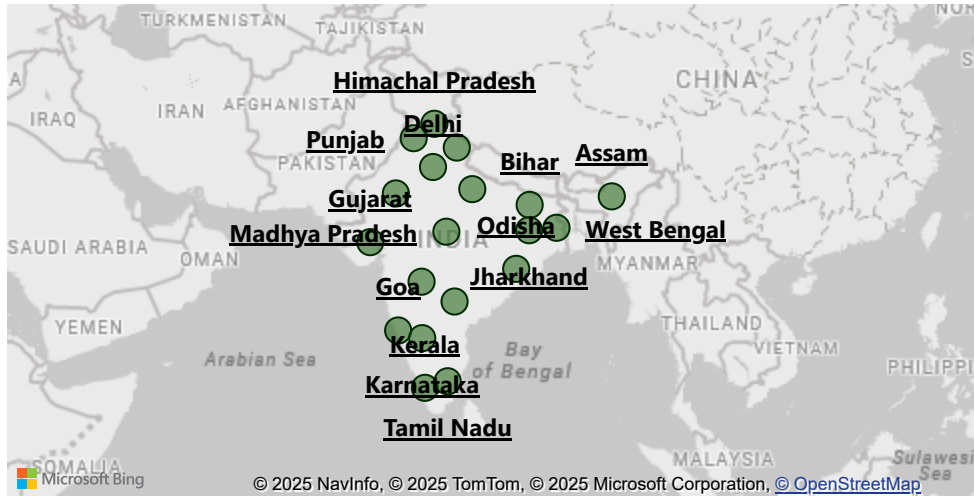
sales by product category



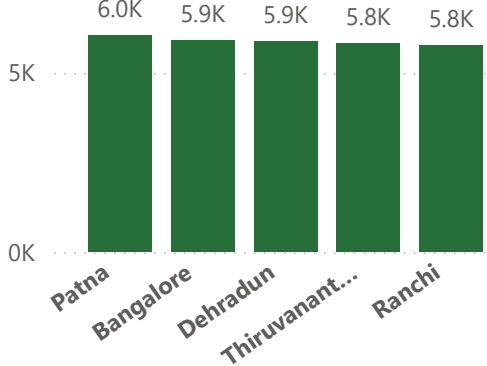
Contribution_in_revenue_State_wise

Product_Category	Assam	Bihar	Delhi	Goa	Gujarat	Himachal Pradesh	Jharkha
Groceries	25.01	15.54	19.02	23.34	32.48	16.42	19.02
Electronics	26.19	17.55	17.33	18.56	24.00	26.52	24.00
Clothing	25.64	16.56	16.09	24.89	14.61	15.92	25.64
Stationery	9.14	23.33	19.44	16.27	16.36	26.57	8.14
Home & Kitchen	14.02	27.02	28.12	16.94	12.55	14.56	27.02

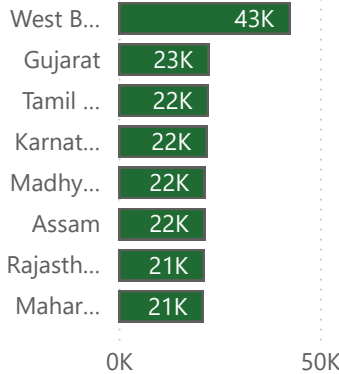
Dmart store States



Avarage District Sell



Sales By State



Top 5 store on Revenue

